As confidentially submitted to the Securities and Exchange Commission on August 16, 2017. This draft registration statement has not been filed publicly with the Securities and Exchange Commission and all information herein remains strictly confidential.

Registration No. 333-

UNITED STATES SECURITIES AND EXCHANGE COMMISSION

Washington, D.C. 20549

FORM S-1 REGISTRATION STATEMENT THE SECURITIES ACT OF 1933

Bandwidth.com, Inc.

(Exact name of registrant as specified in its charter)

Delaware

(State or other jurisdiction of incorporation or organization)

7372

(Primary Standard Industrial Classification Code Number)

900 Main Campus Drive Raleigh, NC 27606 (800) 808-5150

(Address, including zip code, and telephone number, including area code, of registrant's principal executive offices)

David A. Morken Chairman and Chief Executive Officer Bandwidth.com, Inc. 900 Main Campus Drive Raleigh, NC 27606 (800) 808-5150

(Name, address, including zip code, and telephone number, including area code, of agent for service)

Copies to:

Michael Benjamin, Esq. John Chory, Esq. Shagufa Hossain, Esq. Latham & Watkins LLP 885 Third Avenue New York, NY 10022 (212) 906-1200

Chris Matton, Esq. General Counsel Bandwidth.com, Inc. 900 Main Campus Drive Raleigh, NC 27606 (800) 808-5150

Sophia Hudson, Esq. Richard D. Truesdell Jr., Esq. Davis Polk & Wardwell LLP 450 Lexington Avenue New York, NY 10017 (212) 450-4000

56-2242657

(I.R.S. Employer Identification Number)

Approximate date of commencement of proposed sale to public: As soon as practicable after this Registration Statement is declared effecti

If any of the securities being registered on this Form are to be offered on a delayed or continuous basis pursuant to Rule 415 under the Securities Act of 1933, check the following box. \square

If this Form is filed to register additional securities for an offering pursuant to Rule 462(b) under the Securities Act, check the following box and list the Securities Act registration statement number of the earlier effective registration statement for the same offering.

If this Form is a post-effective amendment filed pursuant to Rule 462(c) under the Securities Act, check the following box and list the Securities Act registration

statement number of the earlier effective registration statement for the same offering. \Box If this Form is a post-effective amendment filed pursuant to Rule 462(d) under the Securities Act, check the following box and list the Securities Act registration

statement number of the earlier effective registration statement for the same offering. \Box

Indicate by check mark whether the registrant is a large accelerated filer, an accelerated filer, a non-accelerated filer, or a smaller reporting company. See the definitions of "large accelerated filer," "accelerated filer" and "smaller reporting company" in Rule 12b-2 of the Exchange Act.

Large accelerated filer

Accelerated filer

Non-accelerated filer ☑ (Do not check if a smaller reporting company) Smaller reporting company Emerging growth company If an emerging growth company, indicate by check mark if the registrant has elected not to use the extended transition period for complying with any new or revised financial accounting standards provided to Section 7(a)(2)(B) of the Securities Act. \square

CALCULATION OF REGISTRATION FEE

	Proposed	
	Maximum	
Title of Each Class of	Aggregate	Amount of
Securities to be Registered	Offering Price(1)(2)	Registration Fee(2)
Class A common stock, \$0.001 par value per share	\$	\$

- Estimated solely for the purpose of computing the amount of the registration fee pursuant to Rule 457(o) under the Securities Act of 1933, as amended.
- Includes the additional shares that the underwriters have the option to purchase from the Registrant, if any.

The Registrant hereby amends this Registration Statement on such date or dates as may be necessary to delay its effective date until the Registrant shall file a further amendment which specifically states that this Registration Statement shall thereafter become effective in accordance with Section 8(a) of the Securities Act of 1933 or until the Registration Statement shall become effective on such date as the Securities and Exchange Commission, acting pursuant to said Section 8(a), may determine.


The information in this prospectus is not complete and may be changed. We may not sell these securities until the registration statement filed with the Securities and Exchange Commission is effective. This prospectus is not an offer to sell these securities and we are not soliciting offers to buy these securities in any state where the offer or sale is not permitted.


PROSPECTUS (Subject to Completion)
Issued , 2017

Class A Shares



CLASS A COM	MON STOCK		
	1 00		ly exists for our shares of
with respect to voting on votes per share of ing power of our ou	ng and conversion rig and is convertible into utstanding capital sto	thts. Each share of Class A common o one share of Class A common stoc ck immediately following the compl	n stock will be entitled to one k. Outstanding shares of etion of this offering, with
nder the symbol "	."		
les for -l	isted companies.		
		= :	
	Price to Public \$	Underwriting Discounts and Commissions \$ \$	Proceeds to Company(1) \$ \$
ing compensation pay	able to the underwriters		
itional shar	es of Class A common	a stock to cover over-allotments at th	e initial public offering price
latory body has app	proved or disapproved	l of these securities or determined if	this prospectus is truthful or
ck to purchasers on	, 2017.		
KEY	YBANC CAPITA	L MARKETS	BAIRD
CCORD GEN	UITY		JMP SECURITIES
	mon stock. This is a price will be between the symbol with respect to voting power of our or opective affiliates, had been seen the symbol will see for see for seen the symbol will see for seen the symbol will see for s	mon stock, Class A common stock and Swith respect to voting and conversion rigen votes per share and is convertible into ing power of our outstanding capital stopective affiliates, holding approximately inder the symbol "." Iles for -listed companies. PRICE \$ A SHARE Price to Public \$ \$ \$ \$ \$ \$ \$ \$ \$ \$ \$ \$ \$ \$ \$ \$ \$ \$ \$	amon stock. This is our initial public offering and no public market current, price will be between \$ and \$ per share. mon stock, Class A common stock and Class B common stock. The rights of with respect to voting and conversion rights. Each share of Class A common in votes per share and is convertible into one share of Class A common stock affiliates, holding approximately % of the voting power of our outstanding capital stock immediately following the complementive affiliates, holding approximately % of the voting power of our capital stock involves risks. See "Risk Factors" beginning on page of Class A common stock involves risks. See "Risk Factors" beginning on page of Class A common stock involves risks. See "Risk Factors" beginning on page of Price to Price to Discounts and Commissions \$ \$ \$ \$ \$ \$ \$ \$ \$ \$ \$ \$ \$ \$ \$ \$ \$ \$ \$









"Choosing Bandwidth's APIs built atop their own network meant we could cut out an unnecessary layer of complexity and grow adoption at an even faster rate. With our original provider, we knew scalability was going to be an issue. Bandwidth was able to support our high volume of users, without impacting deliverability or our bottom line."

Jeff Zwelling

Chief Operating Officer ZipRecruiter

cisco: WebE>



"Bandwidth shares our dedication to providing WebEx clients with the most reliable service in the conferencing industry. Their customer-centric approach to service gives us the confidence we can deliver world class services to our global customer base."

Gagan Pabla

Director of Service Operations Cisco-WebEx

սի Dialpad[®]



"We've worked with Bandwidth for over a decade. The Bandwidth software platform and network give us the flexibility, quality, and economics essential for our success. Call quality is the backbone of Dialpad. Without it, the freedom to connect everyone, be everywhere, and create anything doesn't stand a chance. With the help of Bandwidth, we deliver the most reliable, highest quality voice system out there."

Craig Walker

Founder & Chief Executive Officer Dialpad





"One of our highest priorities at Rover is to deliver superior customer service; Bandwidth's telecom tools allow us provide a convenient mobile experience. SMS enables sitters and pet owners to easily communicate through channels they're used to. Bandwidth allowed us to scale and meet our growing need with minimal transition costs."

Philip Kimmey

Co-Founder & Director of Software Development Rover.com





"Bandwidth and team are true partners. They began with us at the concept stage and delivered for us all the way through launch and beyond. These are innovative guys who are more flexible, transparent, and more agile than any network provider I've ever worked with."

Greg Woock

Founder & Chief Executive Officer Pinger/Sideline

THE POWER TO COMMUNICATE

TABLE OF CONTENTS

	Page		Page
<u>Prospectus Summary</u>	1	<u>Management</u>	92
Risk Factors	16	Executive Compensation	97
Special Note Regarding Forward-Looking Statements	44	Certain Relationships and Related Party Transactions	107
<u>Use of Proceeds</u>	46	Principal Stockholders	111
<u>Dividend Policy</u>	47	Description of Capital Stock	114
<u>Capitalization</u>	48	Shares Eligible for Future Sale	119
<u>Dilution</u>	49	Material U.S. Federal Income Tax Consequences to Non-U.S.	
Selected Consolidated Financial and Other Data	51	Holders of Our Class A Common Stock	121
Management's Discussion and Analysis of Financial Condition		<u>Underwriters</u>	125
and Results of Operations	53	<u>Legal Matters</u>	134
<u>Letter from the Cofounder</u>	76	<u>Experts</u>	134
<u>Business</u>	78	Where You Can Find More Information	134
		Index to Consolidated Financial Statements	F-1

Through and including (the 25th day after the date of this prospectus), all dealers effecting transactions in these securities, whether or not participating in this offering, may be required to deliver a prospectus. This is in addition to a dealer's obligation to deliver a prospectus when acting as an underwriter and with respect to an unsold allotment or subscription.

We have not authorized anyone to provide any information or to make any representations other than those contained in this prospectus or in any free writing prospectuses we have prepared or have been prepared on our behalf or to which we have referred you. We and the underwriters take no responsibility for, and can provide no assurance as to the reliability of, any other information that others may give you. We are offering to sell, and seeking offers to buy, shares of Class A common stock only in jurisdictions where offers and sales are permitted. The information contained in this prospectus is accurate only as of the date of this prospectus, regardless of the time of delivery of this prospectus or of any sale of the Class A common stock.

For investors outside the United States: Neither we nor any of the underwriters have done anything that would permit this offering or possession or distribution of this prospectus in any jurisdiction where action for that purpose is required, other than in the United States. Persons outside of the United States who come into possession of this prospectus must inform themselves about, and observe any restrictions relating to, the offering of the shares of Class A common stock and the distribution of this prospectus outside of the United States.

MARKET AND INDUSTRY DATA

The market data and other statistical information used throughout this prospectus are based on independent industry publications, reports by market research firms or other published independent sources. Some market data and statistical information are also based on our good faith estimates, which are derived from management's knowledge of our industry and such independent sources referred to above. Certain market, ranking and industry data included in this prospectus, including the size of certain markets and our size or position and the positions of our competitors within these markets, including our services relative to our competitors, are based on estimates of our management. These estimates have been derived from our management's knowledge and experience in the markets in which we operate, as well as information obtained from surveys, reports by market research firms, our customers, distributors, suppliers, trade and business organizations and other contacts in the markets in which we operate. References herein to our being a leader in a market or service offering refer to our belief that we have a leading market share position in each specified market, unless the context otherwise requires. In addition, the discussion herein regarding our various markets is based on how we define the markets for our services, which services may be either part of larger overall markets or markets that include other types of services.

While we believe the industry, market and competitive position data included in this prospectus is reliable and is based on reasonable assumptions, such data involves risks and uncertainties and are subject to change based on various factors, including those discussed in "Risk Factors." These and other factors could cause results to differ materially from those expressed in the estimates made by the independent parties and by us. Information based on estimates, forecasts, projections, market research, or similar methodologies is inherently subject to uncertainties, and actual events or circumstances may differ materially from events and circumstances that are assumed in this information. In some cases, we do not expressly refer to the sources from which data is derived.

Certain monetary amounts, percentages and other figures included in this prospectus have been subject to rounding adjustments. Accordingly, figures shown as totals in certain tables or charts may not be the arithmetic aggregation of the figures that precede them, and figures expressed as percentages in the text may not total 100% or, as applicable, when aggregated may not be the arithmetic aggregation of the percentages that precede them.

Certain information in this prospectus is contained in independent industry publications. The source of these independent industry publications is provided below:

- comScore, Inc., *Looking Ahead to the Voice Era*, July 2017.
- Gartner, Inc., Forecast Snapshot: VPA-Enabled Wireless Speakers, Worldwide, 2016-2021, Werner Goertz and Ranjit Atwal, August 2017.
- International Data Corporation, Worldwide Telecommunications Spending, August 2017.
- International Data Corporation, Worldwide Voice and Text Messaging Communications Platform-as-a-Service Forecast, 2017-2021, March 2017.
- Ovum, Mobile Messaging Traffic and Revenue Forecast: 2016-21, November 2016.
- Ovum, OTT VoIP Forecast: 2016-21, January 2017.

The Gartner Report described herein, (the "Gartner Report") represents research opinions or viewpoints published, as part of a syndicated subscription service, by Gartner, Inc. ("Gartner"), and are not representations of fact. The Gartner Report speaks as of its original publication date (and not as of the date of this prospectus) and the opinions expressed in the Gartner Report are subject to change without notice.

TRADEMARKS

"Bandwidth" and our other registered or common law trade names, trademarks or service marks appearing in this prospectus are our property. We own or otherwise have rights to the trademarks, service marks, copyrights and trade names, including those mentioned in this prospectus, used in conjunction with the marketing and sale of our services. This prospectus includes trademarks, which are protected under applicable intellectual property laws and are our property and the property of our subsidiaries. This prospectus also contains trademarks, service marks, copyrights and trade names of other companies, which are the property of their respective owners. Unless the context otherwise indicates, we do not intend our use or display of other companies' trademarks, service marks, copyrights or trade names to imply a relationship with, or endorsement or sponsorship of us by, any other companies. Solely for convenience, our trademarks, service marks, trade names and copyrights referred to in this prospectus may appear without the ®,TM or © symbols, but such references are not intended to indicate, in any way, that we will not assert, to the fullest extent under applicable law, our rights or the right of the applicable licensor to these trademarks, service marks, trade names and copyrights.

PROSPECTUS SUMMARY

This summary highlights information contained elsewhere in this prospectus. This summary may not contain all of the information that may be important to you. You should read the entire prospectus carefully together with our consolidated financial statements and the related notes appearing elsewhere in this prospectus before you decide to invest in our Class A common stock. This prospectus contains forward-looking statements, which involve risks and uncertainties. Our actual results could differ materially from those anticipated in such forward-looking statements as a result of certain factors, including those discussed in the "Risk Factors" and other sections of this prospectus. Unless the context otherwise requires, the terms "Bandwidth," "the company," "we," "us" and "our" in this prospectus refer to Bandwidth.com, Inc. and its consolidated subsidiaries.

OVERVIEW

Overview

We are the leading cloud-based communications platform for enterprises. Our solutions include a broad range of software application programming interfaces ("APIs") for voice and text functionality and our owned and managed, purpose-built Internet protocol ("IP") voice network, one of the largest in the nation. Our sophisticated and easy-to-use software APIs allow enterprises to enhance their products and services by incorporating advanced voice and text capabilities. Companies use our platform to more frequently and seamlessly connect with their end users, add voice calling capabilities to residential Internet of Things ("IoT") devices, offer end users new mobile application experiences and improve employee productivity, among other use cases. By owning and operating a capital-efficient, purpose-built IP voice network, we are able to offer advanced monitoring, reporting and analytics, superior customer service, dedicated operating teams, personalized support, and flexible cost structures. Over the last ten years, we have pioneered the Communications platform-as-a-service ("CPaaS") space through our innovation-rich culture and focus on empowering enterprises with end-to-end communications solutions.

As technologies evolve and new mobile applications and connected devices proliferate, enterprises must adapt and innovate their communications solutions to create a "connected" experience anywhere, anytime, on any device. Enterprises looking to capitalize on trends such as voice as an interface and application-to-person ("A2P") messaging need solutions that are reliable, secure, scalable and cost-efficient. Most software-powered communications providers rely heavily on leased networks and cannot provide enterprise-grade service and support. We believe traditional large-scale network providers lack the capabilities to build robust software platforms for agile development of communications solutions. Enterprises focus on their core businesses and lack the technical know-how or strategic flexibility to build the customized solutions they require in-house. As a result, enterprises need a third-party, end-to-end, cloud-based software solution that eliminates the complexity and expense of building and maintaining their own communications platform.

Our solutions address enterprises' communications needs, and we believe they are shaping the future of how enterprises connect through embedded voice and text for applications and devices. At the core of our solutions are our communications software APIs, which allow companies to build products and services on top of our cloud-based, out-of-the-box software. Our software APIs include pre-defined functions that are easily customizable for specific use cases without the challenge and expense of building and deploying complex code. Moreover, our platform collects and analyzes terabytes of call and messaging data records in real-time and provide a seamless integration to CRM and Business Intelligence analytics tools to provide meaningful data driven actionable insights for critical business decisions. Customers can then launch and scale applications and solutions with reliability using our own nationwide IP voice network. Our voice software APIs allow enterprises to make and receive phone calls and create advanced voice experiences. Integration with our purpose-built IP voice network ensures enterprise-grade functionality and secure, high-quality connections. Our messaging software APIs provide enterprises with advanced tools to connect with end users via messaging. Our customers also use our solutions to enable 911 response capabilities, real-time provisioning and activation of phone numbers and toll-free number messaging.

We are the only CPaaS provider in the industry with our own nationwide IP voice network, which we have purpose-built for our platform. Our network is capital-efficient and custom-built to support the applications and experiences that make a difference in the way enterprises communicate. Since a communications platform is only as strong as the network that backs it, we believe our network provides a significant competitive advantage in the control, quality, pricing power and scalability of our offering. We are able to control the quality and provide the support our customers expect, as well as efficiently meet scalability and cost requirements.

Our customers include large enterprises, as well as small and medium-sized businesses, in a diverse set of industries, including technology, communications, hospitality and services, that need to launch and scale robust communications experiences. Our customers choose Bandwidth because we empower them to embed seamless communications within their products and services in a reliable, flexible, scalable and cost-efficient manner. Our customers include Google Voice, Microsoft Office 365 Skype for Business, Dialpad, GoDaddy, Kipsu, Rover and ZipRecruiter, among many others.

Our usage-based revenue model allows us to grow with our customers and increase our revenue base as our customers deepen their usage of our solutions. Our CPaaS customers increased use of our platform from no minutes or messages in 2008 to 27 billion minutes and 10 billion messages in the twelve months ended June 30, 2017. Our dollar-based net retention rate, which measures our customers' increased utilization of our platform, was 117%, 113% and 107% for the year ended December 31, 2015 and 2016 and the six months ended June 30, 2017, respectively.

We have continued growing our business in recent periods. For the years ended December 31, 2015 and 2016 and the six months ended June 30, 2017, our revenue was \$137.8 million, \$152.1 million and \$79.2 million, respectively, and our net (loss) income was \$(6.7) million, \$22.4 million and \$4.9 million, respectively.

INDUSTRY BACKGROUND

Communications are the Heartbeat of How Enterprises Operate, Drive Growth and Innovate

Communications have reached a tipping point as enterprises are embedding mission-critical communications functions in their products and services. With the unprecedented growth of mobile technologies and connected devices that comprise the IoT, enterprises compete to provide real-time value to their customers across a myriad of devices. Enterprises seeking to effectively operate, drive growth and innovate must navigate the convergence of software-powered communications and the proliferation of mobile applications and smart devices that create a "connected" experience.

Additionally, voice-first user interfaces built on artificial intelligence ("AI") technology are becoming a natural extension of existing voice-enabled devices such as mobile phones. According to comScore, as of Q2 2017, one in two smartphone users in the United States uses voice technology on their smartphones. Of those smartphone users, 49% use it weekly and 34% use it daily. Additionally, as of March 2017, smart speakers, such as Amazon Echo or Google Home, were in 8% of connected homes in the United States. According to Gartner, by 2018, more than 2 billion people will use conversational AI to interact with virtual personal assistants ("VPAs"), virtual customer assistants and other AI-enabled smartphones and connected devices on a regular basis. By 2020, more than 50% of cloud interactions in homes with VPA speakers will be conversational.

Enterprises Today Operate in Real-Time with Distributed Architectures

Successful enterprises today are focused on innovating their core product offerings and building a strategic advantage to reach and empower their customers. Enterprises are adopting a distributed approach in deploying cloud-based third-party software solutions. As a result, rapidly proliferating mobile technologies, big data and

cloud-based software services have transformed how these enterprises can run their businesses. Additionally, organizations can customize their offerings to customers by building on top of cloud-based, out-of-the-box software APIs. Third-party, cloud-based solutions eliminate the complexity and cost of building and maintaining their own communications solution.

Communications Solutions are Still a Challenge for Enterprises

Large enterprises and small and medium-sized businesses struggle to build, deploy and manage their own software-powered communications platforms. As communications have grown more sophisticated and complex, software-based APIs have become the backbone for core communications functions such as provisioning and porting phone numbers, A2P voice and messaging services, and 911 services at scale. Enterprises focus on their core businesses and lack the technical know-how or strategic flexibility to build, customize and scale these software APIs from the ground up.

Enterprises seeking to embed end-to-end communications solutions can turn to other software-powered communications providers or traditional large-scale network providers. Neither fully addresses the complex needs of the enterprise. Enterprises require the versatility of a cloud-based software platform coupled with the reliability of a network provider to address their end-to-end communications requirements.

OUR MARKET OPPORTUNITY

To establish and maintain their competitive advantage, enterprises need to be able to leverage cloud-based software that enables superior communications products and experiences. Software is redefining communications, and CPaaS solutions are becoming critical to business communications. CPaaS allows enterprises to leverage the latest software-based tools without significant investments in their own communications solution or the need to maintain relationships with large-scale network providers.

The CPaaS market is large and rapidly growing. According to International Data Corporation ("IDC"), the global CPaaS market will be \$8.2 billion in 2021. We focus on the CPaaS market in the United States, which comprises the majority of the market opportunity in the near term. Ovum estimates that there will be 348 billion minutes of over-the-top Voice-over Internet Protocol ("VoIP") calls in the United States in 2017 and 742 billion in 2021. Ovum also estimates that 181 billion A2P messages will be sent in the United States in 2017 and 179 billion in 2021. Assuming our current market pricing, we estimate our addressable market of minutes of over-the-top VoIP calls and messages to be \$3.3 billion for those services in 2017 and \$6.2 billion in 2021, a compound annual growth rate of 17%. Market growth will be driven by enterprise demand for cloud applications and the need to integrate communications services into any workflow, customer-facing application or business process.

Furthermore, we believe the rapid evolution of technologies, which is delivering new and innovative messaging and voice solutions, will bolster the need for our software-powered communications platform in a variety of new use cases:

- Rise of Voice as an Interface. We believe that the shift from a text-driven interface to an increasingly voice-driven interface will further expand our total addressable market. VPAs such as Amazon's Alexa, Google's Assistant, Microsoft's Cortana, Apple's Siri, and Facebook's M are examples of the first widely adopted user interface since the keyboard, mouse and touchscreen.
- Integration of Voice Within Applications. Over the last decade, voice calling has migrated away from single-purpose devices such as a desk phone or a smartphone to a fully integrated solution within enterprise applications such as Google Suites, Microsoft Office 365, Facebook Workplace and Slack. Enterprise users communicate and collaborate using these applications, which use software-powered communications platforms such as our Bandwidth Communications Platform to carry out the calling and messaging functionalities.

OUR PLATFORM

Our Bandwidth Communications Platform empowers enterprises to create and scale voice or text communications services across any application and device. Our software platform and IP voice network enable our enterprise customers to rapidly develop and deploy real-time and mission-critical, software-powered communications solutions. Our sophisticated and easy-to-use software APIs allow enterprises to enhance their products and services by incorporating advanced voice and text capabilities. By owning and operating a capital-efficient, purpose-built IP voice network, we are able to offer advanced monitoring, reporting and analytics, superior customer service, dedicated operating teams, personalized support and flexible cost structures.

Our cloud-based platform is a proprietary CPaaS offering consisting of voice and messaging solutions:

- Voice Software API. We provide flexible software APIs that are used to build voice calling within applications, innovative call flows between users or machines, call recording, text-to-speech for interactive voice response, call detail records, conference calling or bridging and more. We provide the ability to have customized high-quality call routing for business voice use cases and global reach. Our voice quality monitoring service provides tools and processes for network quality tests and proactive tuning.
- *Messaging API*. Our software APIs for messaging deliver a complete wireless experience, including: delivery receipts, SMS, MMS, long text support, emoji support and bi-directional unicode (international characters) and short codes interoperability.
- 911 Software API. We are the only software platform that provides complete communications solutions with integrated 911 services. We can instantly connect numbers or applications to emergency services with reliable and accurate emergency routing. Our Dynamic Geospatial Routing uses geocoding to enable real-time routing based on X,Y coordinates of the caller and defined Public Safety Access Point boundaries. Our Advanced "Next Generation 911" "i3"-ready NENA i2 "Enhanced" service network covers approximately 98% of the U.S.

OUR COMPETITIVE STRENGTHS

In our 18 years of business, we have prided ourselves on maintaining a start-up culture and our focus on continuous innovation. We have innovated on our CPaaS offerings to empower our enterprise customers with the most comprehensive software-powered communications platform that integrates seamlessly with one of the largest IP voice networks in the U.S. that we have built and operate. Our innovation-rich culture, customer-centric solutions and track record of successful execution provide us with the following competitive strengths:

- Highly Scalable Platform Built for the Enterprise. We built our Bandwidth Communications Platform from the ground up as an enterprise-grade cloud application. As a result, our deployment is fast, our software APIs are flexible and easy-to-use, and we enable enterprises to launch and scale on day one. Our software APIs allow the enterprise customers we serve to grow with flexibility and seamlessly embed communications in their applications or devices. Our scalable platform allows us to serve large-scale Internet companies and cloud service providers.
- Broadest, Most Complete Solutions in the Industry. We provide enterprises the broadest, most complete communications services solutions in the industry through our integrated software and IP voice network. Our large library of voice and text APIs enables our customers to incorporate into their products and services a broad range of capabilities not otherwise attainable.
- Purpose-Built IP Voice Network. Our Bandwidth Communications Platform's IP voice network, which we own and operate nationwide, supports our ability to scale at a reliable and consistent quality for the

enterprises we serve. The control and scale we have over our own IP voice network integrated with our Bandwidth Communications Platform provides us distinct competitive advantages that include consistent high quality, in-depth enterprise support, real-time network visibility and economies of scale. Our IP voice network supported approximately 27 billion minutes and 10 billion messages for the twelve months ended June 30, 2017 and approximately 52 million active phone numbers and 8 million 911-enabled phone numbers as of June 30, 2017.

- Deep Experience and Expertise in Voice and Messaging. The combination of our versatile software API platform and our IP voice network control allows us to offer not just best efforts, but best-in-class voice and messaging solutions for enterprises. Our senior leadership team has a combined 135 years of industry experience and an average tenure with Bandwidth of almost 10 years. Additionally, we have approximately 80 full-time software developers and engineers focused on voice and messaging, which represents approximately 25% of our employees.
- Growing, Long-Term Relationships with Low Customer Churn. We deliver comprehensive solutions that address the unique and complex needs of the enterprises we serve. As a result, these enterprises have continued to innovate and grow with our platform over extended timeframes. Our relationship with each of the enterprises we serve often expands across different product suites, divisions and use cases over time. Our customers include large enterprises and small and medium-sized businesses across various industries, and we rarely lose customers that have been on our platform for more than three months. For example, our largest enterprise customer has been on our platform for more than ten years. Based on surveys conducted after customer interactions, since January 1, 2017, our customers have expressed a 97% satisfaction rate.
- CPaaS-Based 911 Network Capabilities. We believe we are the only CPaaS software provider with 911 capabilities. We believe our 911 capabilities provide a significant advantage as compared to software platform providers that are enabling residential voice services through new connected device experiences. Moreover, our dynamic geospatial routing capability routes 911 calls based on a real-time location of the caller to produce industry-leading results.

OUR GROWTH STRATEGY

- Grow Our Enterprise Customer Base. Building on our strong sales and marketing efficiency foundation of 181% in 2016, we plan to continue to grow and invest in our direct sales force and marketing to increase our enterprise customer base. We believe that there is a substantial opportunity to increase our enterprise customer base across a broad range of industries and companies.
- Expand Existing Enterprise Relationships. We will continue to expand our relationships with our existing enterprise customers. For example, enterprises often initially purchase only our voice solution and later expand to also purchase our messaging and 911 services. Additionally, we are able to help enterprises scale efficiently and offer their solutions to more of their customers as they grow.
- Continue to Innovate Our Platform. We are committed to building on our track record of leveraging our innovative product capabilities to
 meet our customers' needs, just as we have done for 18 years, through dramatic waves of change in communications technology. We were
 early to deploy software-based networks and to offer hosted cloud-based voice services, while building out one of the fastest growing IP
 voice networks over the last ten years. Our team has continued to adapt to a dynamic environment to grow our business, and we intend to
 invest in continued development of our platform and product features to support new use cases such as VPAs and help our enterprise
 customers succeed as communications technologies evolve.
- Continue Our Focus on Enterprise Customer Satisfaction. We intend to continue focusing on delivering world-class services and support to the enterprises we serve to ensure a high level of

satisfaction. We believe that satisfied customers provide vital product feedback, purchase additional services, renew contracts at a high rate and provide broad advocacy and new customer referrals for our business.

RISK FACTORS

Our business is subject to numerous risks and uncertainties, including those highlighted in the section titled "Risk Factors" immediately following this prospectus summary. Some of these risks are:

- The market in which we participate is highly competitive, and if we do not compete effectively, our business, results of operations and financial condition could be harmed.
- If we are unable to attract new customers in a cost-effective manner then our business, results of operations and financial condition would be
 adversely affected.
- The market for some of our services and platform is new and unproven, may decline or experience limited growth and is dependent in part on developers continuing to adopt our platform and use our services.
- If we do not develop enhancements to our services and introduce new services that achieve market acceptance, our business, results of
 operations and financial condition could be adversely affected.
- We have experienced rapid growth and expect our growth to continue, and if we fail to effectively manage our growth, then our business, results of operations and financial condition could be adversely affected.
- If we are not able to maintain and enhance our brand and increase market awareness of our company and services, then our business, results of operations and financial condition may be adversely affected.
- The communications industry faces significant regulatory uncertainties and the resolution of these uncertainties could harm our business, results of operations and financial condition.
- The trading price of our Class A common stock may be volatile, and you could lose all or part of your investment.
- The dual class structure of our common stock will have the effect of concentrating voting control with those stockholders who held our capital stock prior to the completion of this offering, including our directors, executive officers and significant stockholders who will hold in the aggregate % of the voting power of our capital stock following the completion of this offering. This will limit or preclude your ability to influence corporate matters, including the election of directors, amendments to our organizational documents and any merger, consolidation, sale of all or substantially all of our assets, or other major corporate transaction requiring stockholder approval.

CORPORATE INFORMATION

We are incorporated under the laws of the State of Delaware. Our principal executive offices are located at 900 Main Campus Drive, Suite 500, Raleigh, North Carolina 27606, and our telephone number is (800) 808-5150. Our website address is www.bandwidth.com. Our website and the information contained on, or that can be accessed through, our website are not part of this prospectus.

IMPLICATIONS OF BEING AN EMERGING GROWTH COMPANY

We are an "emerging growth company," as defined in the Jumpstart Our Business Startups Act of 2012 (the "JOBS Act"). We will remain an emerging growth company until the earlier of (1) December 31, 2022 (the last

day of the fiscal year following the fifth anniversary of our initial public offering), (2) the last day of the fiscal year in which we have total annual gross revenue of at least \$1.07 billion, (3) the last day of the fiscal year in which we are deemed to be a "large accelerated filer," as defined in the Securities Exchange Act of 1934, as amended (the "Exchange Act"), and (4) the date on which we have issued more than \$1.0 billion in non-convertible debt during the prior three-year period. Any reference herein to "emerging growth company" has the meaning ascribed to it in the JOBS Act.

An emerging growth company may take advantage of reduced reporting requirements that are otherwise applicable to public companies. These provisions include, but are not limited to:

- being permitted to present only two years of audited financial statements and only two years of related "Management's Discussion and Analysis of Financial Condition and Results of Operations" in this prospectus;
- not being required to comply with the auditor attestation requirements of Section 404 of the Sarbanes-Oxley Act of 2002, as amended;
- reduced disclosure obligations regarding executive compensation in our periodic reports, proxy statements and registration statements, including in this prospectus; and
- exemptions from the requirements of holding a nonbinding advisory vote on executive compensation and stockholder approval of any golden parachute payments not previously approved.

We have elected to take advantage of certain of the reduced disclosure obligations in this prospectus and may elect to take advantage of other reduced reporting requirements in our future filings with Securities and Exchange Commission ("SEC"). As a result, the information that we provide to our stockholders may be different than you might receive from other public reporting companies in which you hold equity interests.

The JOBS Act also provides that an emerging growth company can delay adopting new or revised accounting standards until such time as those standards apply to private companies. We have elected to use this extended transition period for complying with new or revised accounting standards that have different effective dates for public and private companies until the earlier of the date we (i) are no longer an emerging growth company or (ii) affirmatively and irrevocably opt out of the extended transition period provided in the JOBS Act. As a result, our financial statements may not be comparable to companies that comply with new or revised accounting pronouncements as of public company effective dates.

THE OFFERING Class A common stock offered by us shares Class A common stock to be outstanding after this offering shares Class B common stock to be outstanding after this offering shares Option to purchase additional shares of Class A common stock from us shares Voting power of our Class A common stock Outstanding shares of our Class A common stock will represent approximately % of the voting power of our capital stock after this offering. Use of proceeds We estimate that the net proceeds from the sale of shares of our Class A common stock in this offering will be approximately \$ million if the underwriters' option to purchase (or approximately \$ additional shares of our Class A common stock from us is exercised in full), based upon the initial public offering price of \$ which is the midpoint of the price range set forth on the cover page of this prospectus, and after deducting underwriting discounts and commissions and estimated offering expenses payable by us. We intend to use the net proceeds from this offering for working capital

and general corporate purposes, including further expansion of our sales and marketing and research and development ("R&D"), to repay indebtedness and for capital expenditures. In addition, we may use a portion of the proceeds from this offering for strategic acquisitions of, or investments in, complementary businesses, technologies or other assets, although we currently have no agreements, commitments or understandings with respect to any such transaction.

per share.

KeyBanc Capital Markets Inc. and certain of its affiliates are lenders and/or agents under our Credit and Security Agreement, dated as of November 4, 2016 (our "credit facility"), and, to the extent proceeds from this offering are used to repay amounts outstanding thereunder, will receive a portion of the net proceeds from this offering in connection with the repayment of our credit facility. See "Use of Proceeds" for additional information.

Immediately prior to this offering, we will have two classes of authorized common stock, Class A common stock and Class B common stock. The rights

Directed share program

Risk factors

Proposed symbol

of the holders of Class A common stock and Class B common stock will be identical, except with respect to voting and conversion rights. Each share of Class A common stock will be entitled to one vote per share. Each share of Class B common stock is entitled to ten votes per share and is convertible into one share of Class A common stock. Outstanding shares of Class B common stock will represent approximately % of the voting power of our outstanding capital stock immediately following the completion of this offering, with our directors, executive officers, and 5% stockholders, and their respective affiliates, holding approximately % of the voting power of our capital stock following this offering.

At our request, the underwriters have reserved up to shares of our Class A common stock, or approximately % of the shares of Class A common stock being offered by us pursuant to this prospectus, for sale at the initial public offering price to our directors, officers and employees and certain other persons associated with us, as designated by us. The number of shares of Class A common stock available for sale to the general public will be reduced to the extent that these individuals purchase all or a portion of the reserved shares of Class A common stock. Any reserved shares of Class A common stock not so purchased will be offered by the underwriters to the general public on the same basis as the other shares of Class A common stock offered by this prospectus. For further information regarding our directed share program, please see "Underwriters."

See the section titled "Risk Factors" and the other information included in this prospectus for a discussion of factors you should carefully consider before deciding to invest in our Class A common stock.

.. ,

Prior to this offering, we had three classes of shares: (1) Series A Redeemable Convertible Preferred Stock ("Series A preferred stock"), (2) Class A voting common stock ("Old Class A common stock") and (3) Class B non-voting common stock ("Old Class B common stock"). Both our Series A preferred stock and our Old Class A common stock had one vote per share. Upon the effectiveness of our amended and restated certificate of incorporation and the effectiveness of our amended and restated bylaws, each of which will occur immediately prior to the completion of this offering, (i) our Series A preferred stock will automatically convert into shares of Class B common stock and will have ten votes per share, (ii) our Old Class A common stock will be redesignated as Class B common stock and will have ten votes per share and (iii) our Old Class B common stock will be redesignated as Class A common stock with one vote per share (collectively, the "Pre-IPO Reorganization").

After giving effect to the Pre-IPO Reorganization, the total number of shares of our Class A and Class B common stock outstanding after this offering is based on 13,936 shares of our Class A common stock and 5,426,568 shares of our Class B common stock outstanding, as of June 30, 2017, and excludes:

- 1,294,969 shares of our Class A common stock issuable upon the exercise of outstanding options as of June 30, 2017 at a weighted-average exercise price of \$16.75 per share;
- 146,985 shares of our Class B common stock issuable upon the exercise of outstanding options as of June 30, 2017 at a weighted-average exercise price of \$14.36 per share;
- no shares of our Class B common stock reserved for future issuance under our 2001 Stock Option Plan, 27,605 shares of our Class A common stock reserved for future grant or issuance under our 2010 Equity Compensation Plan and shares of our Class A common stock reserved for future grant or issuance under our 2017 Equity Compensation Plan; and
- 25,877 shares of our Class B common stock issuable upon the exercise of outstanding warrants as of June 30, 2017 at a weighted-average exercise price of \$5.76 per share.

Unless otherwise stated, information in this prospectus (except for the historical financial statements) assumes:

- completion of the Pre-IPO Reorganization;
- no exercises of options or warrants outstanding as of June 30, 2017; and
- no exercise by the underwriters of their option to purchase up to an additional shares of our Class A common stock from us.

SUMMARY CONSOLIDATED FINANCIAL INFORMATION

The following tables set forth a summary of our historical consolidated financial data as of, and for the periods ended on, the dates indicated. The consolidated statements of operations data for the years ended December 31, 2015 and 2016 and the consolidated balance sheets as of December 31, 2015 and 2016 are derived from our audited consolidated financial statements included elsewhere in this prospectus. The consolidated statements of operations data for the six months ended June 30, 2016 and 2017 and the consolidated balance sheet data as of June 30, 2017 are derived from our unaudited consolidated financial statements included elsewhere in this prospectus. We have prepared the unaudited consolidated financial statements on the same basis as the audited consolidated financial statements and have included all adjustments, consisting only of normal recurring adjustments that, in our opinion, are necessary to state fairly the financial information set forth in those statements. You should read this data together with our consolidated financial statements and related notes appearing elsewhere in this prospectus and the information in "Selected Consolidated Financial and Other Data" and "Management's Discussion and Analysis of Financial Condition and Results of Operations." Our historical results are not necessarily indicative of our future results, and the results of operations for the six months ended June 30, 2017, are not necessarily indicative of the results to be expected for the full year or any other period. The summary consolidated financial statements and related notes included elsewhere in this prospectus.

	Year o Decem	ended ber 31,	Six m ended J	onths June 30,
	2015	2016	2016	2017
Consolidated Statements of One anations Date.	(In t	thousands, except shar	re and per share amou	ints)
Consolidated Statements of Operations Data: Revenue:				
CPaaS revenue	\$ 101,502	\$ 117,078	\$ 56,651	\$ 63,194
Other revenue	36,299	35,057	18,118	15,957
Total revenue	137,801	152,135	74,769	79,151
Cost of revenue:	137,801	132,133	/4,/69	/9,131
CPaaS cost of revenue	64,760	71,218	35,379	37,147
Other cost of revenue	14,482	14,000	7,283	6,713
Total cost of revenue	79,242	85,218		
Gross profit	58,559	66,917	42,662 32,107	43,860 35,291
Operating expenses:	30,339	00,917	32,107	33,291
Research and development	7,375	8,520	3,767	5,091
Sales and marketing	8,620	9,294	4,458	4,971
General and administrative	34,602	33,859	15,672	15,894
Total operating expenses	50,597	51,673	23,897	25,956
Operating income	7,962	15,244	8,210	9,335
Other expense:	7,902	13,244	0,210	9,333
Interest expense, net	(589)	(908)	(369)	(859
Change in fair value of shareholders' anti-dilutive arrangement(1)	(367)	(700)	(307)	(553
Total other expense	(589)	(908)	(369)	(1,412
Income from continuing operations before income taxes	7,373	14,336	7,841	7,923
Income tax (provision) benefit	(408)	11,094	(269)	(2,987
Income from continuing operations	6,965	25,430	7,572	4,936
Loss from discontinued operations, net of income taxes	(13,665)	(3,072)	(3,011)	4,930
*				e 4.02 <i>C</i>
Net (loss) income	\$ (6,700)	\$ 22,358	\$ 4,561	\$ 4,936
Income from continuing operations attributable to common shareholders	\$ 6,034	\$ 22,075	\$ 6,565	\$ 4,291
Income from continuing operations attributable to participating securities	931	3,355	1,007	645
Net income from continuing operations per share attributable to common				
stockholders, basic	\$ 1.31	\$ 4.73	\$ 1.42	\$ 0.91
Weighted-average shares used in computing net income from continuing per share attributable to common stockholders, basic	4,599,518	4,671,427	4,632,313	4,722,647
Net income from continuing operations per share attributable to common stockholders, diluted	\$ 1.21	\$ 4.29	\$ 1.28	\$ 0.83
Weighted-average shares used in computing net income from continuing per share attributable to common stockholders, diluted	4,983,138	5,144,553	5,127,814	5,190,879

	As of Dec	eember 31,	As of June 30,
	2015	2016	2017
		(In thousands)	
Consolidated Balance Sheets Data:			
Cash and cash equivalents	\$ 10,059	\$ 6,788	\$ 5,679
Working capital	(26,972)	(2,427)	4,449
Property and equipment, net	10,257	11,180	11,562
Total assets	63,146	69,973	68,238
Total stockholders' deficit	(19,074)	(22,374)	(16,839)

⁽¹⁾ Relates to anti-dilutive arrangements with certain of our shareholders. See Note 2 to our consolidated financial statements included elsewhere in this prospectus.

KEY PERFORMANCE INDICATORS

We monitor the following key performance indicators ("KPIs") to help us evaluate our business, identify trends affecting our business, formulate business plans, and make strategic decisions. We believe the following KPIs are useful in evaluating our business:

	Year ended December 31, 2015	Year ended December 31, 2016 (Dollars in tho	Six months ended June 30, 2016	Six months ended June 30, 2017
Number of active CPaaS customer accounts (as of balance sheet date)(a)	704	798	756	865
Dollar-based net retention rate(b)	117%	113%	112%	107%
Adjusted EBITDA(c)	\$ 18,912	\$ 23,470	\$ 12,269	\$ 12,655
Free cash flow(c)	\$ 13,549	\$ 10,881	\$ 7,185	\$ 2,285

 ⁽a) We believe that the number of active CPaaS customer accounts is an important indicator of the growth of our business, the market acceptance of our platform and our future revenue trends. We define an active CPaaS customer account at the end of any period as an individual account, as identified by a unique account identifier, for which we have recognized at least \$100 of revenue in the last month of the period. We believe that the use of our platform by active CPaaS customer accounts at or above the \$100 per month threshold is a stronger indicator of potential future engagement than trial usage of our platform at levels below \$100 per month. A single organization may constitute multiple unique account identifiers, each of which is treated as a separate active CPaaS customer account. Customers who pay after using our platform and customers that have credit balances are included in the number of active CPaaS customer accounts, unless they are also CPaaS customers. In each of the years ended December 31, 2015 and 2016 and the six months ended June 30, 2017, revenue from active CPaaS customer accounts represented approximately 99% of total CPaaS revenue.
 (b) Our ability to drive growth and generate incremental revenue depends, in part, on our ability to maintain and grow our relationships with our existing customers that generate CPaaS

(b) Our ability to drive growth and generate incremental revenue depends, in part, on our ability to maintain and grow our relationships with our existing customers that generate CPaaS revenue and seek to increase their use of our platform. We track our performance in this area by measuring the dollar-based net retention rate for our customers who generate CPaaS revenue. Our dollar-based net retention rate compares the CPaaS revenue from customers in a quarter to the same quarter in the prior year. To calculate the dollar-based net retention rate, we first identify the cohort of customers that generate CPaaS revenue and that were customers in the same quarter of the prior year. The dollar-based net retention rate is obtained by dividing the CPaaS revenue generated from that cohort in a quarter, by the CPaaS revenue generated from that same cohort in the corresponding quarter in the prior year. When we calculate dollar-based net retention rate for periods longer than one quarter, we use the average of the quarterly dollar-based net retention rates for the quarters in such period.

Our dollar-based net retention rate increases when such customers increase usage of a product, extend usage of a product to new applications or adopt a new product. Our dollar-based net retention rate decreases when such customers cease or reduce usage of a product or when we lower prices on our solutions. As our customers grow their business and extend the use of our platform, they sometimes create multiple customer accounts with us for operational or other reasons. As such, when we identify a significant customer organization (defined as a single customer organization generating more than 1% of CPaaS revenue in a quarterly reporting period) that has created a new CPaaS customer, this new customer is tied to, and CPaaS revenue from this new customer is included with. the

original CPaaS customer for the purposes of calculating this metric. For the six months ended June 30, 2017, our dollar-based net retention rate was 107%, compared to 112% in the same period in 2016. The largest driver of this decrease was a strategic decision by our company to no longer service a particular customer. For the year ended December 31, 2016, our dollar-based net retention rate was 113%, compared to 117% for the year ended December 31, 2015. This decrease was driven by the decision to lower pricing in exchange for longer term contracts with certain of our key customers.

We use adjusted EBITDA and free cash flow for financial and operational decision making and as a means to evaluate period-to-period differences in our performance. Adjusted EBITDA and free cash flow are not calculated in accordance with U.S. generally accepted accounting principles ("GAAP") but we believe are useful for investors in evaluating our overall financial performance. We believe these measures provide useful information about operating results, enhance the overall understanding of past financial performance and future prospects and allow for greater transparency with respect to key performance indicators used by management in its financial and operational decision making. Adjusted EBITDA is a key measure used by management to understand and evaluate our core operating performance and trends, to generate future operating plans and to make strategic decisions regarding the allocation of capital. In particular, the exclusion of certain expenses in calculating adjusted EBITDA facilitates comparisons of our operating performance on a period-to-period basis.

We define adjusted EBITDA as net earnings or losses from continuing operations, adjusted to reflect the addition or elimination of certain income statement items including, but not limited to:

- income tax expense (benefit):
- interest expense, net;
- depreciation and amortization expense;
- stock-based compensation expense;
- impairment of intangible assets:
- loss (gain) from disposal of property and equipment; and
- change in fair value of financial instruments including any shareholder anti-dilutive arrangement.

		Year ended Six months ended December 31, June 30,		
	2015	2016	2016	2017
	·	(In thou	sands)	
Income from continuing operations	\$ 6,965	\$ 25,430	\$ 7,572	\$ 4,936
Income tax expense (benefit)(1)	408	(11,094)	269	2,987
Interest expense, net	589	908	369	859
Depreciation	6,167	5,251	2,775	2,401
Amortization	908	891	446	420
Stock-based compensation	3,493	1,370	854	490
Impairment of intangible assets(2)	-	695	_	_
Loss (gain) on disposal of property and equipment	382	19	(16)	9
Change in fair value of shareholders' anti-dilutive arrangement(3)	-	_	_	553
Adjusted EBITDA	\$18,912	\$ 23,470	\$12,269	\$12,655

⁽¹⁾ Income tax benefit was \$11,094 for the year ended December 31, 2016. This benefit was primarily the result of \$14,138 of benefit being recognized due to the release of the deferred tax asset valuation allowance subsequent to the spin-off of Republic Wireless.

Free cash flow represents net cash provided by (used in) operating activities from continuing operations less capital expenditures. We believe that free cash flow is a useful indicator of liquidity and provides information to management and investors about the amount of cash generated from our core operations that can be used for investing in our business.

⁽²⁾ The impairment of intangible assets was \$695 for the year ended December 31, 2016 and was due to the Company's evaluation that a trade name acquired during the Dash

acquisition provided no further benefit.

Change in fair value of shareholders' anti-dilutive arrangement was \$553 for the six months ended June 30, 2017 and relates to an anti-dilutive agreement which allows certain (3) principal non-founder shareholders the ability to purchase additional common shares. See Note 2, Summary of Significant Accounting Policies, Fair Value of Financial Instruments, for further explanation.

	Decemb	Year ended December 31,		Six months ended June 30,	
	2015	2016	2016	2017	
	·	(In thou	isands)		
Net cash provided by operating activities from continuing operations	\$18,651	\$16,942	\$10,553	\$ 5,080	
Capital expenditures	(5,102)	(6,061)	(3,368)	(2,795)	
Free cash flow	\$13,549	\$10,881	\$ 7,185	\$ 2,285	
					

RISK FACTORS

Investing in our Class A common stock involves a high degree of risk. You should carefully consider the following risk factors, as well as the other information in this prospectus, before deciding to invest in our Class A common stock. The occurrence of any of the following risks could harm our business, financial condition, results of operations or prospects. In that case, the trading price of our Class A common stock could decline, and you may lose all or part of your investment.

Risks Related to Our Business

The success of our growth and expansion plans depends on a number of factors that are beyond our control.

We have grown our business considerably over the last several years. We cannot guarantee that we will be able to maintain our growth or that we will choose to target the same pace of growth in the future. Our success in achieving continued growth depends upon several factors including:

- the availability and retention of qualified and effective personnel with the expertise required to sell and operate effectively or successfully;
- the overall economic health of new and existing markets;
- the number and effectiveness of competitors;
- the pricing structure under which we will be able to purchase services required to serve our customers;
- the availability to us of technologies needed to remain competitive; and
- federal and state and regulatory conditions, including the maintenance of state regulation that protects us from unfair business practices by traditional network service providers or others with greater market power who have relationships with us as both competitors and suppliers.

The market in which we participate is highly competitive, and if we do not compete effectively, our business, results of operations and financial condition could be harmed.

The market for cloud communications is rapidly evolving, significantly fragmented and highly competitive, with relatively low barriers to entry in some segments. The principal competitive factors in our market include completeness of offering, credibility with developers, global reach, ease of integration and programmability, product features, platform scalability, reliability, security and performance, brand awareness and reputation, the strength of sales and marketing efforts, customer support, as well as the cost of deploying and using our services. Our competitors fall into two primary categories:

- CPaaS companies, such as Twilio and Nexmo, that offer a narrower set of software APIs, less robust customer support and fewer other features while relying on third-party networks and physical infrastructure; and
- network service providers that offer limited developer functionality on top of their own networks and physical infrastructure, such as AT&T, Level 3 and Verizon.

Some of our competitors and potential competitors are larger and have greater name recognition, longer operating histories, more established customer relationships, a larger global reach, larger budgets and significantly greater resources than we do. In addition, they have the operating flexibility to bundle competing products and services at little or no incremental cost, including offering them at a lower price as part of a larger sales transaction. As a result, our competitors may be able to respond more quickly and effectively than we can to new or changing opportunities, technologies, standards or customer requirements. In addition, some competitors may offer services that address one or a limited number of functions at lower prices, with greater depth than our services or in different geographies. Our current and potential competitors may develop and

market new services with comparable functionality to our services, and this could lead to us having to decrease prices in order to remain competitive. In addition, some of our competitors have lower list prices than us, which may be attractive to certain customers even if those services have different or lesser functionality. If we are unable to maintain our current pricing due to the competitive pressures, our margins will be reduced and our business, results of operations and financial condition would be adversely affected. Customers utilize our services in many ways, and use varying levels of functionality that our services offer or are capable of supporting or enabling within their applications. Customers that use many of the features of our services or use our services to support or enable core functionality for their applications may have difficulty or find it impractical to replace our services with a competitor's services, while customers that use only limited functionality may be able to more easily replace our services with competitive offerings.

With the introduction of new services and new market entrants, we expect competition to intensify in the future. In addition, some of our customers choose to use our services and our competitors' services at the same time. Moreover, as we expand the scope of our services, we may face additional competition. Further, customers and consumers may choose to adopt other forms of electronic communications or alternative communication platforms, including developing necessary networks and platforms in-house.

Furthermore, if our competitors were to merge such that the combined entity would be able to compete fully with our service offering, then our business, results of operations and financial condition may be adversely effected. If one or more of our competitors were to merge or partner with another of our competitors, the change in the competitive landscape could also adversely affect our ability to compete effectively. In addition, pricing pressures and increased competition generally could result in reduced revenue, reduced margins, increased losses or the failure of our services to achieve or maintain widespread market acceptance, any of which could harm our business, results of operations and financial condition.

We presently operate in the United States and provide certain limited services in Canada. Our IP voice network, which is at the core of our product offerings, is located in the United States and, absent existing or future customer demand, we have no immediate plans to expand our network internationally. Our current and potential competitors have developed and may develop in the future product solutions that are available internationally as well as domestically. To the extent that customers seek product solutions that include support and scaling internationally, they may choose to use other service providers to fill their communication service needs. Furthermore, while we believe the U.S. market is sufficiently large and expanding to allow us to continue to grow our business, we may face slower growth due to our lack of exposure to international markets. Each of these factors could lead to reduced revenue, slower growth and lower brand name recognition amongst our industry competitors, any or all of which could harm our business, results of operations and financial condition.

If we are unable to attract new customers in a cost-effective manner, then our business, results of operations and financial condition would be adversely affected.

In order to grow our business, we must continue to attract new customers in a cost-effective manner. We use a variety of marketing channels to promote our services, our Bandwidth Communications Platform, and we periodically adjust the mix of our marketing programs. If the costs of the marketing channels we use increase dramatically, then we may choose to use alternative and less expensive channels, which may not be as effective as the channels we currently use. As we add to or change the mix of our marketing strategies, we may need to expand into more expensive channels than those we are currently in, which could adversely affect our business, results of operations and financial condition. We will incur marketing expenses before we are able to recognize any revenue that the marketing initiatives may generate, and these expenses may not result in increased revenue or brand awareness. We have made in the past, and may make in the future, significant expenditures and investments in new marketing campaigns, including using a significant portion of the proceeds of this offering to expand our sales and marketing efforts as further disclosed in "Use of Proceeds." For example, our sales and marketing efficiency, which is calculated as the result of CPaaS revenue for the year ended December 31, 2016 less CPaaS revenue for the equivalent period in the prior year divided by sales and marketing expenses for the

year ended December 31, 2015, was 181%. We cannot assure you that any new investments in sales and marketing, including any increased focus on enterprise sales efforts, will lead to the cost-effective acquisition of additional customers or increased sales or that our sales and marketing efficiency will be consistent with prior periods. If we are unable to maintain effective marketing programs, then our ability to attract new customers could be materially and adversely affected, our advertising and marketing expenses could increase substantially and our results of operations may suffer.

The market for some of our services and platform is new and unproven, may decline or experience limited growth and is dependent in part on enterprises and developers continuing to adopt our platform and use our services.

We have been developing and providing a cloud-based platform that enables developers and organizations to integrate voice and messaging communications capabilities into their software applications. This market is relatively new and unproven and is subject to a number of risks and uncertainties. We believe that our future success will depend in large part on the growth, if any, of this market. For example, the utilization of software APIs by developers and organizations to build communications functionality into their applications is still relatively new, and developers and organizations may not recognize the need for, or benefits of, our services and platform. Moreover, if they do not recognize the need for and benefits of our services and platform, they may decide to adopt alternative services and/or develop the necessary services in-house to satisfy their business needs. In order to grow our business and expand our market position, we intend to focus on educating enterprise customers about the benefits of our services and platform, expanding the functionality of our services and bringing new technologies to market to increase market acceptance and use of our platform. Our ability to expand the market that our services and platform address depends upon a number of factors, including the cost, performance and perceived value associated with such services and platform. The market for our services and platform could fail to grow significantly or there could be a reduction in demand for our services and platform as a result of a lack of customer acceptance, technological changes or challenges, competing services, platforms and services, decreases in spending by current and prospective customers, weakening economic conditions and other causes. If our market does not experience significant growth or demand for our services and platform decreases, then our business, results of operations and financial condition could be adversely affected.

We must increase the network traffic and resulting revenue from the services that we offer to realize our targets for anticipated revenue growth, cash flow and operating performance.

We must increase the network traffic and resulting revenue from our inbound and outbound voice calling, text messaging, emergency voice functions, telephone numbers and related services at acceptable margins to realize our targets for anticipated revenue growth, cash flow and operating performance. If:

- we do not maintain or improve our current relationships with existing key customers;
- we are not able to expand the available capacity on our network to meet our customers' demands in a timely manner;
- we do not develop new large wholesale and enterprise customers; or
- our customers determine to obtain these services from either their own network or from one of our competitors,

then we may be unable to increase or maintain our revenue at acceptable margins.

Our business depends on customers increasing their use of our services and any loss of customers or decline in their use of our services could materially and adversely affect our business, results of operations and financial condition.

Our ability to grow and generate incremental revenue depends, in part, on our ability to maintain and grow our relationships with existing customers and to have them increase their usage of our Bandwidth

Communications Platform. If our customers do not increase their use of our services, then our revenue may decline and our results of operations may be harmed. Customers generally are charged based on the usage of our services. Most of our customers do not have long-term contractual financial commitments to us and, therefore, most of our customers may reduce or cease their use of our services at any time without penalty or termination charges. We cannot accurately predict customers' usage levels and the loss of customers or reductions in their usage levels of our services may each have a negative impact on our business, results of operations and financial condition. If a significant number of customers cease using, or reduce their usage of, our services, then we may be required to spend significantly more on sales and marketing than we currently plan to spend in order to maintain or increase revenue from customers. Such additional sales and marketing expenditures could adversely affect our business, results of operations and financial condition.

If we are unable to increase the revenue that we derive from enterprises, our business, results of operations and financial condition may be adversely affected.

We currently generate a large portion of our revenue from enterprise customers. Our ability to expand our sales to enterprise customers will depend, in part, on our ability to effectively organize, focus and train our sales and marketing personnel and to attract and retain sales personnel with experience selling to enterprises. We believe that there is significant competition for experienced sales professionals with the skills and technical knowledge that we require. Our ability to achieve significant revenue growth in the future will depend, in part, on our ability to recruit, train and retain a sufficient number of experienced sales professionals, particularly those with experience selling to enterprises. In addition, even if we are successful in hiring qualified sales personnel, new hires require significant training and experience before they achieve full productivity, particularly for sales efforts targeted at enterprises and new territories. Our recent hires and planned hires may not become as productive as quickly as we expect and we may be unable to hire or retain sufficient numbers of qualified individuals in the future in the markets where we do business.

With respect to enterprise customers, the decision to adopt our services may require the approval of multiple technical and business decision makers, including security, compliance, procurement, operations and IT. In addition, while enterprise customers may quickly deploy our services on a limited basis, before they will commit to deploying our services at scale, they often require extensive education about our services and significant customer support time, engage in protracted pricing negotiations and seek to secure readily available development resources. In addition, sales cycles for enterprises are inherently complex, and some enterprise customers may not generate revenue that justifies the cost to obtain such customers. In addition, these complex and resource-intensive sales efforts could place additional strain on our limited product and engineering resources. Further, enterprises, including some of our customers, may choose to develop their own solutions that do not include our services. They also may demand reductions in pricing as their usage of our services increases, which could have an adverse impact on our gross margin. Our efforts to sell to these potential customers may not be successful. If we are unable to increase the revenue that we derive from enterprises, then our business, results of operations and financial condition may be adversely affected.

If we do not develop enhancements to our services and introduce new services that achieve market acceptance, our business, results of operations and financial condition could be adversely affected.

Our ability to attract new customers and increase revenue from existing customers depends in part on our ability to enhance and improve our existing services, increase adoption and usage of our services and introduce new services. The success of any enhancements or new services depends on several factors, including timely completion, adequate quality testing, actual performance quality, market-accepted pricing levels and overall market acceptance. Enhancements and new services that we develop may not be introduced in a timely or cost-effective manner, may contain errors or defects, may have interoperability difficulties with our Bandwidth Communications Platform or other services or may not achieve the broad market acceptance necessary to generate significant revenue. In certain instances, the introduction of new services requires the successful development of new technology. To the extent that upgrades of existing technology are required for the

introduction of new services, the success of these upgrades may be dependent on reaching mutually acceptable terms with vendors and on vendors meeting their obligations in a timely manner.

Furthermore, our ability to increase the usage of our services depends, in part, on the development of new use cases for our services, which may be outside of our control. Our ability to generate usage of additional services by our customers may also require increasingly sophisticated and more costly sales efforts and result in a longer sales cycle. If we are unable to successfully enhance our existing services to meet evolving customer requirements, increase adoption and usage of our services or develop new services, or if our efforts to increase the usage of our services are more expensive than we expect, then our business, results of operations and financial condition would be adversely affected.

We have experienced rapid growth and expect our growth to continue, and if we fail to effectively manage our growth, then our business, results of operations and financial condition could be adversely affected.

We have experienced substantial growth in our business since inception, which has placed and may continue to place significant demands on our corporate culture, operational infrastructure and management. We believe that our corporate culture has been a critical component of our success. We have invested substantial time and resources in building our team and nurturing our culture. As we expand our business and mature as a public company, we may find it difficult to maintain our corporate culture while managing this growth. Any failure to manage our anticipated growth and organizational changes in a manner that preserves the key aspects of our culture could hurt our chance for future success, including our ability to recruit and retain personnel, and effectively focus on and pursue our corporate objectives. This, in turn, could adversely affect our business, results of operations and financial condition.

In addition, in order to successfully manage our rapid growth, our organizational structure has become more complex. In order to manage these increasing complexities, we will need to continue to scale and adapt our operational, financial and management controls, as well as our reporting systems and procedures. The expansion of our systems and infrastructure will require us to commit substantial financial, operational and management resources before our revenue increases and without any assurances that our revenue will increase.

Finally, continued growth could strain our ability to maintain reliable service levels for our customers. If we fail to achieve the necessary level of efficiency in our organization as we grow, then our business, results of operations and financial condition could be adversely affected.

Our pricing and billing systems are complex and errors could adversely affect our revenue and profits.

Our pricing and billing efforts are complex to develop and challenging to implement. To be profitable, we must have accurate and complete information about the costs associated with voice and text communications, and properly incorporate such information into our pricing model. Our pricing model must also reflect accurate and current information about the market for our services, including the pricing of competitive alternatives for our services, as well as reliable forecasts of traffic volume. We may determine pricing for our services based on data that is outdated or otherwise flawed. Even if we have complete and accurate market information, we may not set prices to optimize both revenue and profitability. If we price our services too high, the amount of traffic that our customers may route to our network may decrease and accordingly our revenue may decline. If we price our services too low, our margins may be adversely affected, which will reduce our ability to achieve and maintain profitability.

Additionally, we rely heavily on third parties to provide us with key software and services for our billing. If these third parties cease to provide those services to us for any reason, or fail to perform billing services accurately and completely, we may not be able to deliver accurate invoices promptly. Delays in invoicing can lead to delays in revenue recognition, and inaccuracies in our billing could result in lost revenue. If we fail to adapt quickly and effectively to changes affecting our costs, pricing and billing, our profitability and cash flow will be adversely affected.

We must continue to develop effective business support systems to implement customer orders and to provide and bill for services.

We depend on our ability to continue to develop effective business support systems. This complicated undertaking requires significant resources and expertise and support from third-party vendors. Following the development of the business support systems, the data migration must be completed for the full benefit of the systems to be realized. Business support systems are needed for:

- quoting, accepting and inputting customer orders for services;
- provisioning, installing and delivering services;
- providing customers with direct access to the information systems included in our Bandwidth Communications Platform so that they can manage
 the services they purchase from us, generally through web-based customer portals; and
- · billing for services.

Because our business provides for continued rapid growth in the number of customers that we serve, the volume of services offered, as well as the integration of any acquired companies' business support systems, if any, we must continue to develop our business support systems on a schedule sufficient to meet proposed milestone dates. If we fail to develop effective business support systems or complete the data migration into these systems, it could materially adversely affect our ability to implement our business plans, realize anticipated benefits from our acquisitions, if any, and meet our financial goals and objectives.

If we are not able to maintain and enhance our brand and increase market awareness of our company and services, then our business, results of operations and financial condition may be adversely affected.

We believe that maintaining and enhancing our brand identity and increasing market awareness of our company and services are critical to achieving widespread acceptance of our company and our Bandwidth Communications Platform, as well as to strengthen our relationships with our existing customers and to our ability to attract new customers. The successful promotion of our brand will depend largely on our continued marketing efforts, our ability to continue to offer high quality services and our ability to successfully differentiate our services from competing products and services. Our brand promotion activities may not be successful or yield increased revenue. In addition, independent industry analysts often provide reviews of our services and competing products and services, which may significantly influence the perception of our services in the marketplace. If these reviews are negative or not as strong as reviews of our competitors' services, then our brand may be harmed.

From time to time, our customers have complained about our services, such as complaints about our pricing and customer support. If we do not handle customer complaints effectively, then our brand and reputation may suffer, our customers may lose confidence in us and they may reduce or cease their use of our services. In addition, many of our customers post and discuss on social media about products and services, including our services and our Bandwidth Communications Platform. Our success depends, in part, on our ability to generate positive customer feedback and minimize negative feedback on social media channels where existing and potential customers seek and share information. If actions we take or changes we make to our services or our Bandwidth Communications Platform upset these customers, then their online commentary could negatively affect our brand and reputation. Complaints or negative publicity about us, our services or our Bandwidth Communications Platform could materially and adversely affect our ability to attract and retain customers, our business, results of operations and financial condition.

The promotion of our brand also requires us to make substantial expenditures, and we anticipate that these expenditures will increase as our market becomes more competitive and as we expand into new markets. To the extent that these activities increase revenue, this revenue still may not be enough to offset the increased expenses

we incur. If we do not successfully maintain and enhance our brand, then our business may not grow, we may see our pricing power reduced relative to competitors and we may lose customers, all of which would adversely affect our business, results of operations and financial condition.

Any failure to deliver and maintain high-quality customer support may adversely affect our relationships with our customers and prospective customers and could adversely affect our reputation, business, results of operations and financial condition.

Many of our customers depend on our customer support team to assist them in deploying or using our services effectively, to help them resolve post-deployment issues quickly and to provide ongoing support. If we do not devote sufficient resources or are otherwise unsuccessful in assisting our customers effectively, it could adversely affect our ability to retain existing customers and could prevent prospective customers from adopting our services. We may be unable to respond quickly enough to accommodate short-term increases in demand for customer support. We also may be unable to modify the nature, scope and delivery of our customer support to compete with changes in the support services provided by our competitors. Increased demand for customer support, without corresponding revenue, could increase costs and adversely affect our business, results of operations and financial condition. Our sales are highly dependent on our business reputation and on positive recommendations from existing customers. Any failure to deliver and maintain high-quality customer support, or a market perception that we do not maintain high-quality customer support, could adversely affect our reputation, business, results of operations and financial condition.

Our revenue is concentrated in a limited number of enterprise customers.

A significant portion of our revenue is concentrated among a limited number of enterprise customers. For the twelve months ended June 30, 2017, our top ten customers accounted for 29.2% of our CPaaS revenue. If we lost one or more of our top ten customers, or, if one or more of these major customers significantly decreased orders for our services, our business would be materially and adversely affected.

Breaches of our networks or systems, or those of third parties upon which we rely, could degrade our ability to conduct our business, compromise the integrity of our services and our Bandwidth Communications Platform, result in significant data losses and the theft of our intellectual property, damage our reputation, expose us to liability to third parties and require us to incur significant additional costs to maintain the security of our networks and data.

We depend upon our IT systems to conduct virtually all of our business operations, ranging from our internal operations and R&D activities to our marketing and sales efforts and communications with our customers and business partners. Cyber attacks, including through the use of malware, computer viruses, dedicated denial of services attacks, credential harvesting and other means for obtaining unauthorized access to or disrupting the operation of our networks and systems and those of our suppliers, vendors and other service providers, could cause harm to our business, including by misappropriating our proprietary information or that of our customers, employees and business partners or to cause interruptions of our services and our Bandwidth Communications Platform. Cyber attacks may cause equipment failures, loss of information, including sensitive personal information of customers or employees or valuable technical and marketing information, as well as disruptions to our or our customers' operations. Cyber attacks against companies have increased in frequency, scope and potential harm in recent years. Further, the perpetrators of cyber attacks are not restricted to particular groups or persons. These attacks may be committed by company employees or external actors operating in any geography, including jurisdictions where law enforcement measures to address such attacks are unavailable or ineffective, and may even be launched by or at the behest of nation states. While, to date, we have not been subject to cyber attacks which, individually or in the aggregate, have been material to our operations or financial condition, the preventive actions we take to reduce the risks associated with cyber attacks, including protection of our systems and networks, may be insufficient to repel or mitigate the effects of a major cyber attack in the future. Because the techniques used by such individuals or entities to access, disrupt or sabotage devices, systems

and networks change frequently and may not be recognized until launched against a target, we may be unable to anticipate these techniques, and we may not become aware in a timely manner of such a security breach which could exacerbate any damage we experience. Additionally, we depend upon our employees and contractors to appropriately handle confidential and sensitive data, including customer data and customer proprietary network information pursuant to applicable federal law, and to deploy our IT resources in a safe and secure manner that does not expose our network systems to security breaches or the loss of data. Any data security incidents, including internal malfeasance by our employees, unauthorized access or usage, virus or similar breach or disruption of us or our services providers, could result in a loss of confidential information, theft of our intellectual property, damage to our reputation, loss of customers, litigation, regulatory investigations, fines, penalties and other liabilities.

Our existing general liability insurance may not cover, or may cover only a portion of, any potential claims related to security breaches to which we are exposed or may not be adequate to indemnify us for all or any portion of liabilities that may be imposed. Accordingly, if our cybersecurity measures and those of our service providers, fail to protect against unauthorized access, attacks (which may include sophisticated cyber attacks) and the mishandling of data by our employees and contractors, then our reputation, business, results of operations and financial condition could be adversely affected.

We are currently subject to litigation related to taxes and charges associated with our provision of 911 services, which could divert management's attention and adversely affect our results of operations.

We, along with many other telecommunications companies and similar service providers, currently are subject to litigation and a civil investigation regarding our billing, collection and remittance of non-income-based taxes and other similar charges regarding 911 services alleged to apply in certain states, counties, and municipalities located in Alabama, Georgia, Illinois, Minnesota, North Carolina, Pennsylvania, Rhode Island and the District of Columbia. We may face similar litigation in other jurisdictions in the future. While we are vigorously defending these lawsuits, litigation is inherently uncertain. Tax assessments, penalties and interest or future requirements arising from these lawsuits, or any other lawsuits that may arise in other jurisdictions, may adversely affect our business, results of operations and financial condition.

We face a risk of litigation resulting from customer misuse of our services and software to make or send unauthorized calls and/or text messages in violation of the Telephone Consumer Protection Act.

Calls and/or text messages may subject us to potential risks, including liabilities or claims relating to consumer protection laws. For example, the Telephone Consumer Protection Act of 1991 (the "TCPA") restricts telemarketing and the use of automatic calling and/or SMS text messages without proper consent. This may result in civil claims against us and requests for information through third-party subpoenas or regulatory investigations. The scope and interpretation of the laws that are or may be applicable to the making and/or delivery of calls and/or text messages are continuously evolving and developing. If we do not comply with these laws or regulations or if we become liable under these laws or regulations due to the failure of our customers to comply with these laws by obtaining proper consent, we could face direct liability.

The communications industry faces significant regulatory uncertainties and the resolution of these uncertainties could harm our business, results of operations and financial condition.

If current or future regulations change, the Federal Communications Commission ("FCC") or state regulators may not grant us any required regulatory authorization or may take action against us if we are found to have provided services without obtaining the necessary authorizations, or to have violated other requirements of their rules and orders. Delays in receiving required regulatory approvals or the enactment of new adverse regulation or regulatory requirements may slow our growth and have a material adverse effect on our business, results of operations and financial condition. Proceedings before the FCC could limit our access to various network services or further increase the rates we must pay for such services. Likewise, proceedings before the

FCC could impact the availability and price of special access facilities. Other proceedings before the FCC could result in an increase in the amount we pay to other carriers or a reduction in the revenue we derive from other carriers in, or retroactive liability for, access charges and reciprocal compensation. Additionally, other proceedings before the FCC could result in increases in the cost of regulatory compliance. A number of states also have proceedings pending that could impact our access to and the rates we pay for network services. Other state proceedings could limit our pricing and billing flexibility. Our business would be substantially impaired if the FCC, the courts or state commissions eliminated our access to the facilities and services we use to serve our customers, substantially increased the rates we pay for facilities and services or adversely affected the revenue we receive from other carriers or our customers. In addition, congressional legislative efforts to rewrite the Telecommunications Act of 1996 or enact other telecommunications legislation, as well as various state legislative initiatives, may cause major industry and regulatory changes. We cannot predict the outcome of these proceedings or legislative initiatives or the effects, if any, that these proceedings or legislative initiatives may have on our business and operations.

While we believe we are currently in compliance with all federal, state and local rules and regulations, these regulations are subject to interpretation and the relevant regulators may determine that our application of these rules and regulations is not consistent with their interpretation. Additionally, in certain instances, third parties or government agencies may bring action with federal, state or local regulators if they believe a provider has breached applicable rules and regulations.

The effects of increased regulation of IP-based service providers are unknown.

While the FCC has to date generally subjected IP-based service providers to less stringent regulatory oversight than traditional common carriers, the FCC has more recently imposed certain regulatory obligations on providers of VoIP services, including the obligations to contribute to the Universal Service Fund, to provide 911 services and/or to comply with the Communications Assistance for Law Enforcement Act. Some states have imposed taxes, fees and/or surcharges on VoIP telephony services. The imposition of additional regulations could have a material adverse effect on our business.

We must obtain and maintain permits and licenses to operate our network.

If we are unable, on acceptable terms and on a timely basis, to obtain and maintain the permits and licenses needed to expand and operate our network, our business could be materially adversely affected. In addition, the cancellation or non-renewal of the permits or licenses that are obtained could materially adversely affect our business. In the event we are the target of an acquisition, the regulatory agencies responsible for granting, renewing or transferring permits and licenses may delay or reject applications to transfer such permits or licenses and as a result these uncertainties, we may not be as attractive an acquisition target.

Our operations are subject to regulation and require us to obtain and maintain several governmental licenses and permits. If we violate those regulatory requirements or fail to obtain and maintain those licenses and permits, including payment of related fees, if any, we may not be able to conduct our business. Moreover, those regulatory requirements could change in a manner that significantly increases our costs or otherwise adversely affects our operations.

In the ordinary course of operating our network and providing our services, we must obtain and maintain a variety of telecommunications and other licenses and authorizations. We also must comply with a variety of regulatory obligations. There can be no assurance we can maintain our licenses or that they will be renewed upon their expiration. Our failure to obtain or maintain necessary licenses, authorizations or to comply with the obligations imposed upon license holders, including the payment of fees, may cause sanctions or additional costs, including the revocation of authority to provide services.

Our operations are subject to regulation at the national level and, often, at the state and local levels. Changes to existing regulations or rules, or the failure to regulate going forward in areas historically regulated on matters

such as network neutrality, licensing fees, environmental, health and safety, privacy, intercarrier compensation, interconnection and other areas, in general or particular to our industry, may increase costs, restrict operations or decrease revenue. Our inability or failure to comply with telecommunications and other laws and regulations could cause the temporary or permanent suspension of our operations.

Our business could suffer if we cannot obtain or retain local or toll-free numbers, are prohibited from obtaining local or toll-free numbers, or are limited to distributing local or toll-free numbers to only certain customers.

Our future success depends on our ability to procure large quantities of local and toll-free numbers in the United States in desirable locations at a reasonable cost and without restriction. Our ability to procure and distribute numbers depends on factors outside of our control, such as applicable regulations, the practices of the communications carriers that provide numbers to us in certain jurisdictions, the cost of these numbers and the level of demand for new numbers. Due to their limited availability, there are certain popular area code prefixes that we may not be able to obtain in desired quantities or at all. Our inability to acquire or retain numbers for our operations would make our services, including our Bandwidth Communications Platform, less attractive to potential customers in the affected geographic areas. In addition, future growth in our customer base, together with growth in the customer bases of other providers of communications services, has increased, which increases our dependence on needing large quantities of local and toll-free numbers in desirable locations at a reasonable cost and without restriction. If we are not able to obtain or retain adequate local and toll-free numbers, our business, results of operations and financial condition could be materially adversely affected.

Intellectual property and proprietary rights of others could prevent us from using necessary technology to provide our services or subject us to expensive intellectual property litigation.

If technology that we require to provide our services, including our Bandwidth Communications Platform, was determined by a court to infringe a patent held by another entity that will not grant us a license on terms acceptable to us, we could be precluded by a court order from using that technology and we would likely be required to pay significant monetary damages to the patent holder. The successful enforcement of these patents, or our inability to negotiate a license for these patents on acceptable terms, could force us to cease (i) using the relevant technology and (ii) offering services incorporating the technology. If a claim of infringement was brought against us based on the use of our technology or against our customers based on their use of our services for which we are obligated to indemnify, we could be subject to litigation to determine whether such use or sale is, in fact, infringing. This litigation could be expensive and distracting, regardless of the outcome.

While our own limited patent portfolio may deter other operating companies from bringing such actions, patent infringement claims are increasingly being asserted by patent holding companies, which do not use technology and whose sole business is to enforce patents against operators, such as us, for monetary gain. Because such patent holding companies, commonly referred to as patent "trolls," do not provide services or use technology, the assertion of our own patents by way of counter-claim would be largely ineffective.

Our use of open source software could negatively affect our ability to sell our services and subject us to possible litigation.

Our services, including our Bandwidth Communications Platform, incorporate open source software, and we expect to continue to incorporate open source software in our services in the future. Few of the licenses applicable to open source software have been interpreted by courts, and there is a risk that these licenses could be construed in a manner that could impose unanticipated conditions or restrictions on our ability to commercialize our services, including our Bandwidth Communications Platform. Moreover, although we have implemented policies to regulate the use and incorporation of open source software into our services, we cannot be certain that we have not incorporated open source software in our services in a manner that is inconsistent with such policies. If we fail to comply with open source licenses, we may be subject to certain requirements, including

requirements that we offer our services that incorporate the open source software for no cost, that we make available source code for modifications or derivative works we create based upon, incorporating or using the open source software and that we license such modifications or derivative works under the terms of applicable open source licenses. If an author or other third-party that distributes such open source software were to allege that we had not complied with the conditions of one or more of these licenses, we could be required to incur significant legal expenses defending against such allegations and could be subject to significant damages, enjoined from generating revenue from customers using services that contained the open source software and required to comply with onerous conditions or restrictions on these services. In any of these events, we and our customers could be required to seek licenses from third parties in order to continue offering our services and to re-engineer our services or discontinue offering our services to customers in the event re-engineering cannot be accomplished on a timely basis. Any of the foregoing could require us to devote additional R&D resources to re-engineer our services, could result in customer dissatisfaction and may adversely affect our business, results of operations and financial condition.

Indemnity provisions in various agreements potentially expose us to substantial liability for intellectual property infringement and other losses.

Our agreements with customers and other third parties typically include indemnification or other provisions under which we agree to indemnify or otherwise be liable to them for losses suffered or incurred as a result of claims of intellectual property infringement, damages caused by us to property or persons or other liabilities relating to or arising from our services or platform or other acts or omissions. The term of these contractual provisions often survives termination or expiration of the applicable agreement. Large indemnity payments or damage claims from contractual breach could harm our business, results of operations and financial condition. Although we normally contractually limit our liability with respect to such obligations, we may still incur substantial liability related to them. Any dispute with a customer with respect to such obligations could have adverse effects on our relationship with that customer and other current and prospective customers, reduce demand for our services and adversely affect our business, results of operations and financial condition.

The storage, processing and use of personal information and related data subjects us to evolving governmental laws and regulation, commercial standards, contractual obligations and other legal obligations related to consumer and data privacy, which may have a material impact on our costs, use of our services, or expose us to increased liability.

Federal, state, local and foreign laws and regulations, commercial obligations and industry standards, each provide for obligations and restrictions with respect to data privacy and security, as well as the collection, storage, retention, protection, use, processing, transmission, sharing, disclosure and protection of personal information and other customer data, including customer proprietary network information under applicable federal law. The evolving nature of these obligations and restrictions subjects us to the risk of differing interpretations, inconsistency or conflicts among countries or rules, and creates uncertainty regarding their application to our business.

These obligations and restrictions may limit our ability to collect, store, process, use, transmit and share data with our customers, employees and third-party providers and to allow our customers to collect, store, retain, protect, use, process, transmit, share and disclose data with others through our services. Compliance with, and other burdens imposed by, such obligations and restrictions could increase the cost of our operations and impact our ability to market our services through effective segmentation.

Failure to comply with obligations and restrictions related to applicable data protection laws, regulations, standards, and codes of conduct, as well as our own posted privacy policies and contractual commitments could subject us to lawsuits, fines, criminal penalties, statutory damages, consent decrees, injunctions, adverse publicity, loss of user confidence in our services, and loss of users, which could materially harm our business. Because these obligations and restrictions have continued to develop and evolve rapidly, it is possible that we

may not be, or may not have been, compliant with each such obligation and restriction. Additionally, third-party contractors may have access to customer or employee data. If these or other third-party vendors violate obligations and restrictions related to applicable data protection laws or our policies, such violations may also put our customers' or employees' information at risk and could in turn have a material and adverse effect on our business.

If we fail to protect our internally developed systems, technology and software and our patents and trademarks, we may become involved in costly litigation or our business or brand may be harmed.

Our ability to compete effectively is dependent in large part upon the maintenance and protection of systems and software that we have developed internally, including some systems and software-based on open standards. While we have eight U.S. patents and six pending U.S. patent applications, we cannot patent much of the technology that is important to our business. In addition, our pending patent applications may not be granted, and any issued patent that we own may be challenged, narrowed, invalidated or circumvented. To date, we have relied on patent, copyright and trade secret laws, as well as confidentiality procedures and licensing arrangements, to establish and protect our rights to our technology. While we typically enter into confidentiality agreements with our employees, consultants, customers, and vendors in an effort to control access to and distribution of technology, software, documentation and other information, these agreements may not effectively prevent disclosure of confidential information and may not provide an adequate remedy in the event of unauthorized disclosure of confidential information. Despite these precautions, it may be possible for a third-party to copy or otherwise obtain and use our technology without authorization. In addition, others may independently discover trade secrets and proprietary information, and in such cases we could not assert any rights against such party. Policing unauthorized use of our technology is difficult. The steps we take may not prevent misappropriation of the technology we rely on. In addition, effective protection may be unavailable or limited in some jurisdictions outside the United States. Litigation may be necessary in the future to enforce or protect our rights or to determine the validity and scope of the rights of others. That litigation could cause us to incur substantial costs and divert resources away from our daily business, which in turn could adversely affect our business, results of operations and financial condition.

The unlicensed use of our brands by third parties could harm our reputation, cause confusion among our customers or impair our ability to market our services. Accordingly, we have registered numerous trademarks and service marks and have applied for registration of our trademarks and service marks in the United States to establish and protect our brand names as part of our intellectual property strategy. We cannot assure you that our pending or future trademark applications will be approved. Although we anticipate that we would be given an opportunity to respond to any such rejections, we may be unable to overcome any such rejections. In addition, in proceedings before the United States Patent and Trademark Office third parties are given an opportunity to oppose pending trademark applications and seek to cancel registered trademarks. Opposition or cancellation proceedings may be filed against our trademarks, and our trademarks may not survive such proceedings. In the event that our trademarks are successfully challenged, we could be forced to rebrand our services, which could result in loss of brand name recognition. Moreover, successful opposition to our applications might encourage third parties to make additional oppositions or commence trademark infringement proceedings against us, which could be costly and time consuming to defend against. If we decide to take limited or no action to protect our trademarks, our trademark rights may be diluted and subject to challenge or invalidation, which could materially and adversely affect our brand in the marketplace. Certain of the trademarks we may use may become so well known by the public that their use becomes generic and they lose trademark protection. Over the long term, if we are unable to establish name recognition based on our trademark and tradenames, then we may not be able to compete effectively and our business may be adversely affected. Further, we cannot assure you that competitors will not infringe our trademarks or that we will have adequate resource

We are subject to litigation in the ordinary course of business, and uninsured judgments or a rise in insurance premiums may adversely affect our results of operations.

In the ordinary course of business, we are subject to various claims and litigation. Any such claims, regardless of merit, could be time-consuming and expensive to defend and could divert management's attention and resources. In accordance with customary practice, we maintain insurance against some, but not all, of these potential claims. We may elect not to obtain insurance if we believe that the cost of available insurance is excessive relative to the risks presented. The levels of insurance we maintain may not be adequate to fully cover any and all losses or liabilities. Further, we may not be able to maintain insurance at commercially acceptable premium levels or at all. If any significant judgment, claim (or a series of claims) or other event is not fully insured or indemnified against, it could have a material adverse impact on our business, financial condition and results of operations. There can be no assurance as to the actual amount of these liabilities or the timing thereof. We cannot be certain that the outcome of current or future litigation will not have a material adverse impact on our business and results of operations.

We may be liable for the information that content owners or distributors distribute over our network.

The law relating to the liability of private network operators for information carried on or disseminated through their networks remains unsettled. While we disclaim any liability for third-party content in our services agreements, we may become subject to legal claims relating to the content disseminated on our network, even though such content is owned or distributed by our customers or a customer of our customers. For example, lawsuits may be brought against us claiming that material distributed using our network was inaccurate, offensive or violated the law or the rights of others. Claims could also involve matters such as defamation, invasion of privacy and copyright infringement. In addition, the law remains unclear over whether content may be distributed from one jurisdiction, where the content is legal, into another jurisdiction, where it is not. Companies operating private networks have been sued in the past, sometimes successfully, based on the nature of material distributed, even if the content is not owned by the network operator and the network operator has no knowledge of the content or its legality. It is not practical for us to monitor all of the content distributed using our network. We may need to take costly measures to reduce our exposure to these risks or to defend ourselves against such claims, which could adversely affect our results of operations and financial condition.

Third parties may fraudulently use our name to obtain access to customer accounts and other personal information, use our services to commit fraud or steal our services, which could damage our reputation, limit our growth or cause us to incur additional expenses.

Our customers may have been subject to "phishing," which occurs when a third-party calls or sends an email or pop-up message to a customer that claims to be from a business or organization that provides services to the customer. The purpose of the inquiry is typically to encourage the customer to visit a bogus website designed to look like a website operated by the legitimate business or organization or provide information to the operator. At the bogus website, the operator attempts to trick the customer into divulging customer account or other personal information such as credit card information or to introduce viruses through "Trojan horse" programs to the customers' computers. This could result in identity theft from our customers and the unauthorized use of our services. Third parties also have used our communications services to commit fraud. If we are unable to detect and prevent "phishing" and other similar methods, use of our services for fraud and similar activities, our brand reputation and growth may suffer and we may incur additional costs, including costs to increase security, or be required to credit significant amounts to customers.

Third parties also have used our communications services without paying, including by submitting fraudulent credit information and fraudulent credit card information. This has resulted in our incurring the cost of providing the services, including incurring call termination fees, without any corresponding revenue. We have implemented anti-fraud procedures in order to limit the expenses resulting from theft of service. If our procedures are not effective, theft of service could significantly increase our expenses and adversely affect our business, results of operations and financial condition.

If our customers or their end users do not accept the differences between our service and traditional telephone service, they may choose to remain with their current telephone service provider or may choose to return to service provided by traditional network service providers.

Aspects of our services based on VoIP, including our Bandwidth Communications Platform, are not the same as traditional network service providers. Our continued growth is dependent on the adoption of our services by mainstream customers and their end users, so these differences are important. For example:

- Our 911 calling services are different, in significant respects, from the 911 service associated with traditional wireline and wireless telephone
 providers and, in certain cases, with other VoIP providers.
- In the event of a power loss or Internet access interruption experienced by a customer, our service may be interrupted.
- Our customers' end users may experience lower call quality than they are used to from traditional wireline or wireless telephone companies, including static, echoes and delays in transmissions.
- Our customers' end users may not be able to call premium-rate telephone numbers such as 1-900 numbers and 976 numbers.

If customers or customers' end users do not accept the differences between our service and traditional network service providers, they may choose to remain with their current telephone service provider or may choose to return to service provided by traditional network service providers.

We may lose customers if we experience system failures that significantly disrupt the availability and quality of the services that we provide. System failures may also cause interruptions to service delivery and the completion of other corporate functions.

Our operations depend on our ability to limit and mitigate interruptions or degradation in service for customers. Interruptions in service or performance problems, for whatever reason, could undermine our customers' confidence in our services and cause us to lose customers or make it more difficult to attract new ones. Because many of our services are critical to the businesses or daily lives of many of our customers or our customers' end users, any significant interruption or degradation in service also could result in lost profits or other losses to customers. Although our service agreements generally limit our liability for service failures and generally exclude any liability for "consequential" damages such as lost profits, a court might not enforce these limitations on liability, which could expose us to financial loss. We also sometimes provide our customers with committed service levels. If we fail to meet these committed service levels, we could be required to provide service credits or other compensation to our customers, which could adversely affect our results of operations.

The failure of any equipment or facility on our network, including our network operations control centers and network data storage locations, could interrupt customer service and other corporate functions until we complete necessary repairs or install replacement equipment. Our business continuity plans also may be inadequate to address a particular failure that we experience. Delays, errors or network equipment or facility failures could result from natural disasters, disease, accidents, terrorist acts, power losses, security breaches, vandalism or other illegal acts, computer viruses or other causes. These delays, errors or failures could significantly impair our business due to:

- service interruptions;
- exposure to customer liability;
- the inability to install new service;
- the unavailability of employees necessary to provide services;
- the delay in the completion of other corporate functions such as issuing bills and the preparation of financial statements; or
- the need for expensive modifications to our systems and infrastructure.

Defects or errors in our services could diminish demand for our services, harm our business and results of operations and subject us to liability.

Our customers use our services for important aspects of their businesses, and any errors, defects or disruptions to our services and any other performance problems with our services could damage our customers' businesses and, in turn, hurt our brand and reputation. We provide regular updates to our services, which have in the past contained, and may in the future contain, undetected errors, failures, vulnerabilities and bugs when first introduced or released. Real or perceived errors, failures or bugs in our services could result in negative publicity, loss of or delay in market acceptance of our platform, loss of competitive position, lower customer retention or claims by customers for losses sustained by them. In such an event, we may be required, or may choose, for customer relations or other reasons, to expend additional resources in order to help correct the problem. In addition, we may not carry insurance sufficient to compensate us for any losses that may result from claims arising from defects or disruptions in our services. As a result, our brand and reputation could be harmed, and our business, results of operations and financial condition may be adversely affected.

If our 911 services do not function properly, we may be exposed to significant liability from our users.

Certain of our IP telephony offerings, as well as the 911 solutions that we offer are subject to FCC rules governing the delivery of emergency calling services. Similar to other providers of similar IP telephony services, our 911 service are different from those associated with traditional telecommunications services. These differences may lead to an inability to make and complete calls that would not occur for users of traditional telephony services. For example, to provide the emergency calling services required by the FCC's rules to our IP telephony consumers, we may use components of both the wireline and wireless infrastructure in unique ways that can result in failed connections and calls. Access to emergency services call centers provided over the Internet may be adversely affected by power outages and network congestion that may not occur for users of traditional telephony services. Emergency call centers may not be equipped with appropriate hardware or software to accurately process and respond to emergency calls initiated by consumers of our IP telephony services. Users that use our IP telephony services to a fixed address are required to manually update their location information, and failure to do so may result in dispatching of assistance to the wrong location. As a result, we could be subject to enforcement action by the FCC or other entities—possibly exposing us to significant monetary penalties, cease and desist orders, civil liability and other adverse consequences. The FCC's rules also impose other obligations on us, such as properly recording our customers' registered locations. Failure to comply with these requirements may result in FCC enforcement action, potential monetary penalties and other adverse consequences.

The FCC's rules also require that we timely report certain 911 service outages. We recently reported a 911 service outage to the FCC in their automated Network Outage Reporting System on July 25, 2017 related to a 53 minute outage event on June 26, 2017 that may have met FCC reporting thresholds. The FCC may make further inquiries regarding matters related to any reported 911 service outage. Any inquiry could result in FCC enforcement action, potential monetary penalties and other adverse consequences.

Termination of relationships with key suppliers could cause delay and additional costs.

Our business is dependent on third-party suppliers for fiber, computers, software, transmission electronics and related network components as well as providers of network colocation facilities that are integrated into our network, some of which are critical to the operation of our business. If any of these critical relationships is terminated, a supplier either exits or curtails its business as a result of the current economic conditions, a supplier fails to provide critical services or equipment, or the supplier is forced to stop providing services due to legal constraints, such as patent infringement, and we are unable to reach suitable alternative arrangements quickly, we may experience significant additional costs or we may not be able to provide certain services to customers. If that happens, our business, results of operations and financial condition could be materially adversely affected.

Our growth and financial health are subject to a number of economic risks.

The financial markets in the United States have experienced substantial uncertainty during recent years. This uncertainty has included, among other things, extreme volatility in securities prices, drastically reduced liquidity and credit availability, rating downgrades of certain investments and declining values with respect to others. If capital and credit markets continue to experience uncertainty and available funds remain limited, we may not be able to obtain debt or equity financing or to refinance our existing indebtedness on favorable terms or at all, which could affect our strategic operations and our financial performance and force modifications to our operations. These conditions currently have not precluded us from accessing credit markets or financing our operations, but there can be no assurance that financial markets and confidence in major economies will not deteriorate. An extended period of economic deterioration could materially adversely affect our results of operations and financial condition and exacerbate some of the other risk factors contained in this prospectus. For example, our customers might defer or entirely decline purchases of our services due to tighter credit or negative financial news or reduce demand for our services. Our customers also may not be able to obtain adequate credit, which could adversely affect the timeliness of their payments to us or ultimately result in a filing by the customer for protection from creditors under applicable insolvency or bankruptcy laws. If our customers cannot make timely payments to us, our accounts receivable could increase. The demand for, and the prices of, our services also may decline due to the actions of our competitors or otherwise.

Key vendors upon which we rely also could be unwilling or unable to provide us with the materials or services that we need to operate our Bandwidth Communications Platform or otherwise on a timely basis or on terms that we find acceptable. Our financial counterparties, insurance providers or others also may default on their contractual obligations to us. If any of our key vendors fail, we may not be able to replace them without disruptions to, or deterioration of, our services and we also may incur higher costs associated with new vendors. Transitioning to new vendors also may result in the loss of the value of assets associated with our integration of third-party services into our network or service offerings.

Our customer churn rate may increase.

Customer churn occurs when a customer discontinues service with us, whether voluntarily or involuntarily, such as a customer switching to a competitor or going out of business. Changes in the economy, increased competition from other providers, or issues with the quality of service we deliver can impact our customer churn rate. We cannot predict future pricing by our competitors, but we anticipate that price competition will continue. Lower prices offered by our competitors could contribute to an increase in customer churn. We cannot predict the timing, duration or magnitude of any deteriorated economic conditions or its impact on our target of customers. Higher customer churn rates could adversely affect our revenue growth. A sustained and significant growth in the churn rate could have a material adverse effect on our business.

The market prices for certain of our services have decreased in the past and may decrease in the future, resulting in lower revenue than we anticipate.

Market prices for certain of our services have decreased over recent years. These decreases resulted from downward market pressure and other factors including:

- technological changes and network expansions, which have resulted in increased transmission capacity available for sale by us and by our competitors; and
- some of our competitors have been willing to accept smaller operating margins in the short term in an attempt to increase long-term revenue.

To retain customers and revenue, we must sometimes reduce prices in response to market conditions and trends. We cannot predict to what extent we may need to reduce our prices to remain competitive or whether we will be able to sustain future pricing levels as our competitors introduce competing services or similar services at

lower prices. Our ability to meet price competition may depend on our ability to operate at costs equal to or lower than our competitors or potential competitors. As our prices for some of our services decrease, our operating results may suffer unless we are able to either reduce our operating expenses or increase traffic volume from which we can derive additional revenue.

The need to obtain additional IP circuits from other providers increases our costs. In addition, the need to interconnect our network to networks that are controlled by others could increase our costs.

We lease over 150,000 IP circuits from third parties nationwide. We could incur material expenses if we were required to locate alternative IP circuits. We may not be able to obtain reasonable alternative IP circuits if needed. Failure to obtain usage of alternative IP circuits, if necessary, could have a material adverse effect on our ability to carry on business operations. In addition, some of our agreements with other providers require the payment of amounts for services whether or not those services are used. Our reliance on third-party providers may reduce our operating flexibility, ability to make timely service changes and ability to control quality of service.

In the normal course of business, we need to enter into interconnection agreements with many local telephone companies, as well as the owners of networks that our customers desire to access to deliver their services. We are not always able to secure these interconnection agreements on favorable terms. Costs of obtaining service from other communications carriers comprise a significant proportion of the operating expenses of long distance carriers. Changes in regulation, particularly the regulation of telecommunication carriers and local access network owners, could indirectly, but significantly, affect our competitive position. These changes could increase or decrease the costs of providing our services. Further, if problems occur with our third-party providers or local telephone companies, it may cause errors or poor quality communications, and we could encounter difficulties identifying the source of the problem. The occurrence of errors or poor quality communications on our services, whether caused by our platform or a third-party provider, may result in the loss of our existing customers or the delay of adoption of our services by potential customers and may adversely affect our business, results of operations and financial condition.

We depend largely on the continued services of our senior management and other key employees, the loss of any of whom could adversely affect our business, results of operations and financial condition.

Our future performance depends on the continued services and contributions of our senior management and other key employees to execute on our business plan, to develop our platform, to deliver our services to customers, to attract and retain customers and to identify and pursue opportunities. The loss of services of senior management or other key employees could significantly delay or prevent the achievement of our development and strategic objectives. In particular, we depend to a considerable degree on the vision, skills, experience and effort of our Cofounder, Chief Executive Officer and Chairman, David A. Morken. The replacement of any of our senior management personnel would likely involve significant time and costs, and such loss could significantly delay or prevent the achievement of our business objectives. The loss of the services of our senior management or other key employees for any reason could adversely affect our business, results of operations and financial condition.

If we are unable to hire, retain and motivate qualified personnel, our business will suffer.

Our future success depends, in part, on our ability to continue to attract and retain highly skilled personnel. We believe that there is, and will continue to be, intense competition for highly skilled management, technical, sales and other personnel with experience in our industry in the Raleigh, North Carolina area, where our headquarters are located, and in other locations where we maintain offices. We must provide competitive compensation packages and a high-quality work environment to hire, retain and motivate employees. If we are unable to retain and motivate our existing employees and attract qualified personnel to fill key positions, we may be unable to manage our business effectively, including the development, marketing and sale of our services,

which could adversely affect our business, results of operations and financial condition. To the extent we hire personnel from competitors, we also may be subject to allegations that they have been improperly solicited or hired, or that they divulged proprietary or other confidential information.

Volatility in, or lack of performance of, our stock price may also affect our ability to attract and retain key personnel. Many of our key personnel are, or will soon be, vested in a substantial amount of shares of Class A common stock, Class B common stock or stock options. Employees may be more likely to terminate their employment with us if the shares they own or the shares underlying their vested options have significantly appreciated in value relative to the original purchase prices of the shares or the exercise prices of the options, or, conversely, if the exercise prices of the options that they hold are significantly above the trading price of our Class A common stock. If we are unable to retain our employees, our business, results of operations and financial condition could be adversely affected.

Our management team has limited experience managing a public company.

Most members of our management team have limited, if any, experience managing a publicly-traded company, interacting with public company investors and complying with the increasingly complex laws pertaining to public companies. Our management team may not successfully or efficiently manage our transition to being a public company. As a result of being a public company, we will be subject to significant regulatory oversight and reporting obligations under the federal securities laws and the continuous scrutiny of securities analysts and investors. These new obligations and constituents will require significant attention from our senior management and could divert their attention away from the day-to-day management of our business, which could adversely affect our business, results of operations and financial condition.

We could be subject to liability for historic and future sales, use and similar taxes, which could adversely affect our results of operations.

We conduct operations in many tax jurisdictions throughout the United States. In many of these jurisdictions, non-income-based taxes such as sales, use and telecommunications taxes, including those associated with (or potentially associated with) VoIP telephony services or 911 services, are or may be assessed on our operations. The systems and procedures necessary to comply in these jurisdictions are complex to develop and challenging to implement. Additionally, we rely heavily on third parties to provide us with key software and services for compliance. If these third parties cease to provide those services to us for any reason, or fail to perform services accurately and completely, we may not be able to accurately bill, collect or remit applicable non-income-based taxes. Historically, we have not billed or collected certain of these taxes and, in accordance with GAAP, we have recorded a provision for our tax exposure in these jurisdictions when it is both probable that a liability has been incurred and the amount of the exposure can be reasonably estimated. These estimates include several key assumptions including, but not limited to, the taxability of our services, the jurisdictions in which we believe we have nexus, and the sourcing of revenue to those jurisdictions. In the event these jurisdictions challenge our assumptions and analysis, our actual exposure could differ materially from our current estimates.

Taxing authorities also may periodically perform audits to verify compliance and include all periods that remain open under applicable statutes, which customarily range from three to four years. At any point in time, we may undergo audits that could result in significant assessments of past taxes, fines and interest if we were found to be non-compliant. During the course of an audit, a taxing authority may, as a matter of policy, question our interpretation and/or application of their rules in a manner that, if we were not successful in substantiating our position, could potentially result in a significant financial impact to us.

Furthermore, certain jurisdictions in which we do not collect sales, use and similar taxes may assert that such taxes are applicable, which could result in tax assessments, penalties and interest, and we may be required to collect such taxes in the future. Such tax assessments, penalties and interest or future requirements may adversely affect our business, results of operations and financial condition.

We may be subject to significant U.S. federal income tax-related liabilities if certain ownership changes were to occur, and we may determine to forego certain transactions in light of such liabilities as well as the restrictions and obligations imposed by and under the Tax Sharing Agreement.

We may be subject to significant U.S. federal income tax-related liabilities with respect to our prior distribution of all of the issued and outstanding shares of the common stock of Republic Wireless, Inc. ("Republic Wireless"), our former subsidiary, to our stockholders as of and on November 30, 2016 (the "Spin-Off"), if certain ownership changes were to occur. In particular, even if the Spin-Off otherwise qualifies as a tax-free transaction to us and our stockholders under Section 355, Section 368(a)(1)(D) and related provisions of the U.S. Internal Revenue Code of 1986, as amended (the "Code"), it may result in corporate-level taxable gain to us under Section 355(e) of the Code if there is a 50% or greater change in ownership, by vote or value, of shares of our stock or Republic Wireless's stock occurring as part of a plan or series of related transactions that includes the Spin-Off. In addition, pursuant to the Tax Sharing Agreement, dated November 30, 2016, between us and Republic Wireless (the "Tax Sharing Agreement"), we are prohibited from taking or failing to take any action that prevents the Spin-Off from qualifying for tax-free treatment under Section 355, Section 368(a)(1)(D) and related provisions of the Code, and must generally indemnify Republic Wireless for any taxes or losses incurred by Republic Wireless (or its subsidiaries) resulting from the application of Section 355(e) of the Code to the Spin-Off as a result of subsequent actions we take or fail to take. See the section titled "Certain Relationships and Related Party Transactions—Tax Sharing Agreement" for further discussion of the Tax Sharing Agreement.

Any acquisitions or issuances of our stock, including pursuant to this offering, or Republic Wireless's stock within two years after the Spin-Off are generally presumed to be part of a plan for purposes of Section 355(e) of the Code, although we or Republic Wireless may be able to rebut that presumption. In particular, we believe that the issuances pursuant to this offering are not part of a plan for purposes of Section 355(e) of the Code. However, to preserve the tax-free nature of the Spin-Off to us as well as Republic Wireless (and its subsidiaries), we might determine to forego certain other transactions that might otherwise have been advantageous. In particular, we might determine to continue to operate certain of our business operations for the foreseeable future even if a sale or discontinuance of such business might have otherwise been advantageous. Moreover, in light of the requirements of Section 355(e) of the Code, we might determine to forego share repurchases, stock issuances, certain asset dispositions and other strategic transactions for some period of time following this offering.

If our estimates or judgments relating to our critical accounting policies prove to be incorrect, our results of operations could be adversely affected.

The preparation of financial statements in conformity with GAAP requires management to make estimates and assumptions that affect the amounts reported in the consolidated financial statements and accompanying notes. We base our estimates on historical experience and on various other assumptions that we believe to be reasonable under the circumstances, as provided in "Management's Discussion and Analysis of Financial Condition and Results of Operations." The results of these estimates form the basis for making judgments about the carrying values of assets, liabilities and equity, and the amount of revenue and expenses that are not readily apparent from other sources. Significant assumptions and estimates used in preparing our consolidated financial statements include those related to revenue recognition, capitalized internal-use software costs, other non-income taxes, business combination and valuation of goodwill and purchased intangible assets and share-based compensation. Our results of operations may be adversely affected if our assumptions change or if actual circumstances differ from those in our assumptions, which could cause our results of operations to fall below the expectations of securities analysts and investors, resulting in a decline in the trading price of our Class A common stock.

10-K.

If we fail to maintain an effective system of disclosure controls and internal control over financial reporting, our ability to produce timely and accurate financial statements or comply with applicable regulations could be impaired.

As a public company, we will be subject to the reporting requirements of the Exchange Act, the Sarbanes-Oxley Act of 2002 (the "Sarbanes-Oxley Act"), and the rules and regulations of the applicable listing standards of . We expect that the requirements of these rules and regulations will continue to increase our legal, accounting and financial compliance costs, make some activities more difficult, time-consuming and costly and place significant strain on our personnel, systems and resources.

The Sarbanes-Oxley Act requires, among other things, that we maintain effective disclosure controls and procedures and internal control over financial reporting. We are continuing to develop and refine our disclosure controls and other procedures that are designed to ensure that information required to be disclosed by us in the reports that we will file with the SEC is recorded, processed, summarized and reported within the time periods specified in SEC rules and forms and that information required to be disclosed in reports under the Exchange Act is accumulated and communicated to our principal executive and financial officers. We are also continuing to improve our internal control over financial reporting. In order to develop, maintain and improve the effectiveness of our disclosure controls and procedures and internal control over financial reporting, we have expended, and anticipate that we will continue to expend, significant resources, including accounting-related costs and significant management oversight.

Our current controls and any new controls that we develop may become inadequate because of changes in conditions in our business. Further, weaknesses in our disclosure controls and internal control over financial reporting may be discovered in the future. Any failure to develop or maintain effective controls or any difficulties encountered in their implementation or improvement could harm our results of operations or cause us to fail to meet our reporting obligations and may result in a restatement of our consolidated financial statements for prior periods. Any failure to implement and maintain effective internal control over financial reporting could also adversely affect the results of periodic management evaluations and annual independent registered public accounting firm attestation reports regarding the effectiveness of our internal control over financial reporting that we will eventually be required to include in our periodic reports that will be filed with the SEC. Ineffective disclosure controls and procedures and internal control over financial reporting could also cause investors to lose confidence in our reported financial and other information, which would likely have a negative effect on the trading price of our Class A common stock. In addition, if we are unable to continue to meet these requirements, we may not be able to remain listed on

. We are not currently required to comply with the SEC rules that implement Section 404 of the Sarbanes-Oxley Act and are therefore not required to make a formal assessment of the effectiveness of our internal control over financial reporting commencing with our second annual report on Form

Our independent registered public accounting firm is not required to formally attest to the effectiveness of our internal control over financial reporting until after we are no longer an "emerging growth company" as defined in the JOBS Act. At such time, our independent registered public accounting firm may issue a report that is adverse in the event it is not satisfied with the level at which our internal control over financial reporting is documented, designed or operating. Any failure to maintain effective disclosure controls and internal control over financial reporting could have a material and adverse effect on our business, results of operations and financial condition and could cause a decline in the trading price of our Class A common stock.

If our goodwill or intangible assets become impaired, we may be required to record a significant charge to earnings.

We review our intangible assets for impairment when events or changes in circumstances indicate the carrying value may not be recoverable. Goodwill is required to be tested for impairment at least annually. As of

June 30, 2017, we carried a net \$14.9 million of goodwill and intangible assets. An adverse change in market conditions, particularly if such change has the effect of changing one of our critical assumptions or estimates, could result in a change to the estimation of fair value that could result in an impairment charge to our goodwill or intangible assets. Any such charges may adversely affect our results of operations.

We are an "emerging growth company" and we cannot be certain if the reduced disclosure requirements applicable to emerging growth companies will make our Class A common stock less attractive to investors.

We are an "emerging growth company," as defined in the JOBS Act, and we intend to take advantage of certain exemptions from various reporting requirements that are applicable to other public companies that are not "emerging growth companies," including not being required to comply with the auditor attestation requirements of Section 404 of the Sarbanes-Oxley Act, reduced disclosure obligations regarding executive compensation in our periodic reports and proxy statements, and exemptions from the requirements of holding a nonbinding advisory vote on executive compensation and stockholder approval of any golden parachute payments not previously approved. We may take advantage of these exemptions for so long as we are an "emerging growth company," which could be as long as five years following the completion of this offering. We cannot predict if investors will find our Class A common stock less attractive because we will rely on these exemptions. If some investors find our Class A common stock less attractive as a result, there may be a less active trading market for our Class A common stock and the trading price of our Class A common stock may be more volatile.

Earthquakes, hurricanes, fires, floods, power outages, terrorist attacks and other significant events could disrupt our business and ability to serve our clients.

A significant event, such as an earthquake, hurricane, a fire, a flood or a power outage, could have a material adverse effect on our business, results of operations or financial condition. Our IP network is designed to be redundant and to offer seamless backup support in an emergency. While our network is designed to withstand the loss of any one data center at any point in time, the simultaneous failure of multiple data centers could disrupt our ability to serve our clients. Additionally, certain of our capabilities cannot be made redundant feasibly or cost-effectively. Acts of physical or cyber terrorism or other geopolitical unrest also could cause disruptions in our business. The adverse impacts of these risks may increase if our disaster recovery plans prove to be inadequate.

As we have elected to avail ourselves of the JOBS Act extended accounting transition period, our financial statements may not be easily comparable to other companies.

Pursuant to the JOBS Act, as an "emerging growth company," we can elect to avail ourselves of the extended transition period for any new or revised accounting standards that may be issued by the Public Company Accounting Oversight Board or the SEC. We have elected to avail ourselves of such extended transition period, which means that when a standard is issued or revised and it has different application dates for public or private companies, we, as an "emerging growth company," expect to adopt the standard on the timeline for private companies. This may make comparison of our financial statements with other public companies that are not emerging growth companies or emerging growth companies that have opted out of using the extended transition period difficult or impossible because of the potential differences in accounting standards used.

Our financial condition and growth may depend upon the successful integration of acquired businesses. We may not be able to efficiently and effectively integrate acquired operations, and thus may not fully realize the anticipated benefits from such acquisitions.

Achieving the anticipated benefits of any acquisitions depends in part upon whether we can integrate new businesses in an efficient and effective manner. The integration of any acquired businesses involves a number of risks, including, but not limited to:

• demands on management related to any significant increase in size after the acquisition;

- the disruption of ongoing business and the diversion of management's attention from the management of daily operations to management of integration activities;
- failure to fully achieve expected synergies and costs savings;
- unanticipated impediments in the integration of departments, systems, including accounting systems, technologies, books and records and procedures, as well as in maintaining uniform standards, controls, including internal control over financial reporting required by the Sarbanes-Oxley Act, procedures and policies;
- loss of customers or the failure of customers to order incremental services that we expect them to order;
- failure to provision services that are ordered by customers during the integration period;
- higher integration costs than anticipated; and
- difficulties in the assimilation and retention of highly qualified, experienced employees, many of whom may be geographically dispersed.

Successful integration of any acquired businesses or operations will depend on our ability to manage these operations, realize opportunities for revenue growth presented by strengthened service offerings and expanded geographic market coverage, obtain better terms from our vendors due to increased buying power, and eliminate redundant and excess costs to fully realize the expected synergies. Because of difficulties in combining geographically distant operations and systems which may not be fully compatible, we may not be able to achieve the financial strength and growth we anticipate from the acquisitions.

We may not realize our anticipated benefits from our acquisitions, if any, or may be unable to efficiently and effectively integrate acquired operations as planned. If we fail to integrate acquired businesses and operations efficiently and effectively or fail to realize the benefits we anticipate, we would be likely to experience material adverse effects on our business, financial condition, results of operations and future prospects.

Our credit facility contains restrictive and financial covenants that may limit our operating flexibility.

Our credit facility contains certain restrictive covenants that either limit our ability to, or require a mandatory prepayment in the event we, among other things, incur additional indebtedness, issue guarantees, create liens on assets, make certain investments, merge with or acquire other companies, change business locations, pay dividends or make certain other restricted payments, transfer or dispose of assets, enter into transactions with affiliates and enter into various specified transactions. We, therefore, may not be able to engage in any of the foregoing transactions unless we obtain the consent of our lenders or prepay the outstanding amount under our credit facility. Our credit facility also contains certain financial covenants and financial reporting requirements. Our obligations under our credit facility are secured by all of our property, with certain exceptions. We may not be able to generate sufficient cash flow or sales to meet the financial covenants or pay the principal and interest under our credit facility. Furthermore, future working capital, borrowings or equity financing could be unavailable to repay or refinance the amounts outstanding under our credit facility. In the event of a liquidation, all outstanding principal and interest would have to be repaid prior to distribution of assets to unsecured creditors, and the holders of our Class A and Class B common stock would receive a portion of any liquidation proceeds only if all of our creditors, including our lenders, were first repaid in full.

If we are unable to comply with the restrictive and financial covenants in our credit facility, there would be a default under the terms of that agreement, and this could result in an acceleration of payment of funds that have been borrowed.

If we were unable to comply with the restrictive and financial covenants in our credit facility, there would be a default under the terms of that agreement. As a result, any borrowings under other instruments that contain

cross-acceleration or cross default provisions may also be accelerated and become due and payable. If any of these events occur, there can be no assurance that we would be able to make necessary payments to the lenders or that we would be able to find alternative financing. Even if we were able to obtain alternative financing, there can be no assurance that it would be on terms that are acceptable.

Risks Related to Our Initial Public Offering and Ownership of Our Class A Common Stock

An active trading market for our Class A common stock may never develop or be sustained.

We have been approved to list our Class A common stock on under the symbol "". We cannot assure you that an active trading market for our Class A common stock will develop on that exchange or elsewhere or, if developed, that any market will be sustained. Accordingly, we cannot assure you of the likelihood that an active trading market for our Class A common stock will develop or be maintained, the liquidity of any trading market, your ability to sell your shares of our Class A common stock when desired or the prices that you may obtain for your shares.

The trading price of our Class A common stock may be volatile, and you could lose all or part of your investment.

Prior to this offering, there has been no public market for shares of our Class A common stock. The initial public offering price of our Class A common stock will be determined through negotiation between us and the underwriters. This price does not necessarily reflect the price at which investors in the market will be willing to buy and sell shares of our Class A common stock following this offering. In addition, the trading price of our Class A common stock following this offering is likely to be volatile and could be subject to fluctuations in response to various factors, some of which are beyond our control. These fluctuations could cause you to lose all or part of your investment in our Class A common stock since you might be unable to sell your shares at or above the price you paid in this offering. Factors that could cause fluctuations in the trading price of our Class A common stock include the following:

- price and volume fluctuations in the overall stock market from time to time;
- volatility in the trading prices and trading volumes of technology stocks;
- volatility in the trading volumes of our Class A common stock;
- · changes in operating performance and stock market valuations of other technology companies generally, or those in our industry in particular;
- sales of shares of our Class A common stock by us or our stockholders;
- failure of securities analysts to maintain coverage of us, changes in financial estimates by securities analysts who follow our company, or our failure to meet these estimates or the expectations of investors;
- the financial projections we may provide to the public, any changes in those projections or our failure to meet those projections;
- announcements by us or our competitors of new products or services;
- the public's reaction to our press releases, other public announcements and filings with the SEC;
- rumors and market speculation involving us or other companies in our industry;
- actual or anticipated changes in our results of operations or fluctuations in our results of operations;
- actual or anticipated developments in our business, our competitors' businesses or the competitive landscape generally;
- litigation involving us, our industry or both;

- regulatory actions or developments affecting our operations, those of our competitors or our industry more broadly;
- developments or disputes concerning our intellectual property or other proprietary rights;
- announced or completed acquisitions of businesses, products, services or technologies by us or our competitors;
- new laws or regulations or new interpretations of existing laws or regulations applicable to our business;
- changes in accounting standards, policies, guidelines, interpretations or principles;
- any significant change in our management; and
- general economic conditions and slow or negative growth of our markets.

In addition, in the past, securities class action litigation has often been instituted following periods of volatility in the overall market and the market price of a particular company's securities. This litigation, if instituted against us, could result in substantial costs and a diversion of our management's attention and resources.

A substantial portion of the outstanding shares of our Class A and Class B common stock after this offering will be restricted from immediate resale, but may be sold on a stock exchange in the near future. The large number of shares eligible for public sale or subject to rights requiring us to register them for public sale could depress the market price of our Class A common stock.

The market price of our Class A common stock could decline as a result of sales of a large number of shares of our Class A common stock in the market after this offering, and the perception that these sales could occur may also depress the market price of our Class A common stock. Based on shares of our capital stock outstanding as of June 30, 2017, we will have shares of our Class A and Class B common stock outstanding after this offering. Our executive officers, directors and the holders of substantially all of our capital stock and securities convertible into or exchangeable for our capital stock have entered into market standoff agreements with us or have entered or will enter into lock-up agreements with the underwriters under which they have agreed, subject to specific exceptions, not to sell any of our stock for 180 days following the date of this prospectus. We refer to such period as the lock-up period. Due to these agreements and the provisions of our investors' rights agreement described further in the section titled "Description of Capital Stock—Registration Rights," and subject to the provisions of Rule 144 or Rule 701, shares of our Class A and Class B common stock will be available for sale in the public market as follows:

- shares of Class B common stock will be immediately available for sale in the public market, following conversion to Class A common stock;
- beginning on the date of this prospectus, all shares of our Class A common stock sold in this offering will be immediately available for sale in the public market; and
- beginning 181 days after the date of this prospectus, the remainder of the shares of our Class A and Class B common stock will be eligible for sale in the public market from time to time thereafter, subject in some cases to the volume and other restrictions of Rule 144, as described below.

Upon completion of this offering, stockholders owning an aggregate of up to 1,646,933 shares will be entitled, under contracts providing for registration rights, to require us to register shares owned by them for public sale in the United States. In addition, we intend to file a registration statement to register shares reserved for future issuance under our equity compensation plans. Upon effectiveness of that registration statement, subject to the satisfaction of applicable exercise periods and expiration of the market standoff agreements and lock-up agreements referred to above, the shares issued upon exercise of outstanding stock options will be available for immediate resale in the United States in the open market.

Sales of our shares as restrictions end or pursuant to registration rights may make it more difficult for us to sell equity securities in the future at a time and at a price that we deem appropriate. These sales also could cause the trading price of our Class A common stock to fall and make it more difficult for you to sell shares of our Class A common stock.

The dual class structure of our common stock will have the effect of concentrating voting control with those stockholders who held our capital stock prior to the completion of this offering, including our directors, executive officers and significant stockholders who will hold in the aggregate % of the voting power of our capital stock following the completion of this offering. This will limit or preclude your ability to influence corporate matters, including the election of directors, amendments to our organizational documents and any merger, consolidation, sale of all or substantially all of our assets, or other major corporate transaction requiring stockholder approval.

Our Class A common stock, which is the stock we are offering in this offering, has one vote per share, and our Class B common stock has ten votes per share. Following this offering, our directors, executive officers and holders of more than 5% of our common stock, and their respective affiliates, will hold in the aggregate % of the voting power of our capital stock. Because of the ten-to-one voting ratio between our Class B and Class A common stock, the holders of our Class B common stock collectively will continue to control a majority of the combined voting power of our common stock and therefore be able to control all matters submitted to our stockholders for approval until . This concentrated control will limit or preclude your ability to influence corporate matters for the foreseeable future, including the election of directors, amendments to our organizational documents, and any merger, consolidation, sale of all or substantially all of our assets, or other major corporate transaction requiring stockholder approval. In addition, this may prevent or discourage unsolicited acquisition proposals or offers for our capital stock that you may feel are in your best interest as one of our stockholders.

Future transfers by holders of Class B common stock will generally result in those shares converting to Class A common stock, subject to limited exceptions, such as certain transfers effected for estate planning purposes. The conversion of Class B common stock to Class A common stock will have the effect, over time, of increasing the relative voting power of those holders of Class B common stock who retain their shares in the long term. See the section titled "Description of Capital Stock—Anti-Takeover Provisions" for additional information.

We are controlled by David A. Morken, our Cofounder, Chief Executive Officer and Chairman, whose interests may differ from other stockholders.

Following the offering, David A. Morken, our Cofounder, Chief Executive Officer and Chairman, will control % of the combined voting power of our outstanding capital stock (or % if the underwriters exercise their option to purchase additional shares in full). As a result, Mr. Morken or his designees to our Board of Directors will have the ability to control the appointment of our management, the entering into of mergers, sales of substantially all or all of our assets and other extraordinary transactions and influence amendments to our certificate of incorporation and bylaws. So long as Mr. Morken continues to control a majority of the voting power of our outstanding capital stock, he will have the ability to control the vote in any election of directors and will have the ability to prevent any transaction that requires shareholder approval regardless of whether other shareholders believe the transaction is in our best interests. In any of these matters, the interests of Mr. Morken may differ from or conflict with your interests. Moreover, this concentration of ownership may also adversely affect the trading price for our Class A common stock to the extent investors perceive disadvantages in owning stock of a company with a controlling shareholder.

We have elected to take advantage of the "controlled company" exemption to the corporate governance rules for make our Class A common stock less attractive to some investors or otherwise harm our stock price.

-listed companies, which could

Because we qualify as a "controlled company" under the corporate governance rules for —listed companies, we are not required to have a majority of our board of directors be independent, nor are we required to have a compensation committee or an independent nominating function. Accordingly, should the interests of our controlling stockholder differ from those of other stockholders, the other stockholders may not have the same protections afforded to stockholders of companies that are subject to all of the corporate governance rules for —listed companies. Our status as a controlled company could make our Class A common stock less attractive to some investors or otherwise harm our stock price.

If securities or industry analysts do not publish or cease publishing research or reports about us, our business or our market, or if they change their recommendations regarding our Class A common stock adversely, the trading price of our Class A common stock and trading volume could decline.

The trading market for our Class A common stock will be influenced by the research and reports that securities or industry analysts may publish about us, our business, our market or our competitors. If any of the analysts who may cover us change their recommendation regarding our Class A common stock in an adverse manner, or provide more favorable recommendations about our competitors relative to us, the trading price of our Class A common stock would likely decline. If any analyst who may cover us were to cease coverage of our company or fail to regularly publish reports on us, we could lose visibility in the financial markets, which in turn could cause the trading price of our Class A common stock or trading volume to decline.

We may invest or spend the proceeds of this offering in ways with which you may not agree or in ways which may not yield a return.

The net proceeds from the sale of our shares of our Class A common stock by us in this offering may be used for general corporate purposes, including sales and marketing activities, including further expansion of our product development and sales and marketing organizations, repayment of indebtedness, working capital, general and administrative matters and capital expenditures. We also may use a portion of the net proceeds to acquire businesses, products, services or technologies. However, we do not have agreements or commitments for any specific acquisitions at this time. Our management will have considerable discretion in the application of the net proceeds, and you will not have the opportunity, as part of your investment decision, to assess whether the proceeds are being used appropriately. Until the net proceeds are used, they may be placed in investments that do not produce significant income or that may lose value.

Purchasers in this offering will experience immediate and substantial dilution in the book value of their investment.

The initial public offering price of \$ per share of Class A common stock, which is the midpoint of the price range set forth on the cover page of this prospectus, is substantially higher than the net tangible book value per share of our outstanding Class A common stock immediately after this offering. Therefore, if you purchase our Class A common stock in this offering, you will incur immediate dilution of \$ in the net tangible book value per share of Class A common stock from the price you paid. In addition, purchasers who bought shares of Class A common stock from us in this offering will have contributed % of the total consideration paid to us by our stockholders to purchase shares of our common stock, in exchange for acquiring approximately % of the outstanding shares of our capital stock as of , 2017 after giving effect to this offering. The exercise of outstanding stock options and the vesting of restricted stock units will result in further dilution.

Anti-takeover provisions contained in our amended and restated certificate of incorporation and amended and restated bylaws, as well as provisions of Delaware law, could impair a takeover attempt.

Our amended and restated certificate of incorporation, amended and restated bylaws and Delaware law contain or will contain provisions which could have the effect of rendering more difficult, delaying, or preventing an acquisition deemed undesirable by our board of directors. Among other things, our amended and restated certificate of incorporation and amended and restated bylaws will include provisions:

- authorizing "blank check" preferred stock, which could be issued by our board of directors without stockholder approval and may contain voting, liquidation, dividend and other rights superior to our Class A and Class B common stock;
- limiting the liability of, and providing indemnification to, our directors and officers;
- limiting the ability of our stockholders to call and bring business before special meetings;
- providing for a dual class common stock structure in which holders of our Class B common stock have the ability to control the outcome of matters requiring stockholder approval, even if they own significantly less than a majority of the outstanding shares of our Class A and Class B common stock, including the election of directors and significant corporate transactions, such as a merger or other sale of our company or its assets;
- providing that our board of directors will be classified into three classes of directors with staggered three-year terms;
- prohibit stockholder action by written consent, which requires all stockholder actions to be taken at a meeting of our stockholders;
- requiring advance notice of stockholder proposals for business to be conducted at meetings of our stockholders and for nominations of candidates for election to our board of directors; and
- controlling the procedures for the conduct and scheduling of board of directors and stockholder meetings.

These provisions, alone or together, could delay or prevent hostile takeovers and changes in control or changes in our management.

As a Delaware corporation, we are also subject to provisions of Delaware law, including Section 203 of the Delaware General Corporation law, which prevents certain stockholders holding more than 15% of our outstanding common stock from engaging in certain business combinations without approval of the holders of at least two-thirds of our outstanding common stock not held by such 15% or greater stockholder.

Any provision of our amended and restated certificate of incorporation, amended and restated bylaws or Delaware law that has the effect of delaying, preventing or deterring a change in control could limit the opportunity for our stockholders to receive a premium for their shares of our Class A common stock and could also affect the price that some investors are willing to pay for our Class A common stock.

We may need additional capital in the future and such capital may be limited or unavailable. Failure to raise capital when needed could prevent us from growing in accordance with our plans.

We may require more capital in the future from equity or debt financings to fund our operations, finance investments in equipment and infrastructure, acquire complementary businesses and technologies, and respond to competitive pressures and potential strategic opportunities. If we are required to raise additional funds through further issuances of equity or other securities convertible into equity, our existing stockholders could suffer significant dilution, and any new shares we issue could have rights, preferences or privileges senior to those of the holders of our Class A common stock. The additional capital we may seek may not be available on favorable

terms or at all. In addition, our credit facility limits our ability to incur additional indebtedness under certain circumstances. If we are unable to obtain capital on favorable terms or at all, we may have to reduce our operations or forego opportunities, and this may have a material adverse effect on our business, financial condition and results of operations.

We do not intend to pay dividends for the foreseeable future.

We have never declared or paid any cash dividends on our Class A common stock and do not intend to pay any cash dividends in the foreseeable future. We anticipate that we will retain all of our future earnings for use in the development of our business and for general corporate purposes. Any determination to pay dividends in the future will be at the discretion of our board of directors. In addition, the terms of our credit facility contain restrictions on our ability to declare and pay cash dividends on our capital stock. Accordingly, investors must rely on sales of their Class A common stock after price appreciation, which may never occur, as the only way to realize any future gains on their investments.

If a large number of shares of our Class A common stock is sold in the public market, the sales could reduce the trading price of our Class A common stock and impede our ability to raise future capital.

We cannot predict what effect, if any, future issuances by us of our Class A common stock will have on the market price of our Class A common stock. In addition, shares of our Class A common stock that we issue in connection with an acquisition may not be subject to resale restrictions. The market price of our Class A common stock could drop significantly if certain large holders of our Class A common stock, or recipients of our Class A common stock in connection with an acquisition, sell all or a significant portion of their shares of Class A common stock or are perceived by the market as intending to sell these shares other than in an orderly manner. In addition, these sales could impair our ability to raise capital through the sale of additional Class A common stock in the capital markets.

SPECIAL NOTE REGARDING FORWARD-LOOKING STATEMENTS

This prospectus, including the sections entitled "Prospectus Summary," "Risk Factors," "Use of Proceeds," "Management's Discussion and Analysis of Financial Condition and Results of Operations" and "Business," contains forward-looking statements. In some cases you can identify these statements by forward-looking words such as "believe," "may," "will," "estimate," "continue," "anticipate," "intend," "could," "would," "project," "plan," "expect" or the negative or plural of these words or similar expressions. These forward-looking statements include, but are not limited to, statements concerning the following:

- The market in which we participate is highly competitive, and if we do not compete effectively, our business, results of operations and financial condition could be harmed.
- If we are unable to attract new customers in a cost-effective manner, then our business, results of operations and financial condition would be adversely affected.
- The market for some of our services is new and unproven, may decline or experience limited growth and is dependent in part on developers continuing to adopt our platform and use our services.
- If we do not develop enhancements to our services and introduce new services that achieve market acceptance, our business, results of operations
 and financial condition could be adversely affected.
- We have experienced rapid growth and expect our growth to continue, and if we fail to effectively manage our growth, then our business, results of operations and financial condition could be adversely affected.
- If we are not able to maintain and enhance our brand and increase market awareness of our company and services, then our business, results of operations and financial condition may be adversely affected.
- The communications industry faces significant regulatory uncertainties and the resolution of these uncertainties could harm our business, results
 of operations and financial condition.
- The trading price of our Class A common stock may be volatile, and you could lose all or part of your investment.
- The dual class structure of our common stock will have the effect of concentrating voting control with those stockholders who held our capital stock prior to the completion of this offering, including our directors, executive officers and significant stockholders who will hold in the aggregate % of the voting power of our capital stock following the completion of this offering. This will limit or preclude your ability to influence corporate matters, including the election of directors, amendments to our organizational documents and any merger, consolidation, sale of all or substantially all of our assets, or other major corporate transaction requiring stockholder approval.
- Other risk factors included under "Risk Factors" in this prospectus.

These forward-looking statements are subject to a number of risks, uncertainties and assumptions, including those described in "Risk Factors." Moreover, we operate in a very competitive and rapidly changing environment. New risks emerge from time to time. It is not possible for our management to predict all risks, nor can we assess the impact of all factors on our business or the extent to which any factor, or combination of factors, may cause actual results to differ materially from those contained in any forward-looking statements we may make. In light of these risks, uncertainties and assumptions, the forward-looking events and circumstances discussed in this prospectus may not occur and actual results could differ materially and adversely from those anticipated or implied in the forward-looking statements.

You should not rely upon forward-looking statements as predictions of future events. Although we believe that the expectations reflected in the forward-looking statements are reasonable, we cannot guarantee that the future results, levels of activity, performance or events and circumstances reflected in the forward-looking statements will be achieved or occur. Moreover, except as required by law, neither we nor any other person

assumes responsibility for the accuracy and completeness of the forward-looking statements. We undertake no obligation to update publicly any forward-looking statements for any reason after the date of this prospectus to conform these statements to actual results or to changes in our expectations.

You should read this prospectus and the documents that we reference in this prospectus and have filed with the SEC as exhibits to the registration statement of which this prospectus is a part with the understanding that our actual future results, levels of activity, performance and events and circumstances may be materially different from what we expect.

USE OF PROCEEDS

We estimate that the net proceeds to us from the sale of the shares of our Class A common stock offered by us will be approximately \$\) million, based upon the initial public offering price of \$\) per share, which is the midpoint of the price range set forth on the cover page of this prospectus, after deducting underwriting discounts and commissions and estimated offering expenses payable by us. If the underwriters' over-allotment option to purchase additional shares in this offering is exercised in full, we estimate that our net proceeds will be approximately \$\) million, after deducting underwriting discounts and commissions and estimated offering expenses payable by us.

Each \$1.00 increase (decrease) in the assumed initial public offering price of \$ per share would increase (decrease) the net proceeds that we receive from this offering by approximately \$ million, assuming that the number of shares offered by us, as set forth on the cover page of this prospectus, remains the same and after deducting the estimated underwriting discount and estimated offering expenses payable by us. Similarly, each increase (decrease) of 1,000,000 shares in the number of shares of Class A common stock offered by us would increase (decrease) the net proceeds that we receive from this offering by approximately \$ million, assuming the assumed initial public offering price remains the same and after deducting the estimated underwriting discount and estimated offering expenses payable by us.

The principal purposes of this offering are to increase our capitalization and financial flexibility. As of the date of this prospectus, we cannot specify with certainty all of the particular uses for the net proceeds to us of this offering. However, we currently intend to use the net proceeds to us from this offering primarily for general corporate purposes, including sales and marketing activities, including further expansion of our product development and sales and marketing organizations, repayment of indebtedness, working capital, general and administrative matters and capital expenditures. We may also use a portion of the net proceeds for the acquisition of, or investment in, technologies, solutions or businesses that complement our business, although we have no present commitments or agreements to enter into any acquisitions or investments. We will have broad discretion over the uses of the net proceeds in this offering. Pending these uses, we intend to invest the net proceeds from this offering in short-term, investment-grade interest-bearing securities such as money market funds, certificates of deposit, commercial paper and guaranteed obligations of the U.S. government.

KeyBanc Capital Markets Inc. and certain of its affiliates are lenders and/or agents under our credit facility and, to the extent proceeds from this offering are used to repay amounts outstanding thereunder, will receive a portion of the net proceeds from this offering in connection with the repayment of our credit facility. Interest for borrowings under our credit facility are determined by reference to (a) the highest of (i) the London interbank offered rate for loans in Eurodollars for a period of one month plus 1.00%, (ii) the Federal Funds Effective Rate plus 0.50% or (iii) the interest rate established by the Administrative Agent as the Administrative Agent's prime rate plus (b) an applicable margin, which ranges from 1.25% to 1.75% per annum based on a leverage ratio. As of June 30, 2017, we had \$41.5 million of outstanding indebtedness under our credit facility, consisting of \$39.0 million outstanding under our term loan facility and \$2.5 million outstanding under our revolving credit facility. Beginning on March 31, 2017, the term loan is payable in consecutive equal quarterly installments with the balance payable in full on November 3, 2021. See Note 7 to our consolidated financial statements included elsewhere in this prospectus for further details. The outstanding indebtedness under our credit facility was incurred for general corporate purposes and to repay existing indebtedness.

DIVIDEND POLICY

We have never declared or paid, and do not anticipate declaring or paying, any cash dividends on our capital stock. Any future determination as to the declaration and payment of dividends, if any, will be at the discretion of our board of directors and will depend on a number of factors, including our financial condition, operating results, contractual restrictions, capital requirements, business prospects and other factors our board of directors may deem relevant. In addition, the terms of our credit facility contain restrictions on our ability to declare and pay cash dividends on our capital stock.

CAPITALIZATION

The following table shows our cash and cash equivalents and our capitalization as of June 30, 2017 on:

- · an actual basis;
- a pro forma basis, giving effect to the Pre-IPO Reorganization; and
- a pro forma as adjusted basis, giving effect to the pro forma adjustments set forth above, our receipt of the net proceeds from our sale of shares of Class A common stock in this offering at an assumed initial public offering price of \$ per share, which is the midpoint of the price range set forth on the cover page of this prospectus, after deducting estimated underwriting discounts and commissions and estimated offering expenses payable by us and the use of proceeds to repay existing indebtedness.

You should read this table together with our consolidated financial statements and related notes, and the sections titled "Selected Consolidated Financial and Other Data" and "Management's Discussion and Analysis of Financial Condition and Results of Operations" that are included elsewhere in this prospectus.

	A	s of June 30, 20)17
	Actual	Pro Forma	Pro Forma as Adjusted
	(In thou	sands, except s	hare and
Cash and cash equivalents	\$ 5,679	share informat	tion) \$
Total debt	41,500		<u> </u>
Redeemable convertible preferred stock:	41,500		
Series A preferred stock; \$0.001 par value; 1,200,000 shares authorized; 710,000 shares issued and			
outstanding; no shares authorized, issued and outstanding, pro forma and pro forma as adjusted	21,818		
Stockholders' deficit:			
Old Class A common stock, \$0.001 par value; 8,000,000 shares authorized; 4,716,568 shares issued and			
outstanding, actual; no shares authorized, issued or outstanding, pro forma and pro forma as adjusted	5		
Old Class B common stock, \$0.001 par value, 1,336,510 shares authorized; 13,936 shares issued and			
outstanding, actual; no shares authorized, issued or outstanding, pro forma and pro forma as adjusted	_		
Class A common stock, \$0.001 par value; no shares authorized or issued, actual; shares authorized			
and shares issued and outstanding pro forma; shares authorized and shares issued			
and outstanding pro forma as adjusted			
Class B common stock, \$0.001 par value; no shares authorized or issued, actual; shares authorized			
and shares issued and outstanding, pro forma; shares authorized and shares issued			
and outstanding, pro forma as adjusted			
Additional paid-in capital	9,962		
Accumulated deficit	(26,806)		
Total stockholders' deficit	(16,839)		
Total capitalization	\$ 46,479	\$	\$

DILUTION

If you invest in our Class A common stock in this offering, your ownership interest will be immediately diluted to the extent of the difference between the initial public offering price per share of our Class A common stock and the pro forma as adjusted net tangible book value per share of our Class A common stock after this offering. Dilution results from the fact that the per share offering price of the Class A common stock is substantially in excess of the book value per share of our Class A common stock after this offering. Our pro forma net tangible book value as of June 30, 2017 was \$ million, or \$ per share of our Class A common stock. Pro forma net tangible book value per share represents our total tangible assets reduced by the amount of our total liabilities, divided by the total number of shares of our Class A common stock outstanding after giving effect to (i) the filing and effectiveness of our amended and restated certificate of incorporation and the effectiveness of our amended and restated bylaws, each of which will occur immediately prior to the completion of this offering and (ii) the automatic conversion of all outstanding shares of our convertible preferred stock into shares of Class B common stock immediately prior to the completion of this offering.

After giving effect to the sale of shares of Class A common stock that we are offering at an assumed initial public offering price of \$ per share, which is the midpoint of the range listed on the cover page of this prospectus, and after deducting the estimated underwriting discount and estimated offering expenses payable by us, our pro forma as adjusted net tangible book value as of June 30, 2017 would have been \$ million, or \$ per share of Class A common stock. This amount represents an immediate increase in pro forma net tangible book value of \$ per share of Class A common stock to our existing stockholders before this offering and an immediate dilution in pro forma net tangible book value of \$ per share of Class A common stock to new investors purchasing shares of Class A common stock in this offering. We determine dilution by subtracting the pro forma as adjusted net tangible book value per share of Class A common stock after this offering from the amount of cash that a new investor paid for a share of Class A common stock. The following table illustrates this dilution, assuming the underwriters do not exercise their option to purchase additional shares of Class A common stock:

Assumed initial public offering price per share of Class A common stock	\$
Pro forma net tangible book value per share of Class A common stock as of June 30, 2017	\$
Increase in pro forma net tangible book value per share of Class A common stock attributable to new investors in this offering	
Pro forma as adjusted net tangible book value per share of Class A common stock immediately after this offering	
Dilution in pro forma net tangible book value per share of Class A common stock to new investors in this offering	\$

A \$1.00 increase or decrease in the assumed initial public offering price of \$ per share of Class A common stock, which is the midpoint of the range listed on the cover page of this prospectus, would increase or decrease the pro forma as adjusted net tangible book value per share of Class A common stock after this offering by approximately \$, and dilution in pro forma as adjusted net tangible book value per share of Class A common stock to new investors by approximately \$, assuming that the number of shares of Class A common stock offered by us, as set forth on the cover page of this prospectus, remains the same and after deducting the estimated underwriting discount and estimated offering expenses payable by us. Similarly, each increase or decrease of 1,000,000 shares of Class A common stock in the number of shares offered by us would increase or decrease, as applicable, our pro forma as adjusted net tangible book value by \$ per share of Class A common stock and increase or decrease, as applicable, the dilution to new investors by \$ per share of Class A common stock, assuming the assumed initial public offering price remains the same, and after deducting the estimated underwriting discount and estimated offering expenses payable by us.

The following table summarizes, on a pro forma basis as of June 30, 2017, the differences between the number of shares of Class A common stock purchased from us, the total consideration paid to us in cash and the average price per share that existing owners and new investors paid. The calculation below is based on an assumed initial public offering price of \$\text{ per share of Class A common stock, which is the midpoint of the range listed on the cover page of this prospectus, before deducting the estimated underwriting discount and estimated offering expenses payable by us.

	Shares of Class A Common Stock Purchased		Total Con	sideration	Average Price Per Share of Class A
	Number	Percent	Amount	Percent	Common Stock
Existing stockholders		%	\$	%	\$
New investors					
Total		100.0%	\$	100.0%	

The foregoing tables and calculations are based on the number of shares of our Class A common stock outstanding as of June 30, 2017 after giving effect to the Pre-IPO Reorganization, and excludes:

- 1,294,969 shares of our Class A common stock issuable upon the exercise of outstanding options as of June 30, 2017 at a weighted-average exercise price of \$16.75 per share;
- 146,985 shares of our Class B common stock issuable upon the exercise of outstanding options as of June 30, 2017 at a weighted-average exercise price of \$14.36 per share;
- 0 shares of our Class B common stock reserved for future issuance under our 2001 Stock Option Plan, 27,605 shares of our Class A common stock reserved for future grant or issuance under our 2010 Equity Compensation Plan and shares of our Class A common stock reserved for future grant or issuance under our 2017 Equity Compensation Plan; and
- 25,877 shares of our Class B common stock issuable upon the exercise of outstanding warrants as of June 30, 2017 at a weighted-average exercise price of \$5.76 per share.

To the extent any of these outstanding options or warrants are exercised, there will be further dilution to new investors. To the extent all of such outstanding options and warrants had been exercised as of June 30, 2017, the pro forma as adjusted net tangible book value per share of Class A common stock after this offering would be \$, and total dilution per share of Class A common stock to new investors would be \$

Except as otherwise indicated, the above discussion and tables assume no exercise of the underwriters' option to purchase additional shares of our Class A common stock from us. If the underwriters' option to purchase additional shares of our Class A common stock were exercised in full, our existing stockholders would own % and our new investors would own % of the total number of shares of our Class A common stock outstanding upon completion of this offering.

SELECTED CONSOLIDATED FINANCIAL AND OTHER DATA

The following selected consolidated financial data should be read in conjunction with "Management's Discussion and Analysis of Financial Condition and Results of Operations" and the consolidated financial statements and related notes included within this prospectus. The consolidated statements of operations data for the years ended December 31, 2015 and 2016 and the consolidated balance sheets as of December 31, 2015 and 2016, are derived from our audited consolidated financial statements included elsewhere in this prospectus. The consolidated statements of operations data for the six months ended June 30, 2016 and 2017 and the consolidated balance sheet data as of June 30, 2017, are derived from our unaudited consolidated financial statements included elsewhere in this prospectus. We have prepared the unaudited consolidated financial statements on the same basis as the audited consolidated financial statements and have included all adjustments, consisting only of normal recurring adjustments that, in our opinion, are necessary to state fairly the financial information set forth in those statements. Our historical results are not necessarily indicative of our future results, and the results of operations for the six months ended June 30, 2016, are not necessarily indicative of the results to be expected for the full year or any other period. The selected consolidated financial data in this section are not intended to replace our consolidated financial statements and the related notes, and are qualified in their entirety by the consolidated financial statements and related notes included elsewhere in this prospectus.

		Year ended December 31,		onths June 30,
	2015	2016	2016	2017
Consolidated Statements of Operations Data:	(In tho	usands, except share	and per share amo	unts)
Revenue:				
CPaaS revenue	\$101,502	\$117,078	\$56,651	\$63,194
Other revenue	36,299	35,057	18,118	15,957
Total revenue	137,801	152,135	74,769	79,151
Cost of revenue:	,	,	,	,
CPaaS cost of revenue	64,760	71,218	35,379	37,147
Other cost of revenue	14,482	14,000	7,283	6,713
Total cost of revenue	79,242	85,218	42,662	43,860
Gross profit	58,559	66,917	32,107	35,291
Operating expenses:				
Research and development	7,375	8,520	3,767	5,091
Sales and marketing	8,620	9,294	4,458	4,971
General and administrative	34,602	33,859	15,672	15,894
Total operating expenses	50,597	51,673	23,897	25,956
Operating income	7,962	15,244	8,210	9,335
Other expense:				
Interest expense, net	(589)	(908)	(369)	(859)
Change in fair value of shareholders' anti-dilutive arrangement				(553)
Total other expense	(589)	(908)	(369)	(1,412)
Income from continuing operations before income taxes	7,373	14,336	7,841	7,923
Income tax (provision) benefit	(408)	11,094	(269)	(2,987)
Income from continuing operations	6,965	25,430	7,572	4,936
Loss from discontinued operations, net of income taxes	(13,665)	(3,072)	(3,011)	
Net (loss) income	\$ (6,700)	\$ 22,358	\$ 4,561	\$ 4,936
Income from continuing operations attributable to common shareholders	\$ 6,034	\$ 22,075	\$ 6,565	\$ 4,291

	Year Decem	ended ber 31,	Six months ended June 30,			
	2015	2016	2016	2017		
		(In thousands, except sha	re and per share amounts)		
Income from continuing operations attributable to participating securities	931	3,355	1,007	645		
Net income from continuing operations per share attributable to common stockholders, basic	\$ 1.31	\$ 4.73	\$ 1.42	\$ 0.91		
Weighted-average shares used in computing net income from continuing per share attributable to common stockholders, basic	4,599,518	4,671,427	4,632,313	4,722,647		
Net income from continuing operations per share attributable to common stockholders, diluted	\$ 1.21	\$ 4.29	\$ 1.28	\$ 0.83		
Weighted-average shares used in computing net income from continuing per share attributable to common stockholders, diluted	4,983,138	5,144,553	5,127,814	5,190,879		

	As of Dece	As of December 31,		As of June 30,	
	2015	2015 2016		2017	
		(In thousands)			
Consolidated Balance Sheets Data:					
Cash and cash equivalents	\$ 10,059	\$ 6,788	\$	5,679	
Working capital	(26,972)	(2,427)		4,449	
Property and equipment, net	10,257	11,180		11,562	
Total assets	63,146	69,973		68,238	
Total stockholders' deficit	(19,074)	(22,374)		(16,839)	

MANAGEMENT'S DISCUSSION AND ANALYSIS OF FINANCIAL CONDITION AND RESULTS OF OPERATIONS

You should read the following discussion and analysis of our financial condition and results of operations together with the consolidated financial statements and related notes that are included elsewhere in this prospectus. This discussion contains forward-looking statements based upon current plans, expectations and beliefs that involve risks and uncertainties. Our actual results may differ materially from those anticipated in these forward-looking statements as a result of various factors, including those set forth under "Risk Factors" and in other parts of this prospectus. Our fiscal year ends on December 31.

Overview

We are the leading cloud-based communications platform for enterprises. Our solutions include a broad range of software APIs for voice and text functionality and our owned and managed, purpose-built IP voice network, one of the largest in the nation. Our sophisticated and easy-to-use software APIs allow enterprises to enhance their products and services by incorporating advanced voice and text capabilities. Companies use our platform to more frequently and seamlessly connect with their end users, add voice calling capabilities to residential IoT devices, offer end users new mobile application experiences and improve employee productivity, among other use cases. By owning and operating a capital-efficient, purpose-built IP voice network, we are able to offer advanced monitoring, reporting and analytics, superior customer service, dedicated operating teams, personalized support, and flexible cost structures. Over the last ten years, we have pioneered the CPaaS space through our innovation-rich culture and focus on empowering enterprises with end-to-end communications solutions.

Our voice software APIs allow enterprises to make and receive phone calls and create advanced voice experiences. Integration with our purpose-built IP voice network ensures enterprise-grade functionality and secure, high-quality connections. Our messaging software APIs provide enterprises with advanced tools to connect with end users via messaging. Our customers also use our solutions to enable 911 response capabilities, real-time provisioning and activation of phone numbers and toll-free number messaging.

We are the only CPaaS provider in the industry with our own nationwide IP voice network, which we have purpose-built for our platform. Our network is capital-efficient and custom-built to support the applications and experiences that make a difference in the way enterprises communicate. Since a communications platform is only as strong as the network that backs it, we believe our network provides a significant competitive advantage in the control, quality, pricing power and scalability of our offering. We are able to control the quality and provide the support our customers expect, as well as efficiently meet scalability and cost requirements.

Segments

Our business is organized into two segments:

CPaaS Segment. Our CPaaS segment includes our software-powered platform, which empowers customers with highly sophisticated yet easy-to-use software APIs to customize and scale their communications solutions rapidly and securely in a seamless manner. We define and calculate our CPaaS business as all voice and text communications services we provide customers through our software API or web-based user interfaces and our IP voice network infrastructure. For the years ended December 31, 2015 and 2016 and the six months ended June 30, 2016 and 2017, CPaaS revenue accounted for 74%, 77%, 76% and 80% of our total revenue, respectively.

Other Segment. Our Other segment consists of all revenue other than that generated from our CPaaS segment. This includes our legacy services—SIP trunking, data resale and hosted voice—which require limited resources to operate and minimal to no expected investment in the future. Our Other segment also includes revenue from the carrier access billing system, SMS registration fees and other miscellaneous product lines, which we expect will continue to generate revenue even as our legacy services revenue declines.

Factors Affecting Our Performance

Our financial performance will be affected by our ability to grow our business, as well as the impact of seasonality from period-to-period. We believe that the growth of our business and our future success are dependent upon a number of factors, including our ability to acquire new CPaaS customers, grow our existing CPaaS customer base and make investments for growth and scale. While each of these areas presents significant opportunities for us, they also pose important challenges that we must successfully address in order to sustain the growth of our business and improve our results of operations. Our future growth and profitability will depend upon many variables, including the success of our growth strategies and the timing and size of investments and expenditures that we choose to undertake, as well as market growth and other factors that are not within our control. We expect to use the proceeds from this offering to fund these growth strategies and to continue to expand our business.

Acquiring New CPaaS Customers

We believe that the shift from legacy communications solutions to a modern software-driven cloud-based communications platform is in its early stages. We intend to target our CPaaS solutions to large enterprises and fast-growing businesses that want to leverage our platform as a part of their service offering by continuing to invest in expanding our sales organization. We target these enterprises because they capture a substantial part of the demand for advanced communications capabilities in the United States and we believe these enterprises are likely to realize the greatest value from our enterprise-grade platform. We are also committed to supporting our expanded sales team with more robust marketing programs to improve our brand awareness.

Our business and results of operations will depend on our ability to continue to add new enterprises as CPaaS customers. In some instances, we may acquire enterprise customers that may scale their usage of our platform rapidly and may cause fluctuations in our results of operations and financial metrics and make forecasting our future results of operations and financial metrics more difficult.

Expanding Penetration Within Our Existing CPaaS Customer Base

Our CPaaS customers often start with small deployments on our platform and then expand their usage significantly as they derive value from using our platform. Our business and results of operations will depend on our ability to expand our existing customers' use of our platform services. We believe that there is a significant opportunity to drive additional sales to existing customers, and expect to invest in sales, marketing and customer support to achieve additional revenue growth from existing customers.

Investments in Future Growth

We believe that we are only beginning to penetrate our market opportunity with large enterprises, and we intend to continue to invest to grow our customer base. We expect to continue to make significant investments in R&D activities, including by further developing our platform features to support new use cases. We also plan to continue to invest in operational and administrative functions to support our expected growth and our transition to a public company.

Investments for Scale

As our business grows, we plan to continue to invest in our IP voice network and platform optimization efforts. Ultimately, we expect to realize cost savings through economies of scale, but we may incur costs during phases of expansion and optimization. Historically, we have made minimal investments to maintain our network and platform. The majority of our investments for scale have been success-based capital expenditures fueled by customer demand, and we expect this to continue in the future.

Seasonality

Although we have not historically experienced significant seasonality with respect to our revenue throughout the year, we have seen seasonality related to the usage-based revenue from our enterprise customers. Usage from our customers is affected by the number of business days in a month. Traditionally, seasonality in the fourth quarter results in lower usage revenue due to the amount of business days and number of holidays in November and December. To the extent we experience this seasonality, it may cause fluctuations in our results of operations and financial metrics.

Key Performance Indicators

We monitor the following KPIs to help us evaluate our business, identify trends affecting our business, formulate business plans, and make strategic decisions. We believe the following KPIs are useful in evaluating our business:

		Year ended December 31,		s ended 30,	
	2015	2015 2016		2017	
		(Dollars in thousands)			
Number of active CPaaS customer accounts (as of balance sheet date)	704	798	756	865	
Dollar-based net retention rate	117%	113%	112%	107%	
Adjusted EBITDA	\$18,912	\$23,470	\$12,269	\$12,655	
Free cash flow	\$13,549	\$10,881	\$ 7,185	\$ 2,285	

Number of Active CPaaS Customer Accounts

We believe that the number of active CPaaS customer accounts is an important indicator of the growth of our business, the market acceptance of our platform and our future revenue trends. We define an active CPaaS customer account at the end of any period as an individual account, as identified by a unique account identifier, for which we have recognized at least \$100 of revenue in the last month of the period. We believe that the use of our platform by active CPaaS customer accounts at or above the \$100 per month threshold is a stronger indicator of potential future engagement than trial usage of our platform at levels below \$100 per month. A single organization may constitute multiple unique active CPaaS customer accounts if it has multiple unique account identifiers, each of which is treated as a separate active CPaaS customer account. Customers who pay after using our platform and customers that have credit balances are included in the number of active CPaaS customer accounts. Customers from our Other segment are excluded in the number of active CPaaS customer accounts, unless they are also CPaaS customers. In each of the years ended December 31, 2015 and 2016 and the six months ended June 30, 2017, revenue from active CPaaS customer accounts represented approximately 99% of total CPaaS revenue.

Dollar-based Net Retention Rate

Our ability to drive growth and generate incremental revenue depends, in part, on our ability to maintain and grow our relationships with our existing customers that generate CPaaS revenue and seek to increase their use of our platform. We track our performance in this area by measuring the dollar-based net retention rate for our customers who generate CPaaS revenue. Our dollar-based net retention rate compares the CPaaS revenue from customers in a quarter to the same quarter in the prior year. To calculate the dollar-based net retention rate, we first identify the cohort of customers that generate CPaaS revenue and that were customers in the same quarter of the prior year. The dollar-based net retention rate is obtained by dividing the CPaaS revenue generated from that cohort in a quarter, by the CPaaS revenue generated from that same cohort in the corresponding quarter in the prior year. When we calculate dollar-based net retention rate for periods longer than one quarter, we use the average of the quarterly dollar-based net retention rates for the quarters in such period.

Our dollar-based net retention rate increases when such customers increase usage of a product, extend usage of a product to new applications or adopt a new product. Our dollar-based net retention rate decreases when such customers cease or reduce usage of a product or when we lower prices on our solutions. As our customers grow their business and extend the use of our platform, they sometimes create multiple customer accounts with us for operational or other reasons. As such, when we identify a significant customer organization (defined as a single customer organization generating more than 1% of CPaaS revenue in a quarterly reporting period) that has created a new CPaaS customer, this new customer is tied to, and CPaaS revenue from this new customer is included with, the original CPaaS customer for the purposes of calculating this metric. For the six months ended June 30, 2017, our dollar-based net retention rate was 107%, compared to 112% in the same period in 2016. The largest driver of this decrease was a strategic decision by our company to no longer service a particular customer. For the year ended December 31, 2016, our dollar-based net retention rate was 113%, compared to 117% for the year ended December 31, 2015. This decrease was driven by the decision to lower pricing in exchange for contract extensions with certain of our key customers.

Non-GAAP Financial Measures

We use adjusted EBITDA and free cash flow for financial and operational decision making and as a means to evaluate period-to-period differences in our performance. Adjusted EBITDA and free cash flow are non-GAAP financial measures, which we believe are useful for investors in evaluating our overall financial performance. We believe these measures provide useful information about operating results, enhance the overall understanding of past financial performance and future prospects and allow for greater transparency with respect to key performance indicators used by management in its financial and operational decision making. For a reconciliation of each of the non-GAAP financial measures described below, see "—Reconciliation of Non-GAAP Financial Measures."

Adjusted EBITDA

We define adjusted EBITDA as net earnings or losses from continuing operations, adjusted to reflect the addition or elimination of certain income statement items including, but not limited to:

- income tax expense (benefit);
- interest expense, net;
- depreciation and amortization expense;
- stock-based compensation expense;
- impairment of intangible assets;
- loss (gain) from disposal of property and equipment; and
- change in fair value of financial instruments, including any change in shareholders' anti-dilutive arrangements.

Adjusted EBITDA is a key measure used by management to understand and evaluate our core operating performance and trends, to generate future operating plans and to make strategic decisions regarding the allocation of capital. In particular, the exclusion of certain expenses in calculating adjusted EBITDA facilitates comparisons of our operating performance on a period-to-period basis.

Free Cash Flow

Free cash flow represents net cash provided by (used in) operating activities from continuing operations less capital expenditures. We believe that free cash flow is a useful indicator of liquidity and provides information to management and investors about the amount of cash generated from our core operations that can be used for investing in our business.

Acquisitions and Dispositions

Republic Wireless

On April 20, 2015, we created a wholly owned subsidiary, Republic Wireless, Inc., which was incorporated in Delaware. On November 30, 2016, we completed a pro-rata distribution of the common stock of Republic Wireless to our shareholders of record in a tax-free spin-off. In connection with the Spin-Off, we entered into a number of services agreements with Republic Wireless (the "Transition Services Agreements"). See "Certain Relationships and Related Party Transactions—Transactions with Republic Wireless."

Dash

On February 22, 2011, we acquired substantially all of the assets of Dash Carrier Services, LLC and related entities, together a provider of 911 services, for total consideration of \$21.1 million. We used substantially all of the proceeds of our only institutional equity financing to finance the acquisition. In connection with the acquisition, we recorded \$6.9 million of goodwill.

Key Components of Statements of Operations

Revenue

We derive a majority of our revenue from our CPaaS segment. For the years ended December 31, 2015 and 2016 and the six months ended June 30, 2016 and 2017 we generated 74%, 77%, 76% and 80%, respectively, of our total revenue from our CPaaS customers. We derive a portion of our CPaaS revenue from usage-based fees which includes voice calling and messaging services. For the years ended December 31, 2015 and 2016 and the six months ended June 30, 2016 and 2017 we generated 55%, 56%, 56% and 57% of our CPaaS revenue, respectively, from usage-based fees. We also earn monthly fees from services such as phone numbers and 911 access. We generated 42% of our CPaaS revenue in 2015 and 41% of our CPaaS revenue in 2016 and for the six months ended June 30, 2016 and June 30, 2017 from monthly flat fees. The remaining 2-3% of our CPaaS revenue is generated from other miscellaneous services.

Other revenue, which is composed of our legacy services and indirect revenue, generated 26%, 23%, 24% and 20% of our total revenue in the years ended December 31, 2015 and 2016 and the six months ended June 30, 2016 and 2017, respectively. This percentage is expected to continue to decline over time

Customers typically pay for usage in arrears and pay in advance for monthly recurring fees and set up fees. The majority of our customers enter into contracts which specify the product they are purchasing and the rates for each product. Customers sometimes have minimum monthly usage commitments through a specified ramp-up period. Larger customers receive volume discounts in the form of monthly tiered pricing.

We recognize accounts receivable at the time the customer is invoiced. Additionally, we record a receivable and revenue for unbilled revenue if the services have been delivered and are billable in subsequent periods. Unbilled revenue made up 47%, 44% and 46% of outstanding accounts receivable, net of allowance for doubtful accounts as of December 31, 2015, December 31, 2016 and June 30, 2017, respectively.

Cost of Revenue and Gross Margin

CPaaS cost of revenue consists primarily of fees paid to other network service providers from whom we buy services such as minutes of use, phone numbers, messages, porting of customer numbers and network circuits. Cost of revenue also contains costs related to support of our IP voice network, web services, cloud infrastructure, capacity planning and management, rent for network facilities, software licenses, hardware and software maintenance fees and network engineering services. Personnel costs (including non-cash stock-based compensation expenses) associated with personnel who are responsible for the delivery of services, operation and

maintenance of our communications network, and customer support as well as, third-party support agreements and depreciation of network equipment and amortization of internally developed software are also included in cost of revenue. Customer support expenses include expenses related to customer relations, which is work done directly with customers on the phone or via user portals to resolve questions or solve problems. We do not charge customers or generate any revenue from customers relations, and a significant percentage of our customers frequently do not utilize it.

Other cost of revenue consists of costs supporting non-CPaaS services including leased circuit costs paid to third party providers, internet connectivity expenses, minutes of use, direct operations, contractors, regulatory fees, surcharges and other pass-through costs and software and hardware maintenance fees.

Gross margin is calculated by subtracting cost of revenue from revenue, divided by total revenue, expressed as a percentage. Our cost of revenue and gross margin have been, and will continue to be, affected by several factors, including the timing and extent of our investments in our network, our ability to manage off-network minutes of use and messaging costs, the product mix of revenue, the timing of amortization of capitalized software development costs and the extent to which we periodically choose to pass on any cost savings to our customers in the form of lower usage prices.

Operating Expenses

The most significant components of operating expenses are personnel costs, which consist of salaries, benefits, bonuses, and stock-based compensation expenses. We also incur other non-personnel costs related to our general overhead expenses, including facility expenses, software licenses, web services, depreciation and amortization of assets unrelated to delivery of our services. We expect that our operating expenses will increase in absolute dollars.

Research and Development

R&D expenses consist primarily of personnel costs (including non-cash stock-based compensation expenses), outsourced software development and engineering service and cloud infrastructure fees for staging and development of outsourced engineering services. We capitalize the portion of our software development costs in instances where we invest resources to develop software for internal use. We plan to use a portion of the net proceeds from this offering to increase our investment in R&D to enhance current product offerings and develop new services.

Sales and Marketing

Sales and marketing expenses consist primarily of personnel costs, including commissions for our sales employees and non-cash stock-based compensation expenses. Sales and marketing expenses also include expenditures related to advertising, marketing, our brand awareness activities, sales support and professional services fees.

We focus our sales and marketing efforts on creating sales leads and establishing and promoting our brand. We plan to use a portion of the net proceeds from this offering to increase the investment in sales and marketing in order to expand our CPaaS customer base by growing headcount, driving our go-to-market strategies, building brand awareness, advertising and sponsoring additional marketing events.

General and Administrative

General and administrative expenses consist primarily of personnel costs for our accounting, finance, legal, human resources and administrative support personnel and executives. General and administrative expenses also include costs related to product management and reporting, customer billing and collection functions, legal,

information services, professional services fees, credit card processing fees, rent associated with our headquarters in Raleigh, North Carolina and our other offices, and depreciation and amortization. We expect that we will incur increased costs associated with supporting the growth of our business and to meet the increased compliance requirements associated with our transition to, and operation as, a public company.

Income Taxes

Our income tax expense and effective tax rate are impacted by the establishment or release of deferred tax asset valuation allowances. For example, in the fourth quarter of 2016, as a result of the Spin-Off, our evaluation of available positive and negative evidence resulted in a judgment that the realization of the tax benefits for deferred tax assets did meet the "more likely than not" standard and therefore we recognized a \$14.1 million benefit due to the release of the deferred tax asset valuation allowance subsequent to the Spin-Off. Additionally, we have federal and state net operating loss carryforwards that expire at various dates beginning in 2035 and 2020, respectively. The federal credit carryforwards begin to expire in 2030. Our future utilization of net operating losses and credits may be limited if certain changes in ownership occur.

Results of Operations

Consolidated Results of Operations

The following table sets forth the consolidated statements of operations for the periods indicated.

		Year ended December 31,		hs ended e 30,
	2015	2016	2016	2017
Revenue		(In thous	ands)	
CPaaS revenue	\$101,502	\$117,078	\$56,651	\$63,194
Other revenue	36,299	35,057	18,118	15,957
Total revenue Cost of revenue	137,801	152,135	74,769	79,151
CPaaS cost of revenue	64,760	71 210	35,379	37,147
Other cost of revenue	14,482	71,218 14,000	7,283	6,713
Total cost of revenue	79,242	85,218	42,662	43,860
Gross profit CPaaS	36,742	15 960	21 272	26,047
Other	,	45,860	21,272	,
	21,817	21,057	10,835	9,244
Total gross profit	58,559	66,917	32,107	35,291
Operating expenses	7.275	0.520	2.767	5.001
Research and development	7,375	8,520	3,767	5,091
Sales and marketing	8,620	9,294	4,458	4,971
General and administrative	34,602	33,859	15,672	15,894
Total operating expenses	50,597	51,673	23,897	25,956
Operating income	7,962	15,244	8,210	9,335
Other expense				
Interest expense, net	(589)	(908)	(369)	(859)
Change in fair value of shareholders' anti-dilutive arrangement	` <u></u>	`—	` <u></u>	(553)
Income from continuing operations before income taxes	7,373	14,336	7,841	7,923
Income tax (provision) benefit	(408)	11,094	(269)	(2,987)
Income from continuing operations	6,965	25,430	7,572	4,936
(Loss) from discontinued operations, net of income tax	(13,665)	(3,072)	(3,011)	_
Net (loss) income	\$ (6,700)	\$ 22,358	\$ 4,561	\$ 4,936

The following table sets forth our results of operations as a percentage of our total revenue for the periods presented.

		Year ended December 31,		s ended 30,
D	2015	2016	2016	2017
Revenue	7.40/	770/	7.00/	000/
CPaaS revenue	74% 26%	77% 23%	76%	80% 20%
Other revenue			24%	
Total revenue	100%	100%	100%	100%
Cost of revenue	C 40 /	C10/	(20/	500/
CPaaS cost of revenue	64%	61%	62%	59%
Other cost of revenue	40%	40%	40%	42%
Total cost of revenue	58%	56%	57%	55%
Gross profit	2.00	200/	2007	440/
CPaaS	36%	39%	38%	41%
Other	60%	60%	60%	<u>58</u> %
Total gross profit	42%	44%	43%	45%
Operating expenses				
Research and development	5%	6%	5%	6%
Sales and marketing	6%	6%	6%	6%
General and administrative	25%	22%	21%	20%
Total operating expenses	37%	34%	32%	33%
Operating income	6%	10%	11%	12%
Other expense				
Interest expense, net	0%	(1)%	0%	(1)%
Change in fair value of shareholders' anti-dilutive arrangement	_ <u></u>			(1)%
Income from continuing operations before income taxes	5%	9%	10%	10%
Income tax provision (benefit)	0%	(7)%	0%	4%
Income from continuing operations	5%	17%	10%	6%
Loss from discontinued operations, net of income tax	(10)%	(2)%	(4)%	_
Net (loss) income	(5)%	15%	6%	6%

Comparison of the Six Months Ended June 30, 2016 and 2017

Revenue

		Six months ended June 30,		
	2016 (In the	2016 2017 Cha (In thousands)		
CPaaS revenue	\$56,651	\$63,194	\$ 6,543	12%
Other revenue	18,118	15,957	(2,161)	(12)%
Total revenue	\$74,769	\$79,151	\$ 4,382	6%

For the six months ended June 30, 2017, total revenue increased by \$4.4 million, or 6%, compared to the same period in 2016. CPaaS revenue increased by \$6.5 million, or 12%, compared to the same period in 2016. As a percentage of total revenue, CPaaS revenue increased from 76% to 80% from the six months ended June 30, 2016 to June 30, 2017. The overall increase in CPaaS revenue is from an increase in usage across all services by existing customers, as well as the addition of new customers. The change in existing customer revenue was

reflected in a dollar-based net retention rate of 107%. The number of active CPaaS customer accounts increased by 14%, from 756 as of June 30, 2016, to 865 as of June 30, 2017. Voice revenue increased by \$2.8 million and messaging revenue increased by \$1.3 million due to growth in customer usage of voice minutes and messages, respectively, as well as higher rates compared to 2016. In addition, 911 revenue increased by \$1.3 million and phone number revenue increased by \$1.2 million due to growth in phone numbers used by customers, partially offset by a lower rate per phone number and 911-enabled phone numbers compared to the prior year. Other revenue decreased by \$2.2 million, driven by the expected churn in legacy services and decreases in indirect revenue.

Cost of Revenue and Gross Margin

		Six months ended		
	2016			e
	(In tho	usands)		
Cost of revenue:				
CPaaS cost of revenue	\$35,379	\$37,147	\$1,768	5%
Other cost of revenue	7,283	6,713	(570)	(8)%
Total cost of revenue	\$42,662	\$43,860	\$1,198	3%
Gross profit	\$32,107	\$35,291	\$3,184	10%
Gross margin:				
CPaaS	38%	41%		
Other	60%	58%		
Total gross margin	43%	45%		

For the six months ended June 30, 2017, total cost of revenue increased by \$1.2 million and total gross margin increased by 2% due to improved CPaaS gross margin. CPaaS cost of revenue increased by \$1.8 million, or 5%. This increase in cost of revenue was attributable to increased customer usage, partially offset by a decline in unit costs for 911, phone numbers and voice services. CPaaS cost of revenue increases were comprised of a \$0.3 million increase in network costs, a \$0.4 million increase in cost of phone numbers, a \$0.5 million increase in cost of messaging and a \$0.4 million increase in cost of voice minutes. CPaaS gross margin increased from 38% for the six months ended June 30, 2016 to 41% for the six months ended June 30, 2017. Without taking into account the impact of depreciation of \$2.3 million and \$2.1 million of customer relations expenses for the six months ended June 30, 2016 and depreciation of \$2.4 million and customer relations expenses of \$1.7 million for the six months ended June 30, 2017, CPaaS gross margin would have been 46% and 47% for the six months ended June 30, 2016 and 2017, respectively, and total gross margin would have been 49% for both periods.

Cost of Other revenue decreased by \$0.6 million as the churn in legacy services drove lower overall costs from our third-party carriers. Other gross margin declined by 2% due to revenue churn and the reduction of indirect revenue.

Operating Expenses

		Six months ended June 30,			
	2016			ge .	
	(In tho	(In thousands)			
Research and development	\$ 3,767	\$ 5,091	\$1,324	35%	
Sales and marketing	4,458	4,971	513	12%	
General and administrative	15,672	15,894	222	1%	
Total operating expenses	\$23,897	\$25,956	\$2,059	9%	

For the six months ended June 30, 2017, research and development expenses increased by \$1.3 million, or 35%, compared to the same period in 2016. This increase is due primarily to an increase in research and development headcount and contracted development.

For the six months ended June 30, 2017, sales and marketing expenses increased by \$0.5 million, compared to the same period in 2016, also due primarily to additional headcount in the sales organization to accelerate CPaaS revenue growth.

General and administrative expenses increased by \$0.2 million for the six months ended June 30, 2017 compared to the same period in 2016. This increase was due to an increase in consulting costs partially offset by billing of transition service expenses for corporate support provided to Republic Wireless under the Transition Services Agreements.

Interest Expense, Net

For the six months ended June 30, 2017 interest expense increased by \$0.5 million, compared to the same period in 2016 due to increased borrowings under our credit facility that we entered into in November 2016.

Income Tax Expense

For the six months ended June 30, 2017 income tax expense increased by \$2.7 million compared to the same period in 2016 due to the valuation allowance release in 2016 subsequent to the Spin-Off. The effective tax rate for the six months ended June 30, 2017 was 37.7% compared to 3.4% for the six months ended June 30, 2016.

Loss from Discontinued Operations, Net of Income Taxes

For the six months ended June 30, 2017 loss from discontinued operations decreased by \$3.0 million, compared to the same period in 2016 due to the Spin-Off which occurred on November 30, 2016.

Comparison of the Years Ended December 31, 2015 and 2016

Revenue

	Year Decem					
	2015	2016	Change			
	(In tho	(In thousands)				
CPaaS revenue	\$101,502	\$117,078	\$15,576	15%		
Other revenue	36,299	35,057	(1,242)	(3)%		
Total revenue	\$137,801	\$152,135	\$14,334	10%		

In 2016, total revenue increased by \$14.3 million, or 10%, compared to 2015. CPaaS revenue increased by \$15.6 million, or 15% compared to the prior year. As a percentage of total revenue, CPaaS revenue increased from 74% to 77% year over year. The overall increase in CPaaS revenue was primarily due to an increase in usage of all services by existing customers, as well as the addition of new customers. The change in existing customer revenue was reflected in our dollar-based net retention rate of 113%. The number of active CPaaS customer accounts increased by 13%, from 704 as of December 31, 2015, to 798 as of December 31, 2016. Voice revenue increased by \$9.3 million and messaging revenue increased by \$1.1 million due to growth in customer usage. 911 revenue increased by \$3.1 million and phone number revenue increased by \$1.3 million due to growth in phone numbers used by customers, partially offset by lower rate per phone number and 911-enabled phone numbers compared to the prior year. Other revenue decreased by \$1.2 million, or 3%, due to churn in our legacy services of \$4.2 million, partially offset by a \$3.0 million increase in indirect revenue.

Cost of Revenue and Gross Margin

	Decem	ended ber 31,		
	2015 (In the	2016 Change usands)		<u>e</u>
Cost of revenue:	(in tho	usunus		
CPaaS cost of revenue	\$64,760	\$71,218	\$6,458	10%
Other cost of revenue	14,482	14,000	(482)	(3)%
Total cost of revenue	\$79,242	\$85,218	\$5,976	8%
Gross profit	\$58,559	\$66,917	\$8,358	14%
Gross margin:				
CPaaS	36%	39%		
Other	60%	60%		
Total gross margin %	42%	44%		

Total gross profit increased by \$8.4 million in 2016 as compared to 2015 and total gross margin increased from 42% to 44% from 2015 to 2016. CPaaS cost of revenue increased by \$6.5 million, or 10%, in 2016. All CPaaS services saw an increase in cost of revenue but the overall increase was largely driven by the cost for minutes of use, which increased by \$3.4 million due to growth in minutes used by customers, partially offset by a slight decrease in the cost per minute. Network costs increased by \$2.0 million and cost of messaging increased by \$0.5 million. Cost of phone numbers increased by \$0.4 million due to an increase in phone numbers used by customers, partially offset by decreased cost per phone number. 911 costs remained constant due to an increase 911-enabled phone numbers used by customers, partially offset by decreased cost per record. CPaaS gross margin increased from 36% for the year ended December 31, 2015 to 39% for the year ended December 31, 2016. Without taking into account the impact of depreciation of \$5.2 million and customer relations expenses of \$4.0 million for the year ended December 31, 2015 and depreciation of \$4.5 million, stock-based compensation expenses of \$0.1 million and customer relations expenses of \$4.1 million for the year ended December 31, 2016, CPaaS gross margin would have been 45% and 47% for the years ended December 31, 2015 and 2016, respectively, and total gross margin would have been 49% and 50% for the same periods.

Cost of Other revenue decreased by \$0.5 million, which was due to a \$2.1 million decrease as a result of churn in legacy services, partially offset by a \$1.6 million increase in cost of indirect revenue from 2015 to 2016. Total gross margin was affected by churn and a reduction in indirect margins.

Operating Expenses

		Years ended			
		ıber 31,			
	2015	2016	Change		
	(in tho	(in thousands)			
Research and development	\$ 7,375	\$ 8,520	\$1,145	16%	
Sales and marketing	8,620	9,294	674	8%	
General and administrative	34,602	33,859	(743)	(2)%	
Total operating expenses	\$50,597	\$51,673	\$1,076	2%	

For the year ended December 31, 2016, R&D expenses increased by \$1.1 million, or 16%, compared to the year ended December 31, 2015. This increase was due primarily to increases in hosting software costs and increased headcount.

For the year ended December 31, 2016, sales and marketing expenses increased by \$0.7 million, or 8%, compared to the year ended December 31, 2015 due to an overall increase in sales headcount.

General and administrative expenses decreased by \$0.7 million for the year ended December 31, 2016, or 2%, compared to the year ended December 31, 2015 mostly due to a decrease in stock-based compensation expenses. This decrease was partially offset by increases in headcount, increases from gains on fixed asset disposals, increases in consulting fees and increased rent.

Interest Expense, Net

For the year ended December 31, 2016 interest expense increased by \$0.3 million compared to the same period in 2015 due to increased borrowings on our credit facility that we entered into in November 2016.

Income Tax Expense

For the year ended December 31, 2016 income tax expense decreased by \$11.5 million compared to the same period in 2015 due to the release of the valuation allowance in 2016 subsequent to the Spin-Off. The effective tax rate for the year ended December 31, 2016 was (77.4)% compared to 5.5% for the year ended December 31, 2015.

Loss from Discontinued Operations, Net of Income Tax

For the year ended December 31, 2016, loss from discontinued operations decreased by \$10.6 million compared to the same period in 2015 due to the Spin-Off in December 2016.

Quarterly Results

The following tables set forth our unaudited quarterly statements of operations data for each of the six quarters ended June 30, 2017. The information for each quarter has been prepared on a basis consistent with our audited consolidated financial statements included in this prospectus, and reflect, in the opinion of management, all adjustments of a normal, recurring nature that are necessary for a fair presentation of the financial information contained in those statements.

	Three months ended					
	March 31, 2016	June 30, 2016	Sept. 30, 2016	Dec. 31, 2016	March 31, 2017	June 30, 2017
			(In thou	usands)		
Revenue:	A 05 505	#20.01 6	#20 24 0	#20.1 7 0	A 21 645	021.545
CPaaS revenue	\$ 27,735	\$28,916	\$30,249	\$30,178	\$ 31,647	\$31,547
Other revenue	9,204	8,914	8,354	8,585	7,978	7,979
Total revenue	36,939	37,830	38,603	38,763	39,625	39,526
Cost of revenue:						
CPaaS cost of revenue	17,220	18,159	18,197	17,642	18,228	18,919
Other cost of revenue	3,792	3,491	3,317	3,400	3,338	3,375
Total cost of revenue	21,012	21,650	21,514	21,042	21,566	22,294
Gross profit:						
CPaaS gross profit	10,515	10,757	12,052	12,536	13,419	12,628
Other gross profit	5,412	5,423	5,037	5,185	4,640	4,604
Total gross profit	15,927	16,180	17,089	17,721	18,059	17,232
Operating expenses:						
Research and development	1,854	1,913	2,390	2,363	2,682	2,409
Sales and marketing	2,189	2,269	2,418	2,418	2,558	2,413
General and administrative	7,455	8,217	7,898	10,289	7,637	8,257
Total operating expenses	11,498	12,399	12,706	15,070	12,877	13,079
Operating income	4,429	3,781	4,383	2,651	5,182	4,153
Change in fair value of shareholders' anti-dilutive arrangement	_	_	_	_	_	(553)
Interest expense	(184)	(185)	(229)	(310)	(421)	(438)
Income from continuing operations before income taxes	4,245	3,596	4,154	2,341	4,761	3,162
Income tax (provision) benefit	(182)	(87)	(137)	11,500	(1,772)	(1,215)
Income from continuing operations	4,063	3,509	4,017	13,841	2,989	1,947
(Loss) income from discontinued operations, net of income tax	(1,028)	(1,983)	(728)	667		_
Net (loss) income	\$ 3,035	\$ 1,526	\$ 3,289	\$14,508	\$ 2,989	\$ 1,947

Liquidity and Capital Resources

To date, our principal sources of liquidity have been the free cash flow driven by payments received from customers using our services, as well as borrowings under our senior secured credit facility. We believe that our cash and cash equivalents balances, our credit facility and the cash flows generated by our operations will be sufficient to satisfy our anticipated cash needs for working capital and capital expenditures for at least the next 12 months.

Statement of Cash Flows

The following table summarizes our cash flows from continuing operations for the periods indicated:

	Year ended December 31,		Six montl June	
	2015	2016	2016	2017
		(In thou	ısands)	
Net cash provided by operating activities from continuing operations	\$18,651	\$16,942	\$10,553	\$ 5,080
Net cash used by investing activities from continuing operations	(5,102)	(6,061)	(3,368)	(2,795)
Net cash provided by (used in) financing activities from continuing operations	11,038	(1,053)	(659)	(3,394)
Net increase (decrease) in cash and cash equivalents	\$24,587	\$ 9,828	\$ 6,526	\$(1,109)

Cash Flows from Operating Activities

For the six months ended June 30, 2017, cash provided by operating activities from continuing operations was \$5.1 million, which primarily consisted of net income of \$4.9 million, depreciation and amortization of \$2.8 million, deferred taxes of \$2.5 million, change in fair value of shareholders' anti-dilutive arrangement of \$0.6 million and stock-based compensation expenses of \$0.5 million, partially offset by a decrease in working capital of \$6.2 million. Working capital consisted primarily of decreases in accounts payable of \$2.9 million, accrued liabilities of \$2.2 million and an increase in prepaid expenses and other assets of \$1.2 million.

For the six months ended June 30, 2016, cash provided by operating activities from continuing operations was \$10.6 million, which primarily consisted of net income of \$4.6 million, depreciation and amortization of \$3.2 million, discontinued operations of \$3.0 million and \$0.9 million of stock-based compensation expenses, partially offset by a decrease in working capital of \$1.3 million. Working capital consisted primarily of increases in accounts receivable of \$2.5 million, deferred revenue of \$1.7 million, accounts payable of \$1.7 million, offset by a decrease in accrued expenses and other liabilities of \$1.0 million, an increase in prepaid expenses and other assets of \$0.7 million and increase in deferred costs of \$0.6 million.

For the year ended December 31, 2016, cash provided by operating activities from continuing operations was \$16.9 million, which primarily consisted of net income of \$22.4 million, depreciation and amortization of \$6.1 million, \$1.4 million of stock-based compensation expenses, a decrease in working capital of \$5.7 million, discontinued operations of \$3.1 million, and impairment of intangible asset of \$0.7 million, partially offset by \$11.1 million in deferred taxes. Working capital consisted primarily of increases in accounts receivable of \$4.0 million, prepaid expenses of \$0.8 million, deferred costs of \$1.0 million and deferred revenue of \$0.5 million.

For the year ended December 31, 2015, cash provided by operating activities from continuing operations was \$18.7 million due to net loss of \$6.7 million and \$13.7 million of cash provided by discontinued operations, depreciation and amortization of \$7.1 million, \$3.5 million of stock-based compensation expenses, loss on disposal of property and equipment of \$0.4 million, deferred taxes of \$0.3 million and an increase in working capital of \$0.4 million. Working capital consisted of a decrease in deferred costs of \$2.9 million, an increase in accounts payable of \$1.0 million and a decrease in accrued expenses and other liabilities of \$2.5 million, and increases in prepaid expenses of \$0.6 million and accounts receivable of \$0.5 million.

Cash Flows from Investing Activities

For the six months ended June 30, 2017, cash used in investing activities from continuing operations was \$2.8 million from the purchase of property, plant and equipment and capitalized internally developed software costs.

For the six months ended June 30, 2016, cash used in investing activities from continuing operations was \$3.4 million used to purchase property, plant and equipment and capitalized internally developed software costs.

For the year ended December 31, 2016, cash used in investing activities from continuing operations was \$6.1 million used to purchase property, plant and equipment and capitalized internally developed software costs.

For the year ended December 31, 2015, cash used in investing activities from continuing operations was \$5.1 million used to purchase property, plant and equipment and capitalized internally developed software costs.

Cash Flows from Financing Activities

For the six months ended June 30, 2017, cash used in financing activities from continuing operations was \$3.4 million consisting primarily of net repayments of \$2.5 million on our line of credit and \$1.0 million in payments on our term loan.

For the six months ended June 30, 2016, cash used in financing activities from continuing operations was \$0.7 million consisting primarily of net repayments of \$1.5 million on our line of credit, partially offset by \$0.9 million in proceeds from issuance of common stock.

For the year ended December 31, 2016, cash used in financing activities from continuing operations was \$1.1 million consisting primarily of \$30.0 million in cash distribution to Republic Wireless as part of the Spin-Off, net repayments of \$12.0 million on our line of credit, partially offset by \$40.0 million in borrowings on our term loan and \$1.0 million in proceeds from issuance of common stock.

For the year ended December 31, 2015, cash provided from financing activities from continuing operations was \$11.0 million due to the net \$11.0 million in borrowings under our line of credit.

Debt

On November 4, 2016, we entered into a Credit and Security Agreement with a syndicate of four banks. The agreement includes a \$40 million term loan, and a \$25 million revolving loan, which includes a swing line of up to \$1 million and limits letters of credit commitments to a maximum of \$2.5 million. Substantially all assets of the Company are pledged as security to the Credit and Security Agreement. The term of the Credit and Security Agreement is five years and matures on November 3, 2021. The interest rate used for the debt is based on our election to either apply the Federal Funds Effective Rate or LIBOR plus a stated margin, as defined in the Credit and Security Agreement. This agreement requires us to meet a certain leverage ratio and minimum debt service coverage ratio each quarter on a trailing 12-month basis.

As of June 30, 2017, the Company has \$39 million outstanding on the term loan and \$2.5 million on the revolving loan and was in compliance with all financial covenants. The availability under the Credit and Security Agreement was \$22.5 million as of June 30, 2017. Beginning on March 31, 2017, the term loan is payable in consecutive equal quarterly payment installments with the balance payable in full on the maturity date.

Contractual Obligations and Other Commitments

The following table summarizes our non-cancelable contractual obligations as of December 31, 2016:

		Less Than	1 to 2	3 to 5	More Than
	Total	1 Year	Years	Years	5 Years
			(In thousands)		
As of December 31, 2016:					
Term loan	\$40,000	\$2,000	\$3,000	\$35,000	\$ —
Interest expense(1)	5,198	1,224	1,148	2,826	_
Operating leases(2)	19,933	2,992	3,632	11,417	1,892
Capital leases	165	101	64	_	_
Purchase obligations(3)	5,700	1,625	1,675	2,400	_
Total	\$70,996	\$7,942	\$9,519	\$51,643	\$1,892

⁽¹⁾ Interest has been calculated on the term loan based on an interest rate of 3.125% which was the rate in effect as of December 31, 2016. Actual cash flows may differ significantly due to changes in underlying estimates.

We lease office space under operating lease agreements in several locations within the United States, including our headquarters, which are located at 900 Main Campus Drive in Raleigh, NC. These operating lease agreements expires on various dates through 2022. These leases contain escalation clauses and various landlord. We recognize the total minimum lease payments on a straight-line basis over the term of the lease. On September 26, 2016, we amended the operating lease agreement for our headquarters with one of our landlords. The sixty-three month lease, began on April 14, 2017 and provided for an additional 40,657 square feet of office space, as well as an extension of the termination date of the lease for approximately 128,200 square feet of office space.

In conjunction with the Spin-Off, we entered into a Facilities Service Agreement with Republic Wireless in which it agrees to sub-lease 40,657 square feet of office space also in Raleigh, NC. The sub-lease is non-cancellable and extends to May 2022. We account for these receipts as a reduction to rent expense, which is included in operating expenses in the consolidated statements of operations. See "Certain Relationships and Related Party Transactions—Transactions with Republic Wireless—Facilities Sharing Agreement."

Off-Balance Sheet Arrangements

We have not entered into any off-balance sheet arrangements and do not have any holdings in variable interest entities.

Critical Accounting Policies and Significant Judgments and Estimates

Our management's discussion and analysis of our financial condition and results of operations is based on our consolidated financial statements, which have been prepared in accordance with GAAP. The preparation of these consolidated financial statements requires us to make estimates, judgments and assumptions that affect the reported amounts of assets and liabilities, disclosure of contingent assets and liabilities at the date of the consolidated financial statements and the reported amounts of revenue, costs and expenses during the reported periods. In accordance with GAAP, we base our estimates on historical experience and on various other assumptions that we believe are reasonable under the circumstance, including the terms of our existing contracts, our evaluation of trends in the industry, information provided by our clients and information available from outside sources as appropriate. Actual results may differ from those estimates under different assumptions or conditions, and to the extent that there are differences between our estimates and actual results, our future financial statement presentation, financial condition, results of operations and cash flows will be affected.

⁽²⁾ Operating leases represent total future minimum rent payments under non-cancellable operating lease agreements.

⁽³⁾ Purchase obligations represent total future minimum payments under contracts to various service providers. Purchase obligations exclude agreements that are cancellable without penalty.

While our significant accounting policies are more fully described in Note 2 to our consolidated financial statements on page F-8, we believe the following accounting policies are critical to the process of making significant judgments and estimates in the preparation of our consolidated financial statements.

Revenue Recognition and Deferred Revenue

We generate revenue primarily from the sale of communication services to enterprise customers. We recognize revenue when all of the following criteria are met (i) persuasive evidence of an arrangement exists; (ii) delivery has occurred; (iii) the fee is fixed or determinable; and (iv) collection is reasonably assured. If collection is not reasonably assured, we defer revenue recognition until collectability becomes reasonably assured. Our arrangements do not contain general rights of return. We generally enter into arrangements with customers that are typically 2 to 3 years in length. Incremental direct costs incurred related to the acquisition of a customer contract are expensed as incurred.

Stock-Based Compensation

Stock options awarded to employees, directors and non-employee third parties are measured at fair value each grant date. We consider what we believe to be comparable publicly traded companies, discounted free cash flows, and an analysis of our enterprise value in estimating the fair value of our common stock. We recognize stock-based compensation expense using Black-Scholes-Merton, net of estimated forfeitures, over the requisite service period. Options subject to service-based vesting generally vest quarterly over a four-year period.

Determination of the Fair Value of Stock-based Compensation Grants

The determination of the fair value of stock-based compensation arrangements is affected by a number of variables, including estimates of the fair value of our common stock, expected stock price volatility, risk-free interest rate and the expected life of the award. We value stock options using the Black-Scholes option-pricing model.

Determination of the Fair Value of Common Stock on Grant Dates

We are a private company with no active public market for our common stock, and therefore we have periodically determined for financial reporting purposes the estimated per share fair value of our common stock at various dates using contemporaneous valuations performed in accordance with the guidance outlined in the American Institute of Certified Public Accountants Practice Aid, "Valuation of Privately-Held Company Equity Securities Issued as Compensation." In conducting the contemporaneous valuations, we considered all objective and subjective factors that we believed to be relevant for each valuation conducted, including management's best estimate of our business condition, prospects and operating performance at each valuation date. Within the contemporaneous valuations performed by our management, a range of factors, assumptions and methodologies were used.

The dates of our contemporaneous valuations have not always coincided with the dates of our stock-based compensation grants. In such instances, management's estimates have been based on the most recent contemporaneous valuation of our shares of common stock and our assessment of additional objective and subjective factors we believed were relevant as of the grant date. The additional factors considered when determining any changes in fair value between the most recent contemporaneous valuation and the grant dates included our stage of development, our operating and financial performance, current business conditions and the market performance of comparable publicly traded companies.

Goodwill and Intangible Assets

Goodwill

Goodwill represents the excess of the aggregate fair value of consideration transferred in a business combination, over the fair value of assets acquired, net of liabilities assumed. Goodwill is not amortized, but is

subject to an annual impairment test. We test goodwill for impairment annually on December 31 of each calendar year or more frequently if events or changes in business circumstances indicate the asset might be impaired. Goodwill is tested for impairment at the reporting unit level. In evaluating the recoverability of goodwill, we perform a qualitative analysis to determine whether events and circumstances exist that indicate that it is more likely than not that goodwill is impaired. The qualitative factors we consider include but are not limited to, macroeconomic conditions, industry and market conditions, company-specific events and changes in circumstances. We completed our annual goodwill impairment analysis in each of the years ended December 31, 2015 and 2016 and no impairment charges were recorded. As of June 30, 2017 goodwill was \$6.9 million.

Long-Lived Assets

Long-lived assets, including intangible assets with definite lives, are amortized over their estimated useful lives and are reviewed for impairment if indicators of impairment arise.

We evaluate the recoverability of our long-lived assets for impairment whenever events or circumstances indicate that the carrying amount of the assets may not be recoverable. Recoverability of long-lived assets are measured by comparison of the carrying amount of the asset to the future undiscounted cash flows the asset is expected to generate. If the asset is considered to be impaired, the amount of any impairment is measured as the difference between the carrying value and the fair value of the impaired asset. As of June 30, 2017, intangible assets, net of accumulated amortization, were \$8.1 million, which consists primarily of client relationships and client contracts. As part of our annual evaluation of intangibles, we re-evaluated our marketing and trade name assets and concluded that there was no further benefit to a trade name acquired in the Dash acquisition. As a result, we impaired the intangible asset and recognized a loss of \$695. No indicators of impairment were identified for the year ended December 31, 2015 or the six months ended June 30, 2017.

Internal-Use Software Development Costs

We capitalize qualifying internal-use software development costs that are incurred during the application development stage. Capitalization of costs begins when two criteria are met: (i) the preliminary project stage is completed and (ii) it is probable that the software will be completed and used for its intended function. Capitalization ceases when the software is substantially complete and ready for its intended use, including the completion of all significant testing. We also capitalize costs related to specific upgrades and enhancements when it is probable the expenditures will result in additional functionality and expense costs incurred for maintenance and minor upgrades and enhancements. Costs related to preliminary project activities and post-implementation operating activities are expensed as incurred.

Capitalized costs of platform and other software applications are included in property and equipment. These costs are amortized over the estimated useful life of the software on a straight-line basis over three years, which is recorded in cost of revenue in the statement of operations. We evaluate the useful life of these assets on an annual basis and test for impairment whenever events or changes in circumstances occur that could impact the recoverability of these assets.

Income Taxes

We account for income taxes under the asset and liability method, which requires the recognition of deferred tax assets and liabilities for the expected future tax consequences of events that are included in the financial statements. Under this method, deferred tax assets and liabilities are determined based on the differences between the financial statements and tax basis of assets and liabilities using enacted tax rates in effect for the year in which the differences are expected to reverse. The effect of a change in tax rates on deferred tax assets and liabilities is recognized in income in the period that includes the enactment date.

We reduce the measurement of a deferred tax asset to the extent we believe these assets will more likely than not be realized. In making such a determination, we consider all available positive and negative evidence,

including projected future taxable income, the expected timing of future reversals of existing taxable temporary differences, projected future taxable income, prudent tax-planning strategies, and results of recent operations.

We account for uncertain tax positions by recognizing the financial statement effects of a tax position only when, based upon technical merits, it is more likely than not that the position will be sustained upon examination. The tax benefit recognized is measured as the largest amount of benefit determined on a cumulative probability basis that we believe is more likely than not to be realized upon ultimate settlement of the position. We recognize potential accrued interest and penalties associated with unrecognized tax positions in income tax expense.

Other Contingencies

We are subject to legal proceedings and litigation arising in the ordinary course of business. Periodically, we evaluate the status of each legal matter and assess our potential financial exposure. If the potential loss from any legal proceeding or litigation is considered probable and the amount can be reasonably estimated, we accrue a liability for the estimated loss. Significant judgment is required to determine the probability of a loss and whether the amount of the loss is reasonably estimable. The outcome of any proceeding is not determinable in advance. As a result, the assessment of a potential liability and the amount of any accruals recorded are based only on the information available to us at the time. As additional information becomes available, we reassess the potential liability related to the legal proceeding or litigation, and may revise our estimates. Any revisions could have a material effect on our results of operations.

We conduct operations in many tax jurisdictions throughout the United States. In many of these jurisdictions, non-income-based taxes and fees, such as sales and use taxes, telecommunications taxes, and regulatory fees including those associated with (or potentially associated with) VoIP telephony services or 911 services, are assessed or may be assessed on our operations. We are subject to indirect taxes, and may be subject to certain other taxes and surcharges in some of these jurisdictions. We generally bill and collect from our customers these taxes and surcharges. We record a liability for tax collected from customers but not yet paid to the appropriate jurisdiction. In addition, we record a provision for non-income based taxes and fees in jurisdictions where it is both probable that liability has been incurred and the amount of the exposure can be reasonably estimated. As a result, we have recorded a liability of \$4.6 million and \$2.8 million and \$2.6 million as of December 31, 2015 and 2016 and for the six months ended June 30, 2017, respectively. These estimates are based on several key assumptions, including the taxability of our services, the jurisdictions in which we believe we have nexus and the sourcing of revenue to those jurisdictions. In the event these jurisdictions challenge our assumptions and analysis, our actual exposure could differ materially from our current estimates.

Recent Accounting Pronouncements

Recently Adopted

In March 2016, the Financial Accounting Standards Board ("FASB") issued ASU 2016-09, Compensation—Stock Compensation (Topic 718): Improvements to Employee Share-Based Payment Accounting. The effective date of ASU 2016-09 for public business entities is for fiscal years beginning after December 15, 2016. Early adoption is permitted and the Company adopted the amendments in ASU 2016-09 effective January 1, 2016. This standard simplifies several aspects of the accounting for equity-based payment awards, including the income tax consequences and classification on the statement of cash flows. Certain changes implemented by this standard are required to be applied retrospectively, while other changes are required to be applied prospectively. The Company elected to continue to estimate forfeitures when recording stock-based compensation expense.

In November 2015, the FASB issued ASU 2015-17, *Balance Sheet Classification of Deferred Taxes (Topic 740)*, which requires that all deferred tax assets and liabilities, including any related valuation allowance, be classified as noncurrent on the balance sheet. ASU 2015-17 is effective for fiscal years beginning after December 15, 2016 for public entities, and early adoption is permitted. We elected to early adopt ASU 2015-17 beginning with our year ended December 31, 2015.

Not Yet Adopted

In May 2017, the FASB issued ASU 2017-09, *Scope of Modification Accounting*, which amends the scope of modification accounting for share-based payment arrangements. ASU 2017-09 provides guidance on the types of changes to terms or conditions of share-based payment awards to which an entity would be required to apply modification accounting under ASC 718, Compensation—Stock Compensation. ASU 2017-09 is effective for fiscal years and interim periods within those years beginning after December 15, 2017, and early adoption is permitted. We are evaluating the impact of this guidance on our consolidated financial statements and related disclosures.

In February 2016, the FASB issued ASU 2016-02, "Leases." The standard will affect all entities that lease assets and will require lessees to recognize a lease liability and a right-of-use asset for all leases (except for short-term leases that have a duration of less than one year) as of the date on which the lessor makes the underlying asset available to the lessee. For lessors, accounting for leases is substantially the same as in prior periods. ASU 2016-02 is effective for fiscal years beginning after December 15, 2019, and interim periods within annual periods beginning after December 15, 2020, and early adoption is permitted. For leases existing at, or entered into after, the beginning of the earliest comparative period presented in the financial statements, lessees and lessors must apply a modified retrospective transition approach. While we expect the adoption of this standard to result in an increase to the reported assets and liabilities, we have not yet determined the full impact that the adoption of this standard will have on our financial statements and related disclosures.

In May 2014, the FASB issued ASU 2014-09, "Revenue from Contracts with Customers," This new guidance will replace most existing GAAP guidance on this topic. The new revenue recognition standard provides a unified model to determine when and how revenue is recognized. The core principle is that a company should recognize revenue to depict the transfer of promised goods or services to customers in an amount that reflects the consideration for which the entity expects to be entitled in exchange for those goods or services. In August 2015, the FASB issued ASU 2015-14 "Revenue from Contracts with Customers: Deferral of the effective date", which deferred by one year the effective date for the new revenue reporting standard for entities reporting under GAAP. In accordance with the deferral, this guidance will be effective for us beginning January 1, 2019. This guidance can be applied either retrospectively to each period presented or as a cumulative effect adjustment as of the date of adoption. Early adoption is permitted beginning on January 1, 2017. In December 2016, the FASB issued ASU 2016-20, "Revenue from Contracts with Customers, Technical Corrections and Improvements to Topic 606," which made 12 additional technical corrections and improvements to the new revenue standard. In March 2016, the FASB issued ASU 2016-08, "Revenue from Contracts with Customers, Principal versus Agent Considerations (Reporting Revenue Gross versus Net)" clarifying the implementation guidance on principal versus agent considerations. Specifically, an entity is required to determine whether the nature of a promise is to provide the specified good or service itself (that is, the entity is a principal) or to arrange for the good or service to be provided to the customer by the other party (that is, the entity is an agent). The determination influences the timing and amount of revenue recognition. In April 2016, the FASB issued ASU 2016-10, "Revenue from Contracts with Customers, Identifying Performance Obligations and Licensing", clarifying the implementation guidance on identifying performance obligations and licensing. Specifically, the amendments reduce the cost and complexity of identifying promised goods or services and improve the guidance for determining whether promises are separately identifiable. The amendments also provide implementation guidance on accounting for an entity's promise to grant a license. In May 2016, the FASB issued ASU 2016-12, "Revenue from Contracts with Customers, Narrow-Scope Improvements and Practical Expedients," clarifying guidance on assessing collectability, presentation of sales taxes, noncash consideration, completed contracts and contract modifications. The effective date and transition requirements for ASU 2016-20, ASU 2016-08 and ASU 2016-10 are the same as the effective date and transition requirements for ASU 2014-09, which will be effective for us beginning January 1, 2019.

We are still assessing all potential impacts of the new standard on our consolidated financial statements. Given the comprehensive nature of the standard, we have already taken steps to identify the impact on our

consolidated financial results. We have completed a diagnostic which highlighted differences between current accounting policies and the new standard. Additionally, we have engaged a third-party service provider to assist in our evaluation of customer contracts to identify the attributes that could result in a different accounting treatment under ASU 2014-09. From an information technology perspective, we have identified the business requirements and required functionality of a new technology solution and are in the process of meeting with third-party software providers to determine which technology to implement. We have not yet reached a conclusion as to whether the quantitative effect of the adoption of the new standard on our revenue will be material. We will continue to monitor and assess the impact of the changes of the new standard and the related interpretations of its application as they become available.

JOBS Act Accounting Election

We are an emerging growth company, as defined in the JOBS Act. Under the JOBS Act, emerging growth companies can delay adopting new or revised accounting standards issued subsequent to the enactment of the JOBS Act until such time as those standards apply to private companies. We have elected to use this extended transition period for complying with new or revised accounting standards that have different effective dates for public and private companies until the earlier of the date we (i) are no longer an emerging growth company or (ii) affirmatively and irrevocably opt out of the extended transition period provided in the JOBS Act. As a result, our financial statements may not be companies that comply with new or revised accounting pronouncements as of public company effective dates.

Quantitative and Qualitative Disclosures about Market Risk

We are exposed to certain market risks in the ordinary course of our business. Market risk represents the risk of loss that may impact our financial position due to adverse changes in financial market prices and rates. Our market risk exposure is primarily the result of fluctuations in interest rates and, to a lesser extent, foreign currency exchange rates and inflation:

Interest Rate Risk

Our primary exposure to market risk relates to interest rate changes. We had cash and cash equivalents totaling \$5.7 million as of June 30, 2017, which were held for working capital purposes. Our cash and cash equivalents are comprised primarily of interest bearing checking accounts.

Such interest-earning instruments carry a degree of interest rate risk. To date, fluctuations in interest income have not been significant. The primary objective of our investment activities is to preserve principal while maximizing income without significantly increasing risk. We do not enter into investments for trading or speculative purposes and have not used any derivative financial instruments to manage our interest rate risk exposure. Due to the short-term nature of our investments, we have not been exposed to, nor do we anticipate being exposed to, material risks due to changes in interest rates.

We had debt totaling \$41.5 million as of June 30, 2017. Our debt is comprised of \$2.5 million outstanding under our revolving line of credit account and \$39 million outstanding under our term loan. The revolving line of credit had an interest rate based on the 1-month LIBOR rate plus 225 basis points as of June 30, 2017. The term loan had an interest rate based on the 3-month LIBOR rate plus 225 basis points. A one-eighth percentage point increase or decrease in the applicable rate for our credit facility (assuming the revolving portion of the credit facility is fully drawn) would have an annual impact of \$0.1 million on cash interest expense.

Foreign Currency Risk

Our customers consume our services primarily in the United States. Our revenue and expenses are denominated in U.S. dollars and as a result we have no foreign currency risk.

Inflation

We do not believe that inflation has had a material effect on our business, financial condition or results of operations. We continue to monitor the impact of inflation in order to minimize its effects through pricing strategies, productivity improvements and cost reductions. If our costs were to become subject to significant inflationary pressures, we may not be able to fully offset such higher costs through price increases. Our inability or failure to do so could harm our business, financial condition and results of operations.

Reconciliation of Non-GAAP Financial Measures

Reconciliations of the above mentioned non-GAAP financial measures to the most directly comparable GAAP financial measures are presented in the tables below (in thousands):

		Year ended December 31,		ths ended e 30,
	2015	2016	2016	2017
		(In tho	usands)	
Income from continuing operations	\$ 6,965	\$ 25,430	\$ 7,572	\$ 4,936
Income tax provision (benefit)(1)	408	(11,094)	269	2,987
Interest expense, net	589	908	369	859
Depreciation	6,167	5,251	2,775	2,401
Amortization	908	891	446	420
Stock-based compensation	3,493	1,370	854	490
Impairment of intangible assets(2)	_	695	_	_
Loss (gain) on disposal of property and equipment	382	19	(16)	9
Change in fair value of shareholders' anti-dilutive arrangement(3)	_	_	_	553
Adjusted EBITDA	\$18,912	\$ 23,470	\$12,269	\$12,655

⁽¹⁾ Income tax benefit was \$11,094 for the year ended December 31, 2016. This benefit was primarily the result of \$14,138 of benefit being recognized due to the release of the deferred tax asset valuation allowance subsequent to the Spin-Off.

⁽³⁾ Change in fair value of shareholders' anti-dilutive arrangement was \$553 for the six months ended June 30, 2017 and relates to an antidilutive agreement which allows certain principal non-founder shareholders the ability to purchase additional common shares. See Note 2, Summary of Significant Accounting Policies, Fair Value of Financial Instruments, for further explanation.

	Year ended December 31,		Six months ended June 30,		
	2015	2015 2016		2017	
	(In thousands)				
Net cash provided by operating activities from continuing operations	\$18,651	\$16,942	\$10,553	\$ 5,080	
Capital expenditures	(5,102)	(6,061)	(3,368)	(2,795)	
Free cash flow	\$13,549	\$10,881	\$ 7,185	\$ 2,285	

⁽²⁾ The impairment of intangible assets was \$695 for the year ended December 31, 2016 and was due to the Company's evaluation that a trade name acquired during the Dash acquisition provided no further benefit.

LETTER FROM THE COFOUNDER

Dear Investors.

Thank you for considering investing in Bandwidth. My name is David Morken and I'm the Cofounder, Chairman and CEO of our 338-person software company based near Research Triangle Park in Raleigh, North Carolina.

We serve 865 companies that use our software platform and network to add voice calls, text messages and 911 services to their applications and devices. These creative teams spend an average of more than \$150,000 each year with us. We love working with them and the feeling seems mutual—once they find us (which hasn't always been easy) they almost never leave. You might use Bandwidth today if you use Google Voice, Microsoft Office 365 Skype for Business, Ring Central or smartphone apps like Pinger, GrubHub and ZipRecruiter.

So why raise capital now? We believe we are entering a golden age of communications heralded by the rise of massive and accessible computing power and intelligent devices. We are honored to serve many of the leading companies who are ushering in this grand, new era. Our software, network and amazing team give companies like Google, Microsoft and others the powerful tools they need to deliver the highest quality voice, messaging and emergency services for any application, website or device. Simply put, we develop and deliver the power to communicate.

As we look forward, we believe the dramatic rise of voice as an interface for everything from search, to music, to calling smartphones will drive more demand for our services in the future than ever before. Amazon's Alexa, Google Assistant, Apple's Siri, Microsoft's Cortana, and Facebook M are all examples of voice as an interface, the first new user interface since the mouse and touchscreen. And if the past is prologue, we are well-positioned to succeed in the future.

Over the last 12 months we've reached several major milestones. We've grown our platform and network to support 52 million active phone numbers, 27 billion minutes of calls, 10 billion text messages and 8 million 911-enabled phone numbers.

These milestones are consistent with our progress over the last 18 remarkable years. We've been fortunate to grow during economic highs and lows. Founded in 1999, we survived the tech bubble and by 2007 were ranked as the 4th Fastest Growing Privately Held Company from 2002 to 2007 by the Inc. 500. In 2008, we built of one of the fastest growing all-IP voice networks and in 2010 were among the first to offer cloud-based business voice.

In 2011, we launched Republic Wireless, a nationwide cellular smartphone service that pioneered calling and texting over Wi-Fi. We signed up over 100,000 people for service in our first week and grew Republic Wireless annual revenue to \$90 million dollars in five years before spinning it out as a separate company last year.

We have historically focused on growing profitably. When deploying capital, we follow the courage of our convictions but are impatient for profits. We have grown the business primarily out of profits and have raised a total of only \$33.5 million of equity capital. For our early funding we relied on cofounders, friends and family. Since then, we funded one acquisition but fueled our organic growth with free cash flows.

How we work together is important to our success in the future. We define our culture with three Ps—Purpose, People and Principles. Our purpose is to accomplish our mission and it is our top priority. Second are our people, who are essential to accomplishing our mission. As a result, we invest heavily and happily in our people. We do this through our Whole Person framework: programs and policies designed to strengthen our body, mind and spirit. At the very heart of our company culture is our desire to grow from strength to strength through every season. Our third P stands for our principles. We are committed to strong principles which we define and share across the entire company. More importantly, we live by them.

As you consider investing with us, please allow me to thank those who have been most responsible for our success. To our many customers and our investors, thank you! To our team, you are the best—everyone should have the opportunity to work with a group of people as talented, fun, disciplined and committed to each other and to serving customers as you are. Henry Kaestner is the greatest friend and cofounder anyone could pray for, which is exactly what I did the day before we met. We would both like to thank our amazing brides, children and parents for always supporting our business. And as we have always done, Henry and I give God the glory for our work together. We know it is only because of his providence, our team's perspiration, and our customers' success that we can invite you to invest in Bandwidth.

Thank you,

David Morken Cofounder, Chairman, and CEO

BUSINESS

Overview

We are the leading cloud-based communications platform for enterprises. Our solutions include a broad range of software APIs for voice and text functionality and our owned and managed, purpose-built IP voice network, one of the largest in the nation. Our sophisticated and easy-to-use software APIs allow enterprises to enhance their products and services by incorporating advanced voice and text capabilities. Companies use our platform to more frequently and seamlessly connect with their end users, add voice calling capabilities to residential IoT devices, offer end users new mobile application experiences and improve employee productivity, among other use cases. By owning and operating a capital-efficient, purpose-built IP voice network, we are able to offer advanced monitoring, reporting and analytics, superior customer service, dedicated operating teams, personalized support, and flexible cost structures. Over the last ten years, we have pioneered the CPaaS space through our innovation-rich culture and focus on empowering enterprises with end-to-end communications solutions.

As technologies evolve and new mobile applications and connected devices proliferate, enterprises must adapt and innovate their communications solutions to create a "connected" experience anywhere, anytime, on any device. Enterprises looking to capitalize on trends such as voice as an interface and A2P messaging need solutions that are reliable, secure, scalable and cost-efficient. Most software-powered communications providers rely heavily on leased networks and cannot provide enterprise-grade service and support. We believe traditional large-scale network providers lack the capabilities to build robust software platforms for agile development of communications solutions. Enterprises focus on their core businesses and lack the technical know-how or strategic flexibility to build the customized solutions they require in-house. As a result, enterprises need a third-party, end-to-end, cloud-based software solution that eliminates the complexity and expense of building and maintaining their own communications platform.

Our solutions address enterprises' communications needs, and we believe they are shaping the future of how enterprises connect through embedded voice and text for applications and devices. At the core of our solutions are our communications software APIs, which allow companies to build products and services on top of our cloud-based, out-of-the-box software. Our software APIs include pre-defined functions that are easily customizable for specific use cases without the challenge and expense of building and deploying complex code. Moreover, our platform collects and analyzes terabytes of call and messaging data records in real-time and provide a seamless integration to CRM and Business Intelligence analytics tools to provide meaningful data driven actionable insights for critical business decisions. Customers can then launch and scale applications and solutions with reliability using our own nationwide IP voice network. Our voice software APIs allow enterprises to make and receive phone calls and create advanced voice experiences. Integration with our purpose-built IP voice network ensures enterprise-grade functionality and secure, high-quality connections. Our messaging software APIs provide enterprises with advanced tools to connect with end users via messaging. Our customers also use our solutions to enable 911 response capabilities, real-time provisioning and activation of phone numbers, and toll-free number messaging.

We are the only CPaaS provider in the industry with our own nationwide IP voice network, which we have purpose-built for our platform. Our network is capital-efficient and custom-built to support the applications and experiences that make a difference in the way enterprises communicate. Since a communications platform is only as strong as the network that backs it, we believe our network provides a significant competitive advantage in the control, quality, pricing power and scalability of our offering. We are able to control the quality and provide the support our customers expect, as well as efficiently meet scalability and cost requirements.

Our customers include large enterprises, as well as small and medium-sized businesses, in a diverse set of industries, including technology, communications, hospitality and services, that need to launch and scale robust communications experiences. Our customers choose Bandwidth because we empower them to embed seamless communications within their products and services in a reliable, flexible, scalable and cost-efficient manner. Our customers include Google Voice, Microsoft Office 365 Skype for Business, Dialpad, GoDaddy, Kipsu, Rover and ZipRecruiter, among many others.

Our usage-based revenue model allows us to grow with our customers and increase our revenue base as our customers deepen their usage of our solutions. Our CPaaS customers increased use of our platform from no minutes or messages in 2008 to 27 billion minutes and 10 billion messages in the twelve months ended June 30, 2017. Our dollar-based net retention rate, which measures our customers' increased utilization of our platform, was 117%, 113% and 107% for the year ended December 31, 2015 and 2016 and the six months ended June 30, 2017, respectively.

We have continued growing our business in recent periods. For the years ended December 31, 2015 and 2016 and the six months ended June 30, 2017, our revenue was \$137.8 million, \$152.1 million and \$79.2 million, respectively, and our net (loss) income was \$(6.7) million, \$22.4 million and \$4.9 million, respectively.

Industry Background

Communications are the Heartbeat of How Enterprises Operate, Drive Growth and Innovate

Communications have reached a tipping point as enterprises are embedding mission-critical communications functions in their products and services. With the unprecedented growth of mobile technologies and connected devices that comprise the IoT, enterprises compete to provide real-time value to their customers across a myriad of devices. Enterprises seeking to effectively operate, drive growth and innovate must navigate the convergence of software-powered communications and the proliferation of mobile applications and smart devices that create a "connected" experience. For instance, providing enterprise customer support with automated real-time text-based messaging is the "new normal". Enterprises such as Rover and ZipRecruiter provide a stream of real-time updates to their end users, and Ovum estimates 181 billion messages will be sent A2P in 2017 in the United States.

Additionally, voice-first user interfaces built on AI technology are becoming a natural extension of existing voice-enabled devices such as mobile phones. According to comScore, as of Q2 2017, one in two smartphone users in the United States uses voice technology on their smartphones. Of those smartphone users, 49% use it weekly and 34% use it daily. Additionally, as of March 2017, smart speakers, such as Amazon Echo or Google Home, were in 8% of connected homes in the United States. According to Gartner, by 2018, more than 2 billion people will use conversational AI to interact with VPAs, virtual customer assistants and other AI-enabled smartphones and connected devices on a regular basis. By 2019, all languages spoken in the major VPA speaker markets will be supported, increasing adoption by 25%. By 2020, more than 50% of cloud interactions in homes with VPA speakers will be conversational. Additionally, according to Gartner, enterprise use cases will start in several vertical industries over the next two to three years.

Software, in the form of APIs, plays a critical role in laying the foundation of communications across core business disciplines, from product development to customer support. The reliability, security and scalability of software-powered communications are vital for enterprise success.

Enterprises Today Operate in Real-Time with Distributed Architectures

Successful enterprises today are focused on innovating their core product offerings and building a strategic advantage to reach and empower their customers. Enterprises are adopting a distributed approach in deploying cloud-based third-party software solutions. As a result, rapidly proliferating mobile technologies, big data and cloud-based software services have transformed how these enterprises can run their businesses. Additionally, organizations can customize their offerings to customers by building on top of cloud-based, out-of-the-box software APIs. Third-party, cloud-based solutions eliminate the complexity and cost of building and maintaining their own communications solution. Enterprises are empowered by software APIs, which include pre-defined functions that are easily customizable for specific use cases without the challenge and expense of building and deploying complex code.

Communications Solutions are Still a Challenge for Enterprises

Large enterprises and small and medium-sized businesses struggle to build, deploy and manage their own software-powered communications platforms. As communications have grown more sophisticated and complex, software-based APIs have become the backbone for core communications functions such as provisioning and porting phone numbers, A2P voice and messaging services, and 911 services at scale. Enterprises focus on their core businesses and lack the technical know-how or strategic flexibility to build, customize and scale these software APIs from the ground up.

Enterprises seeking to embed end-to-end communications solutions can turn to other software-powered communications providers or traditional large-scale network providers. Neither fully addresses the complex needs of the enterprise.

Software-powered communications providers that rely heavily on third-party networks act as "middlemen" between the enterprise and third-party network providers and cannot fulfill critical communications requirements, such as full service-level agreements, guaranteed levels of uptime and reliability and real-time visibility into network performance. Moreover, the lack of network ownership often makes them less cost-competitive and vulnerable to third-party price increases. Additionally, such software-powered communications providers address fewer use cases and do not provide a comprehensive, cloud-based end-to-end communications suite, including voice, text, 911 and phone number provisioning.

Similarly, traditional large-scale network providers have not evolved with today's enterprises in mind. They have heavily invested in infrastructure and hardware, but have failed to adapt to a software-first world. We believe these incumbents lack the capabilities to build robust software platforms for agile development of communications solutions. As a result, they are unable to offer their enterprise customers scalable software-based voice and text experiences in those enterprise customers' applications and devices.

Enterprises require the versatility of a cloud-based software platform coupled with the reliability of a network provider to address their end-to-end communications requirements.

Our Market Opportunity

To establish and maintain their competitive advantage, enterprises need to be able to leverage cloud-based software that enables superior communications products and experiences. Software is redefining communications, and CPaaS solutions are becoming critical to business communications. CPaaS allows enterprises to leverage the latest software-based tools without significant investments in their own communications solution or the need to maintain relationships with large-scale network providers. These solutions enable enterprises to embed voice, chat or messaging services within their business or consumer applications and, we believe, are the foundation for next-generation communications.

The CPaaS market is large and rapidly growing. According to IDC, the global CPaaS market will be \$8.2 billion in 2021. We focus on the CPaaS market in the United States, which comprises the majority of the market opportunity in the near term. Ovum estimates that there will be 348 billion minutes of over-the-top VoIP calls in the United States in 2017 and 742 billion in 2021. Ovum also estimates that 181 billion A2P messages will be sent in the United States in 2017 and 179 billion in 2021. Assuming our current market pricing, we estimate our addressable market of minutes of over-the-top VoIP calls and messages to be \$3.3 billion for those services in 2017 and \$6.2 billion in 2021, a compound annual growth rate of 17%. Market growth will be driven by enterprise demand for cloud applications and the need to integrate communications services into any workflow, customer-facing application or business process.

In addition to addressing the API-driven CPaaS market, we are also disrupting network-centric telecom incumbents, which, according to IDC, together generated \$1.4 trillion of revenue in 2016. Software-powered communications are displacing network-centric telecom incumbents by enabling more phone calls and messages to be generated and received within applications, and by provisioning numbers through IP voice networks.

Furthermore, we believe the rapid evolution of technologies, which is delivering new and innovative messaging and voice solutions, will bolster the need for our software-powered communications platform in a variety of new use cases:

- Rise of Voice as an Interface. We believe that the shift from a text-driven interface to an increasingly voice-driven interface will further expand our total addressable market. VPAs such as Amazon's Alexa, Google's Assistant, Microsoft's Cortana, Apple's Siri, and Facebook's M are examples of the first widely adopted user interface since the keyboard, mouse and touchscreen. We believe this new interface will further drive our growth as users increasingly rely on voice to communicate, including calling, messaging or using 911 services.
- Integration of Voice Within Applications. Over the last decade, voice calling has migrated away from single-purpose devices such as a desk phone or a smartphone to a fully integrated solution within enterprise applications such as Google Suites, Microsoft Office 365, Facebook Workplace and Slack. Enterprise users communicate and collaborate using these applications, which use software-powered communications platforms such as our Bandwidth Communications Platform to carry out the calling and messaging functionalities.

Our Platform

Our Bandwidth Communications Platform empowers enterprises to create and scale voice or text communications services across any application and device. Our software platform and IP voice network enable our enterprise customers to rapidly develop and deploy real-time and mission-critical, software-powered communications solutions. Our sophisticated and easy-to-use software APIs allow enterprises to enhance their products and services by incorporating advanced voice and text capabilities. By owning and operating a capital-efficient, purpose-built IP voice network, we are able to offer advanced monitoring, reporting and analytics, superior customer service, dedicated operating teams, personalized support and flexible cost structures.

Our cloud-based platform is a proprietary CPaaS offering consisting of voice and messaging solutions:

Voice Software API. We provide flexible software APIs that are used to build voice calling within applications, innovative call flows between users or machines, call recording, text-to-speech for interactive voice response, call detail records, conference calling or bridging and more. We provide the ability to have customized high-quality call routing for business voice use cases and global reach. Our voice quality monitoring service provides tools and processes for network quality tests and proactive tuning. While we provide a wide range of functionalities, some of the common use cases are:

- Enabling local and toll-free numbers via software API: Our platform empowers enterprises with a capability to activate and manage phone numbers instantly and at scale. On our network, we have provisioned approximately 52 million active U.S. numbers, including 3 million toll-free numbers. Using our easy to use software APIs, our enterprise customers can easily add additional lines to their business as well as for their end users.
- Automating voice communication while preserving privacy: Our software APIs enable voice communication capabilities from a mobile
 application to an individual or a group with or without disclosing personal identity
- **Embedding 'click-to-call' communication feature**: We enhance our enterprise customers mobile and web marketing capabilities by embedding click-to-call functionality in their customer outreach, including advertising campaigns that enables them to connect with consumers instantly
- Real-time call analytics: We provide our enterprise customers with real-time call analytics through our dashboard that correlates the raw data from calls with CRM records, including the call duration, customer sentiment and other attributes, in order to provide meaningful contextual sales and other business insights

Messaging API. Our software APIs for messaging deliver a complete wireless experience, including: delivery receipts, SMS, MMS, long text support, emoji support and bi-directional unicode (international characters) and short codes interoperability. While we provide a wide range of functionalities, some of the common use cases are:

- Automated real-time notification and alerts: Our software APIs empower our enterprise customers with predefined functionalities to send and receive text messages to and from an application to an individual or a group. Our customers often build more customized use cases on top of our predefined use cases. For instance, ZipRecruiter uses this functionality to update job seekers of available jobs in real time via automated text alerts
- **Two-factor authentication**: We enable enterprises to verify the identity and maintain security of end users through our software-based SMS verification service that sends unique codes to end users in order to log in to mobile and web applications
- **Group messaging**: Enterprises utilize our platform to collaborate with their end users on a real-time basis by enabling group messaging within their user community to share messages, videos, carry out polls and surveys amongst other uses without leaving the application

911 Software API. We are the only software platform that provides complete communications solutions with integrated 911 services. We can instantly connect numbers or applications to emergency services with reliable and accurate emergency routing. Our Dynamic Geospatial Routing uses geocoding to enable real-time routing based on X,Y coordinates of the caller and defined Public Safety Access Point boundaries. Our Advanced "Next Generation 911" "i3"-ready NENA i2 "Enhanced" service network covers approximately 98% of the U.S.

Key Benefits of Our Software Platform

Our Bandwidth Communications Platform provides the following benefits to the enterprises we serve:

- Easy to Build and Deploy. Our easy-to-use, intuitive software APIs are ready to launch and scale from day one. We enable enterprises to rapidly and easily scale communications functionalities to a vast range of applications and devices. Our technology requires minimal lines of code to build customized applications, which allows for rapid composition of customized solutions and seamless embedding within other applications.
- Easy to Scale. We enable enterprises to easily scale nationwide at launch, without sacrificing quality, while meeting the most stringent requirements. We can deliver full end-to-end automation for even the largest of enterprises using our IP voice network, which is the largest of any CPaaS provider based on the number of rate centers, a measure for the footprint covered by our IP voice network. We are able to support high user volumes without impacting deliverability. Our software, built on our own IP voice network, removes complexity, eliminates performance degradation and increases cost efficiencies at scale.
- Flexibility. Our software APIs are easy to deploy and use and allow for the creation of solutions to address a broad array of use cases. Our software can be implemented directly into product workflow for a variety of custom solutions such as creation of virtual call centers, group messaging and dynamic call location routing. We enable developers to easily and rapidly innovate with our platform.

Key Benefits of Our Network

Our owned and managed IP voice network provides the following benefits to the enterprises we serve:

• Enhanced Quality and Reliability. We offer greater levels of quality and delivery assurance than providers offering services across the public Internet or through partnerships. As a result, the enterprises we serve have enjoyed 99.9% network uptime since January 1, 2017.

- Total Accountability. The ability to vertically integrate our software platform with our own IP voice network provides us with a differentiated ability to continuously monitor, report and resolve any software- or network-related issues on a real-time basis. For our enterprise customers, having a single platform solution for their entire communications requirements, including software and network, provides tremendous value with respect to time and financial resources. Our service-level agreements with our enterprise customers assures that we provide high quality service and gives them peace of mind and confidence in our service.
- Lower Total Cost to Our Customers. The differentiated pairing of our software combined with owning the delivery capability through our IP voice network leads to significant savings for the enterprises we serve as compared to our competitors. Our IP voice network lowers total cost to our customers as compared to our competitors because of our reduced capital expenditure requirements and lower marginal costs at scale, which we are able to pass on to our customers.
- *Scale*. At peak times, over 200,000 concurrent calls traverse our network. We have grown from zero phone numbers used by end users in 2008 to approximately 52 million active numbers nationwide today, representing 7.7% of the total according to the North American Number Plan Administration. Our IP voice network supported approximately 27 billion minutes and 10 billion text messages in the twelve months ended June 30, 2017 and served approximately 8 million 911-enabled phone numbers, as of June 30, 2017.

Our Competitive Strengths

In our 18 years of business, we have prided ourselves on maintaining a start-up culture and our focus on continuous innovation. We have innovated on our CPaaS offerings to empower our enterprise customers with the most comprehensive software-powered communications platform that integrates seamlessly with one of the largest IP voice networks in the U.S. that we have built and operate. Our innovation-rich culture, customer-centric solutions and track record of successful execution provide us with the following competitive strengths:

- *Highly Scalable Platform Built for the Enterprise.* We built our Bandwidth Communications Platform from the ground up as an enterprise-grade cloud application. As a result, our deployment is fast, our software APIs are flexible and easy-to-use, and we enable enterprises to launch and scale on day one. Our software APIs allow the enterprise customers we serve to grow with flexibility and seamlessly embed communications in their applications or devices. Our scalable platform allows us to serve large-scale Internet companies and cloud service providers.
- Broadest, Most Complete Solutions in the Industry. We provide enterprises the broadest, most complete communications services solutions in the industry through our integrated software and IP voice network. Our large library of voice and text APIs enables our customers to incorporate into their products and services a broad range of capabilities not otherwise attainable.
- Purpose-Built IP Voice Network. Our Bandwidth Communications Platform's IP voice network, which we own and operate nationwide, supports our ability to scale at a reliable and consistent quality for the enterprises we serve. The control and scale we have over our own IP voice network integrated with our Bandwidth Communications Platform provides us distinct competitive advantages that include consistent high quality, indepth enterprise support, real-time network visibility and economies of scale. Our IP voice network supported approximately 27 billion minutes and 10 billion messages for the twelve months ended June 30, 2017 and approximately 52 million active phone numbers and 8 million 911-enabled phone numbers as of June 30, 2017.
- Deep Experience and Expertise in Voice and Messaging. The combination of our versatile software API platform and our IP voice network control allows us to offer not just best efforts, but best-in-class voice and messaging solutions for enterprises. Our senior leadership team has a combined 135 years of industry experience and an average tenure with Bandwidth of almost 10 years. Additionally, we have approximately 80 full-time software developers and engineers focused on voice and messaging, which represents approximately 25% of our employees.

- Growing, Long-Term Relationships with Low Customer Churn. We deliver comprehensive solutions that address the unique and complex needs of the enterprises we serve. As a result, these enterprises have continued to innovate and grow with our platform over extended timeframes. Our relationship with each of the enterprises we serve often expands across different product suites, divisions and use cases over time. Our customers include large enterprises and small and medium-sized businesses across various industries, and we rarely lose customers that have been on our platform for more than three months. For example, our largest enterprise customer has been on our platform for more than ten years. Based on surveys conducted after customer interactions, since January 1, 2017, our customers have expressed a 97% satisfaction rate.
- CPaaS-Based 911 Network Capabilities. We believe we are the only CPaaS software provider with 911 capabilities. We believe our 911 capabilities provide a significant advantage as compared to software platform providers that are enabling residential voice services through new connected device experiences. Moreover, our dynamic geospatial routing capability routes 911 calls based on a real-time location of the caller to produce industry-leading results.

Our Growth Strategy

- Grow Our Enterprise Customer Base. Building on our strong sales and marketing efficiency foundation of 181% in 2016, we plan to continue to grow and invest in our direct sales force and marketing to increase our enterprise customer base. We believe there is a substantial opportunity to increase our enterprise customer base across a broad range of industries and companies.
- Expand Existing Enterprise Relationships. We will continue to expand our relationships with our existing enterprise customers. For example, enterprises often initially purchase only our voice solution and later expand to also purchase our messaging and 911 services. Additionally, we are able to help enterprises scale efficiently and offer their solutions to more of their customers as they grow.
- Continue to Innovate Our Platform. We are committed to building on our track record of leveraging our innovative product capabilities to meet our customers' needs, just as we have done for 18 years, through dramatic waves of change in communications technology. We were early to deploy software-based networks and to offer hosted cloud-based voice services, while building out one of the fastest growing IP voice networks over the last ten years. Our team has continued to adapt to a dynamic environment to grow our business, and we intend to invest in continued development of our platform and product features to support new use cases such as VPAs and help our enterprise customers succeed as communications technologies evolve.
- Continue Our Focus on Enterprise Customer Satisfaction. We intend to continue focusing on delivering world-class services and support to the enterprises we serve to ensure a high level of satisfaction. We believe that satisfied customers provide vital product feedback, purchase additional services, renew contracts at a high rate and provide broad advocacy and new customer referrals for our business.

Our Customers

We have a broad and diversified customer base. We benefit from longstanding relationships with well-recognized enterprise customers, as well as small and medium-sized businesses. Our relationships with our top 20 customers average five years, with no single customer representing more than 8% of CPaaS revenue for the twelve months ended June 30, 2017, and our top ten customers accounting for less than 30% of CPaaS revenue for the same time period.

Our management is highly focused on creating and maintaining strategic partnerships beyond standard transactional customer relationships. We empower enterprises to create, scale and operate voice or text communications services across any mobile application or connected device and this reinforces our customer relationships.

The majority of our customers sign master service agreements ("MSAs") that contain standard terms and conditions, including billing and payment, default, termination, limitations of liability, confidentiality, assignment and notification, and other key terms and conditions. Customers order specific services in separate service order forms that incorporate the applicable MSA. Each service order form details the minimum contract duration, any applicable monthly recurring charge and applicable non-recurring charges. The terms and conditions for each order are also specified in the applicable service order form.

Customer Case Studies

ZipRecruiter

Challenge: Hiring platform, ZipRecruiter, wanted to be able to scale their new high-performing SMS Job Alerts feature, but their current provider could not offer the right support package and price structure to fit their large user base. Being able to scale effectively and efficiently was their top priority.

Solution: Bandwidth's team worked hand-in-hand with ZipRecruiter to migrate the SMS Job Alerts feature seamlessly and scale at a much faster rate due to fewer cost complexities, reliable APIs, high-quality message deliverability and lower cost.

Dialpad

Challenge: Dialpad's enterprise customers need to replace on-premises private branch exchange systems, which require physical infrastructure, regular maintenance and people to manage and which tie employees to desk phones, limiting their ability to collaborate on-the-go.

Solution: Dialpad integrates with our Bandwidth Communications Platform to deliver high-quality voice and messaging services for today's anywhere enterprise employee. Fast, scalable and entirely cloud-based, Dialpad relies on us to enable enterprises to connect their employees and provide them with the freedom to work anywhere.

Rover

Challenge: Rover.com connects pet parents with the nation's largest network of pet sitters and dog walkers. Through Rover, pet parents can discover, book and manage personalized care for their dogs, including pet sitting, dog walking, in-home dog boarding and doggy day care. Rover's initial communication was web-based, and users were notified via email when they had a new message. Rover wanted to add SMS and voice-calling functionality but found that its communications partner lacked the volume pricing it needed to scale with growing consumer demand.

Solution: We helped Rover to allow pet owners and sitters to communicate without disclosing their personal phone numbers. As a result, Rover now has access to a sufficient quantity of phone numbers nationwide, delivered through simple and flexible software APIs. Pet owners can check in with their pet sitter and schedule an appointment by phone call or text message, and pet sitters can send picture messages of pets to owners, all using anonymous phone numbers on their own mobile phones.

Kipsu

Challenge: Kipsu wanted to make it easier for both guests and hotel management to keep in touch throughout a guest's visit.

Solution: Kipsu chose Bandwidth's APIs for scalable, full-featured texting that could be incorporated quickly and easily into their existing application. Hotel guests benefit from the frictionless ease of texting to

order room service, book transportation or request local restaurant recommendations. Hotels see increased engagement, and Kipsu was able to scale immediately to accommodate the needs of their major hospitality brand customers.

Sales and Marketing

Our sales and marketing teams work together to identify and establish relationships with prospects, acquire new enterprise customers, expand relationships with existing enterprises and integrate them with our Bandwidth Communications Platform. Our marketing staff generates leads through our website, online marketing campaigns, webinars, sponsored events, white papers, public relations and other outbound lead development efforts. Our marketing staff also targets companies with products that could use our services for the first time or to displace our competitors. Our marketing initiatives enhance awareness and adoption of our services.

We engage potential customers and existing customers through an enterprise sales approach. Our sales executives directly engage C-level executives and other senior business, product and technical decision makers responsible for the end user experience and financial results at their enterprises. Our sales executives work to educate these decision makers and their teams about the benefits of using our Bandwidth Communications Platform to launch and scale robust communications experiences. Our sales team includes sales development, inside sales, field sales and sales engineering personnel.

As of June 30, 2017, we had 60 employees in our sales and marketing organization.

Research and Development

Our ability to compete depends in large part on our continuous commitment to R&D. We also seek to continuously enhance our existing services and develop new products and services. Our product and network teams are responsible for the design, development, testing and release of our platform. These teams closely coordinate with our executive management, which is responsible for creating a vision for our platform, and with our sales and marketing teams, which relay enterprise demands and possible new use cases or enhancements. Our development efforts focus on the availability and resiliency of our Bandwidth Communications Platform and our IP voice network, including infrastructure, ease-of-use and flexibility, end-user experience and ability to integrate with other enterprise systems. R&D expense totaled \$7.4 million, \$8.5 million and \$5.1 million for the years ended December 31, 2015 and 2016 and the six months ended June 30, 2017, respectively.

Competition

The CPaaS market is rapidly evolving and increasingly competitive. We believe that the principal competitive factors in our market are:

- platform scalability, reliability and performance;
- network control and quality;
- completeness of offering;
- ease of integration and programmability;
- · product features;
- customer support;
- ability to deliver measurable value and savings;
- the cost of deploying and using our service offerings;
- the strength of sales and marketing efforts;

- brand awareness and reputation; and
- credibility with product executives and developers.

We believe that we compete favorably based on the factors listed above and believe that none of our competitors currently competes directly with us across all our product offerings.

Our competitors fall into two primary categories:

- CPaaS companies, such as Twilio and Nexmo, that offer a narrower set of software APIs, less robust customer support and fewer other features while relying on third-party networks and physical infrastructure; and
- network service providers that offer limited developer functionality on top of their own networks and physical infrastructure, such as AT&T, Level 3 and Verizon.

Some of our competitors have greater financial, technical and other resources, greater geographic reach, greater name recognition, larger sales and marketing budgets and larger intellectual property portfolios. As a result, certain of our competitors may be able to respond more quickly and effectively than we can to new or changing opportunities, technologies, standards or enterprise requirements. In addition, some competitors may offer products or services that address one or a limited number of functions at lower prices, with greater depth than our services or geographies where we do not operate. With the introduction of new products and services and new market entrants, we expect competition to intensify in the future. Moreover, as we expand the scope of our platform, we may face additional competition.

Intellectual Property

We rely on a combination of patent, copyright, trademark and trade secret laws in the United States and other jurisdictions, as well as license agreements and other contractual protections, to protect our proprietary technology. We also rely on registered and unregistered trademarks to protect our brand.

As of June 30, 2017, we had eight U.S. patents and six U.S. patent applications pending. In addition, as of June 30, 2017, we had 20 registered trademarks and one pending trademark application in the United States.

We seek to protect our intellectual property rights by implementing a policy that requires our employees and independent contractors involved in development of intellectual property on our behalf to enter into agreements acknowledging that all works or other intellectual property generated or conceived by them on our behalf are our property, and assigning to us any rights, including intellectual property rights, that they may claim or otherwise have in those works or property, to the extent allowable under applicable law.

Despite our efforts to protect our technology and proprietary rights through intellectual property rights, licenses and other contractual protections, unauthorized parties may still copy or otherwise obtain and use our software and other technology. Any significant impairment of our intellectual property rights could harm our business or our ability to compete. Further, companies in the communications and technology industries may own large numbers of patents, copyrights and trademarks and may frequently threaten litigation, or file suit against us based on allegations of infringement or other violations of intellectual property rights. In the future, we may face allegations that we have infringed the intellectual property rights of third parties, including our competitors and non-practicing entities.

Employees

As of June 30, 2017, we had a total of 338 employees, all of whom are located in the United States. None of our employees are represented by a labor union or covered by a collective bargaining agreement. We have not experienced any work stoppages, and we consider our relations with our employees to be good.

Facilities

Our principal executive office is in Raleigh, NC and consists of approximately 125,000 square feet of space, including approximately 35,000 square feet of space subject to a facilities sharing agreement with Republic Wireless, under a lease that expires in July 2022. In addition to our headquarters, we lease space in Denver, CO and Rochester, NY, each of which are used for both our CPaaS and Other segments. We also maintain data centers located in Raleigh, NC (including our network operations center); Los Angeles, CA; Dallas, TX; Atlanta, GA; and New York, NY.

We lease all our facilities and do not own any real property. We may procure additional space in the future as we continue to add employees or expand geographically. We believe our facilities are adequate and suitable for our current needs and that, should it be needed, suitable additional or alternative space will be available to accommodate our operations.

Regulatory

General

We and the communications services that we provide through our software APIs are subject to many U.S. federal and state and foreign laws and regulations. These laws and regulations may involve telecommunications, as well as privacy, data protection, intellectual property, competition, consumer protection, taxation or other subjects. Many of the laws and regulations to which we and the communications services that we provide through our software APIs are subject are still evolving and being tested in courts and could be interpreted in ways that could harm our business. In addition, the application and interpretation of these laws and regulations often are uncertain, particularly in the new and rapidly evolving industry in which we operate. Because laws and regulations have continued to develop and evolve rapidly, it is possible that we may not be, or may not have been, compliant with each such applicable law or regulation.

Federal Telecommunications Regulation

The FCC has jurisdiction over interstate and international telecommunications services. We have obtained FCC authorization to provide services on a facilities and resale basis, as well as via a wireless telecommunications license.

Under the Communications Act of 1934, as amended by the Telecommunications Act of 1996 (the "1996 Act"), any entity, including cable television companies and electric and gas utilities, may enter any telecommunications market, subject to reasonable state regulation of safety, quality and consumer protection. The industry continues to evolve toward new services built upon IP technologies. With these technological advances, there have been challenges to the traditional regulatory structure under the 1996 Act. One of the challenges that has arisen is fraud and abuse in the form of illegal robocalling and unwanted text messaging. The FCC has initiated several proceedings to understand and address fraud and abuse, illegal robocalling and unwanted text messaging. Much of the FCC's efforts to thwart illegal robocalling involve or relate to the TCPA, which restricts telemarketing calls and the use of automatic text messages without the recipient's proper consent. The scope and interpretation of these laws and regulations continue to evolve and develop. If we do not comply with these laws or regulations or if we become liable under these laws or regulations due to the failure of our customers to comply with these laws by obtaining the recipient's proper consent, we could face direct liability.

VoIP Regulation. Some of our communications services provided through our software APIs may qualify as VoIP. The FCC has imposed various regulatory requirements on VoIP providers that previously applied only to traditional telecommunications providers, such as obligations to provide 911 functionality, to contribute to the federal universal service fund, to comply with regulations relating to local number portability, to abide by the FCC's service discontinuance rules, to contribute to the Telecommunications Relay Services fund and to abide by the regulations concerning Customer Proprietary Network Information, outage reporting, access for persons

with disabilities and the Communications Assistance for Law Enforcement Act. In some instances, these regulations indirectly affect us because they directly apply to our customers. Several state public utility commissions are conducting regulatory proceedings that could affect our rights and obligations, or the rights and obligations of our customers, with respect to IP-based voice applications. Specifically, some states have taken the position that the "local" component of VoIP service is subject to traditional regulations applicable to local telecommunications services, such as the obligation to pay intrastate universal service fees. We cannot predict whether the FCC or state public utility commissions will impose additional requirements, regulations or charges upon our provision of services related to IP communications.

Universal Service. Some of our services are subject to federal and state regulations that implement universal service support for access to communications services in rural and high-cost areas and to low-income consumers at reasonable rates; and access to advanced communications services by schools, libraries and rural health care providers. In some instances, these regulations indirectly affect us because they directly apply to our customers. The FCC assesses us a percentage of interstate and international revenue we receive from retail customers as our contribution to the Federal Universal Service Fund, which assessments we generally pass on to our customers. Additionally, the FCC has ruled that states may assess contributions to their state Universal Service Funds on VoIP providers' intrastate revenue. Any change in the assessment methodology may affect our revenue and expenses, but at this time it is not possible to predict the extent we would be affected, if at all.

Intercarrier Compensation. Telecommunications carriers compensate one another for traffic carried on each other's networks. Interexchange carriers pay access charges to local telephone companies for long distance calls that originate and terminate on local networks. Local telephone companies historically have charged one another for local and Internet-bound traffic terminating on each other's networks. The methodology by which carriers have compensated one another for exchanged traffic, whether it be for local, intrastate or interstate traffic, has been under review by the FCC for over a decade and continues to be subject to on-going reform efforts.

In November 2011, the FCC released its Universal Service Fund/Intercarrier Compensation Transformation Order (the "USF/ICC Transformation Order"). Along with addressing other matters, the USF/ICC Transformation Order established a prospective intercarrier compensation framework for terminating switched access and VoIP traffic. Under the USF/ICC Transformation Order and subsequent related FCC orders, most terminating switched access charges and all reciprocal compensation charges were capped at then-current levels, and will be reduced to zero over, as relevant to us, generally a six-year transition period that began July 1, 2012.

Pursuant to the USF/ICC Transformation Order, VoIP, while remaining unclassified as either an information or a telecommunications service, was prospectively categorized as either local or non-local traffic. If "local", then VoIP traffic is subject to reciprocal compensation; if "non-local", then it is subject to interstate rates, thus eliminating any intrastate access rate applicable to VoIP. The USF/ICC Transformation Order did not address the treatment of VoIP retroactively. During 2015, the FCC issued clarifications concerning the rating of VoIP traffic that were favorable to us. Those clarifications were appealed, and in November 2016 the appellate court vacated the FCC's 2015 clarification and ruled that additional action by the FCC is required. At this time, we cannot predict the outcome of the FCC actions.

State Telecommunications Regulation

The 1996 Act intended to increase competition in the telecommunications industry, especially in the local market. With respect to local services, incumbent local exchange carriers (or "ILECs") such as AT&T are required to allow interconnection to their incumbent networks and to provide access to network facilities, as well as several other pro-competitive measures.

State regulatory agencies have jurisdiction when our facilities and services are used to provide intrastate telecommunications services. A portion of our traffic may be classified as intrastate telecommunications and therefore subject to state regulation. We are authorized to provide competitive local exchange

telecommunications services in 49 states and the District of Columbia, and thus are subject to these additional regulatory regimes. Changes in applicable state regulations could affect our business.

In addition, we need to maintain interconnection agreements with ILECs where we wish to provide service, which are subject to approval by individual states and subject to state arbitration in the event of disputes. We expect that we should be able to negotiate or otherwise obtain renewals or successor agreements through adoption of others' contracts or through arbitration proceedings, although the rates, terms and conditions applicable to interconnection and the exchange of traffic with certain ILECs could change significantly in certain cases.

Legal Proceedings

In April 2014, Phone Recovery Services, LLC ("Phone Recovery Services") filed a complaint against us in the Superior Court of the District of Columbia. The complaint alleges that we failed to bill, collect and remit certain taxes and surcharges associated with the provision of 911 services pursuant to applicable laws of the District of Columbia. In November 2015, the Superior Court of the District of Columbia dismissed Phone Recovery Services' complaint with prejudice. Phone Recovery Services subsequently appealed, and we are currently awaiting a decision regarding Phone Recovery Services' appeal.

Phone Recovery Services, acting or purporting to act on behalf of applicable jurisdictions, or the applicable county or city itself, has filed similar lawsuits against us and/or one of our subsidiaries in the Superior Court of the State of Rhode Island, the Court of Common Pleas of Allegheny County, Pennsylvania and the District Court of Ramsey County, Minnesota that are currently in various stages of litigation. The case in Ramsey County, Minnesota was dismissed in November 2016; in August 2017, the Minnesota Court of Appeals affirmed that dismissal. Phone Recovery Services may seek review with the Minnesota Supreme Court. To date, we have not received any material adverse decision in connection with those matters.

We face similar lawsuits brought directly by various state and local governments alleging underpayment of 911 taxes and surcharges, although we understand that Phone Recovery Services is working in conjunction with each state or local government as a consultant on a contingency basis. The following county or municipal governments have named us in lawsuits associated with the collection and remittance of 911 taxes and surcharges: Birmingham Emergency Communications District, Alabama; Clayton County, Cobb County, DeKalb County, Fulton County, Gwinnett County, Macon-Bibb County, Georgia and Columbus Consolidated Government, Georgia (collectively, the "Georgia Cases"); Cook County and Kane County Illinois; City of Chicago, Illinois; the State of Illinois (collectively, the "Illinois Case"); and Beaver County, Berks County, Bucks County, Butler County, Chester Co., Clarion County, Cumberland County, Dauphin County, Delaware County, Lancaster County, Lebanon County, Mercer County, Somerset County, Washington County, Westmoreland County, and York County, Pennsylvania (collectively, the "Pennsylvania Cases"). The complaints allege that we failed to bill, collect and remit certain taxes and surcharges associated with 911 service pursuant to applicable laws. The Georgia Cases have been closed administratively during the appeal of a related case in the Georgia courts; the Georgia Cases may be reopened. The Pennsylvania Case in Butler County, Pennsylvania was dismissed in August 2016; the Pennsylvania Cases have been stayed until the appeal of the dismissal of the Butler County, Pennsylvania Case is resolved. The Illinois Case was dismissed in December 2016; Phone Recovery Services timely filed a notice of appeal and the appeal is underway.

In August 2016, we received a Civil Investigative Demand from the Consumer Protection Division of the North Carolina Department of Justice, though no formal complaint has been filed in connection with that investigation. The North Carolina Department of Justice is investigating the billing, collection and remission of certain taxes and surcharges associated with 911 service pursuant to applicable laws of the State of North Carolina.

In April 2016, we filed counterclaims against MCI Communications Services, Inc. d/b/a Verizon Business and Verizon Select Services, Inc. (collectively, "Verizon") in the United States District Court for the Northern

District of Texas. We are pursuing collection of unpaid intercarrier compensation charges for providing switched access services related to the exchange of telecommunications traffic with Verizon entities across the United States. Verizon has indicated that it intends to assert a counterclaim against us. We intend to contest any such counterclaim vigorously. Verizon's prior September 2014 complaint against us and other defendants regarding intercarrier compensation charges for providing switched access services related to the exchange of telecommunications traffic has been dismissed without prejudice, but remains subject to appeal.

MANAGEMENT

Executive Officers and Directors

The following table provides information regarding our executive officers and directors as of August 16, 2017:

Name	Age	Position
David A. Morken	48	Cofounder, Chief Executive Officer and Chairman
John C. Murdock	52	President and Director
Jeff Hoffman	48	Chief Financial Officer
Stephen Leonard	42	Chief Operating Officer
W. Christopher Matton	47	General Counsel
Henry R. Kaestner	47	Cofounder and Director
Brian D. Bailey	51	Director

David A. Morken is the Cofounder, Chairman and CEO of Bandwidth. Mr. Morken is also the Cofounder, Chairman and former CEO of Republic Wireless. Mr. Morken is the Cofounder of Durham Cares. Prior to founding Bandwidth in 1999, Mr. Morken served on active duty in the Marine Corps as a Judge Advocate and Headquarters Company Commander. Mr. Morken received a B.A. in Political Science from Oral Roberts University and a J.D. from the University of Notre Dame Law School. We believe that Mr. Morken is qualified to serve on our board of directors as our Cofounder and due to his knowledge of our company and our business.

John C. Murdock joined Bandwidth in 2008 and serves as President and board member. Mr. Murdock previously served as Bandwidth's General Counsel. Additionally, Mr. Murdock serves as a board member of Republic Wireless. Prior to joining Bandwidth, Mr. Murdock founded a specialized law firm with a national level complex civil litigation practice. As a Marine officer, Mr. Murdock served on active duty, including combat service in Operation Desert Shield/Storm. Mr. Murdock obtained a B.S. in Finance from Miami University of Ohio, with an NROTC scholarship and a J.D. from the University of Notre Dame Law School. We believe that Mr. Murdock is qualified to serve on our board of directors due to his knowledge of our company and our business.

Jeff Hoffman joined Bandwidth in 2011 and serves as Chief Financial Officer. Mr. Hoffman oversees all financial operations for Bandwidth, including accounting, treasury, tax, financial analysis and reporting and is responsible for developing and implementing financial systems and reporting structures. Mr. Hoffman brings more than 18 years of financial management experience and has held senior positions with public and leading private equity sponsored companies. Before joining Bandwidth, he served as Vice President of Financial Planning & Analysis for Hawaiian Telcom where he led the company's budgeting, financial modeling and management reporting functions. In addition, Jeff was a key contributor to Hawaiian Telcom's capital restructuring and listing on NASDAQ in 2010. Prior to Hawaiian Telcom, Mr. Hoffman served as the Director of Finance and Planning for Madison River Communications where he was instrumental in many mergers and acquisitions throughout the company's history including its eventual acquisition by CenturyLink in 2007. Jeff earned a B.A. in Economics and International Relations from the University of Wisconsin at Madison and an MBA from the Kellogg Graduate School of Management at Northwestern University.

Stephen Leonard joined Bandwidth in 2010 and serves as Chief Operating Officer, where his mission is to drive continual innovation around Bandwidth's communications API platform. For the past 20 years, Mr. Leonard has played a key role in the development of software platforms designed to modernize communications and media services. In 2004, Mr. Leonard founded GoldPocket Wireless, one of the first companies to launch short codes. GoldPocket was later acquired by mobile software platform provider,

Motricity. Mr. Leonard served as General Manager of Messaging for Motricity, leading the development of a messaging platform used by many of the top media and entertainment brands in the world. Mr. Leonard's prior experience developing software platforms for handling large-scale network and data system management has been a key factor in the success of Bandwidth's communications platform. He spent much of his early career as a software developer writing code for platforms ranging from financial reporting to interactive television. Mr. Leonard holds a B.S. in Computer Science, cum laude, from Stonehill College in Massachusetts.

W. Christopher Matton has served as General Counsel of Bandwidth since 2010. As General Counsel, Mr. Matton provides support and counsel for corporate, human resources, intellectual property, legal and regulatory matters. Prior to joining Bandwidth, Mr. Matton was a partner at Kilpatrick Stockton LLP. Mr. Matton also previously served on the founding team and board of managers of Veritas Collaborative, an eating disorder treatment hospital system. Mr. Matton has worked with companies ranging from early stage to publicly traded companies and has represented clients in connection with venture capital financings, private equity financings, mergers and acquisitions, public and private offerings of securities and other corporate matters. Mr. Matton earned a B.S. in Economics from the Wharton School of the University of Pennsylvania and a J.D. from Wake Forest University where he also served as the Executive Editor of the Wake Forest Law Review.

Henry R. Kaestner joined David Morken as Cofounder in 2001 when he merged Bandwidth International into Bandwidth.com and subsequently served as CEO until early 2008. Mr. Kaestner has served as a director of Bandwidth since 2001. Mr. Kaestner is a Cofounder and Managing Principal of Sovereign's Capital, a private investment firm headquartered in Raleigh, North Carolina with offices in Jakarta, Indonesia and Los Gatos, California. Mr. Kaestner previously served as the CEO of Bandwidth International, an international wholesale telecommunications broker based in London, England. Mr. Kaestner was also a founder of Chapel Hill Broadband, a U.S.-based consultant and broker that specialized in dark fiber and large wholesale transactions that was sold to Cantor Fitzgerald. In addition, Mr. Kaestner was a Founder and former President and CEO of Chapel Hill Brokers, an energy broker which achieved more than \$50 million in daily trade volume on more than 150 transactions, for clients including Morgan Stanley and Merrill Lynch. Chapel Hill Brokers was sold to APB Energy (now ICAP Energy) in 1999. Mr. Kaestner received a B.A. in international relations from the University of Delaware. We believe that Mr. Kaestner is qualified to serve on our board of directors as our Cofounder and due to his experience in the private equity industry and as an executive officer in other businesses.

Brian D. Bailey has served as a director of Bandwidth since February 2013. Mr. Bailey is a Cofounder and Managing Partner of Carmichael Partners, a private investment firm based in Charlotte, North Carolina. Prior to forming Carmichael Partners, he worked in private equity at The Carlyle Group in Washington, Forstmann Little & Co. in New York and Carousel Capital in Charlotte. In addition to his private equity background, Mr. Bailey previously held investment banking positions at Bowles Hollowell Conner & Co. in Charlotte and CS First Boston in New York and served in several government positions in Washington including Special Assistant to the President in the Office of the White House Chief of Staff and Director of Strategic Planning and Policy at the U.S. Small Business Administration. Mr. Bailey currently serves on the boards of Bandwidth, Bluerock Residential Growth REIT, Republic Wireless and the TDF Foundation. He has previously served on the boards of a number of private, public and nonprofit organizations. Mr. Bailey holds a B.A. degree from the University of North Carolina at Chapel Hill and an M.B.A. degree from the Stanford Graduate School of Business. We believe that Mr. Bailey is qualified to serve on our board of directors due to his experience in the private equity industry and as a director of public and private companies.

Family Relationships

There are no family relationships among any of our directors or executive officers.

Director Independence

Under the listing requirements and rules of , independent directors must comprise a majority of a listed company's board of directors within a specified period of the completion of this offering. In addition, the

rules of require that, subject to specified exceptions, each member of a listed company's audit, compensation and governance and nominating committees be independent.

Our board of directors has undertaken a review of its composition, the composition of its committees and the independence of each director. Based upon information requested from and provided by each director concerning his or her background, employment and affiliations, including family relationships, our board of directors has determined that prepared that the exercise of independent judgment in carrying out the responsibilities of a director and that each of these directors is "independent" as that term is defined under the applicable rules and regulations of the SEC and the listing requirements and rules of the independent in the current and prior relationships that each non-employee director has with our company and all other facts and circumstances our board of directors deemed relevant in determining their independence, including the beneficial ownership of our capital stock by each non-employee director.

Board Composition

Our board of directors consists of four members. In accordance with our amended and restated certificate of incorporation, our board of directors will be divided into three classes with staggered three-year terms. At each annual general meeting of stockholders, the successors to directors whose terms then expire will be elected to serve from the time of election and qualification until the third annual meeting following election. Our directors are divided among the three classes as follows:

- The Class I directors are , and their terms will expire at the annual general meeting of stockholders to be held in 2018;
- The Class II directors are , and their terms will expire at the annual general meeting of stockholders to be held in 2019; and
- The Class III directors are , and their terms will expire at the annual general meeting of stockholders to be held in 2020.

We expect that additional directorships resulting from an increase in the number of directors will be distributed among the three classes so that, as nearly as possible, each class will consist of one-third of the directors.

The division of our board of directors into three classes with staggered three-year terms may delay or prevent a change of our management or a change in control.

Board Oversight of Risk

One of the key functions of our board of directors is informed oversight of our risk management process. In particular, our board of directors is responsible for monitoring and assessing strategic risk exposure. Our executive officers are responsible for the day-to-day management of the material risks we face. Our board of directors administers its oversight function directly as a whole, as well as through various standing committees of our board of directors that address risks inherent in their respective areas of oversight. For example, our audit committee is responsible for overseeing the management of risks associated with our financial reporting, accounting and auditing matters; our compensation committee oversees the management of risks associated with our compensation policies and programs.

Controlled Company

Because Mr. Morken controls a majority of our outstanding voting power, we are a "controlled company" under the corporate governance rules of . Therefore, we are not required to have a majority of our board

of directors be independent, nor are we required to have a compensation committee or an independent nominating function. In light of our status as a controlled company. Additionally, as described in the section entitled "Description of Capital Stock—Anti-Takeover Provisions," so long as the outstanding shares of our Class B common stock represent a majority of the combined voting power of our common stock, Mr. Morken will be able to effectively control all matters submitted to our stockholders for a vote, as well as the overall management and direction of our company.

Board Committees

Our board of directors has established the following committees: an audit committee, a compensation committee and a governance and nominating committee. The composition and responsibilities of each committee are described below. Members serve on these committees until their resignation or until otherwise determined by our board of directors.

Audit Committee

Our audit committee provides oversight of our accounting and financial reporting process, the audit of our consolidated financial statements and our internal control function. Among other matters, the audit committee assists the board of directors in oversight of the independent auditors' qualifications, independence and performance; is responsible for the engagement, retention and compensation of the independent auditors; reviews the scope of the annual audit; reviews and discusses with management and the independent auditors the results of the annual audit and the review of our quarterly consolidated financial statements including the disclosures in our annual and quarterly reports filed with the SEC; reviews our risk assessment and risk management processes; establishes procedures for receiving, retaining and investigating complaints received by us regarding accounting, internal accounting controls or audit matters; approves audit and permissible non-audit services provided by our independent auditor; and reviews and approves related party transactions under Item 404 of Regulation S-K. In addition, our audit committee oversees our internal audit function.

The current members of our audit committee are , who is the chair of the committee, and . Our board of directors has determined that all members of our audit committee meet the requirements for financial literacy under the applicable rules and regulations of the SEC and . Our board of directors has determined that are audit committee financial experts as defined under the applicable rules of the SEC and have the requisite financial sophistication as defined under the rules and regulations of . of the members of our audit committee are independent directors as defined under the applicable rules and regulations of the SEC and .

Compensation Committee

Our compensation committee adopts and administers the compensation policies, plans and benefit programs for our executive officers and all other members of our executive team. In addition, among other things, our compensation committee annually evaluates, in consultation with the board of directors, the performance of our CEO, reviews and approves corporate goals and objectives relevant to compensation of our CEO and other executives and evaluates the performance of these executives in light of those goals and objectives. Our compensation committee also adopts and administers our equity compensation plans. The current members of our compensation committee are , who is the chair of the committee, and . of the members of our compensation committee are independent under the applicable rules and regulations of the SEC and , Section 16 of the Exchange Act and Section 162(m) of the Code.

Governance and Nominating Committee

Our governance and nominating committee is responsible for, among other things, making recommendations regarding corporate governance, the composition of our board of directors, identification,

evaluation and nomination of director candidates and the structure and composition of committees of our board of directors. In addition, our governance and nominating committee oversees our corporate governance guidelines, approves our committee charters, oversees compliance with our code of business conduct and ethics, contributes to succession planning, reviews actual and potential conflicts of interest of our directors and officers other than related party transactions reviewed by the audit committee and oversees the board self-evaluation process. Our governance and nominating committee is also responsible for making recommendations regarding non-employee director compensation to the full board of directors. The current members of our governance and nominating committee are , who is the chair of the committee, and of the members of our governance and nominating committee are independent under the rules and regulations of the SEC and

Compensation Committee Interlocks and Insider Participation

None of the members of our compensation committee is or has at any time during the past year been one of our officers or employees. None of our executive officers currently serves or in the past year has served as a member of the board of directors or compensation committee of any entity that has one or more executive officers serving on our board of directors or compensation committee.

Code of Business Conduct and Ethics

Prior to the completion of this offering, we expect to adopt a code of business conduct and ethics that will be applicable to all of our employees, officers and directors, including our principal executive officer, principal financial officer and principal accounting officer. The code of business conduct and ethics will be available on our website prior to the closing of this offering. The board of directors will be responsible for overseeing the code of business conduct and ethics and must approve any waivers for employees, executive officers and directors. We expect that any amendments or waivers will be disclosed on our website or in a current report on Form 8-K.

Director Compensation

Prior to this offering, we have generally not provided any cash compensation to our non-employee directors for their service on our board. We have a policy of reimbursing all of our non-employee directors for their reasonable out-of-pocket expenses in connection with attending board of directors and committee meetings.

We have approved a compensation program for non-employee directors to become effective following our initial public offering. Pursuant to this program, non-employee directors will receive the following cash compensation:

Annual Retainer for Board Membership	
Annual service on the board of directors	\$
Annual Retainer for Committee Membership	
Annual service as member of the audit committee (other than chair)	\$
Annual service as chair of the audit committee	\$
Annual service as member of the compensation committee (other than chair)	\$
Annual service as chair of the compensation committee	\$
Annual service as member of the governance and nominating committee (other than chair)	\$
Annual service as chair of the governance and nominating committee	\$

EXECUTIVE COMPENSATION

This section discusses the material components of the executive compensation program for our executive officers who are named in the "2016 Summary Compensation Table" below. In 2016, our "named executive officers" and their positions were as follows:

- David Morken, Chief Executive Officer;
- John Murdock, President;
- Chris Matton, General Counsel; and
- Jeff Hoffman, Chief Financial Officer.

We are an "emerging growth company," within the meaning of the JOBS Act, and have elected to comply with the reduced compensation disclosure requirements available to emerging growth companies under the JOBS Act.

2016 Summary Compensation Table

Name and Principal Position David Morken, Chief Executive Officer	<u>Year</u> 2016	Salary (\$) 375,000	Bonus (\$)(1) 100,000	Non-Equity Incentive Plan Compensation (\$)(2) 450,000	All Other Compensation (\$)(3)	Total 925,250
John Murdock, President	2016	304,890	100,000	208,580	_	613,470
Chris Matton, General Counsel	2016	289,877	75,000	173,955	7,950	546,782
Jeff Hoffman, Chief Financial Officer	2016	289,877	75,000	173,955	7,950	546,782

⁽¹⁾ Amounts shown represent discretionary cash bonuses paid based on our Spin-Off in November 2016. For additional information, refer to the discussion in the "Narrative Disclosure to 2016 Summary Compensation Table" below under the heading "—2016 Transaction Bonus Awards."

Narrative Disclosure to Summary Compensation Table

The primary elements of compensation for our named executive officers are base salary, annual performance bonuses and long-term equity-based compensation awards. The named executive officers also generally participate in employee benefit plans and programs that we offer to our other full-time employees on the same basis.

Base Salaries

We pay our named executive officers a base salary that is intended to provide a fixed component of compensation reflecting the executive's skill set, experience, role and responsibilities. Base salaries for our

⁽²⁾ Amounts shown represent annual cash performance bonuses earned for 2016. For additional information, refer to the discussion in the "Narrative Disclosure to 2016 Summary Compensation Table" below under the heading "—2016 Annual Incentive Compensation."

⁽³⁾ Amount shown represents 401(k) matching contributions. For additional information, refer to the discussion in the "Narrative Disclosure to 2016 Summary Compensation Table" below under the heading "—Retirement, Health, Welfare and Additional Benefits."

named executive officers have generally been set at levels deemed necessary to attract and retain the named executive officers and were originally established in each named executive officer's employment agreement or offer letter. The following table shows the annual base salaries for 2016 and 2017 of our named executive officers.

Name	2016 Annual Base Salary	2017 Annual Base Salary
David Morken	275.000	275,000
David Morken	375,000	375,000
John Murdock	304,890	340,000
Chris Matton	289,877	304,000
Jeff Hoffman	289,877	304,000

2016 Annual Incentive Compensation

Our named executive officers have the opportunity to earn annual cash bonuses to compensate them for attaining certain company and individual performance goals. The 2016 target bonus amounts for our named executive officers were 100% of annual base salary for Mr. Morken, and 50% of annual base salary for Mr. Hoffman, Mr. Matton and Mr. Murdock. Actual payout levels were determined in early 2017 based on overall 2016 performance, taking into account the Company's achievement of its financial and strategic objectives and the named executive officer's achievement of personal objectives established by the Company. The actual cash bonuses earned by our named executive officers for 2016 are reported under the "Non-Equity Incentive Plan Compensation" column of the 2016 Summary Compensation Table above.

2016 Transaction Bonus Awards

As part of their compensation for 2016, each of our named executive officers received a one-time discretionary transaction-related bonus based on the successful Spin-Off of Republic Wireless, Inc. in November 2016. These bonus amounts were earned as of November 2016 and were paid in December 2016. The amounts awarded to our named executive officers are reported under the "Bonus" column of the 2016 Summary Compensation Table above.

Equity Compensation

We generally offer stock options to our employees, including our named executive officers, as the long-term incentive component of our compensation program. We typically grant options to employees when they commence employment with us and may thereafter grant additional options in the discretion of our board of directors. Our stock options generally allow employees to purchase shares of our common stock at a price equal to the fair market value of our common stock on the date of grant, as determined by the board of directors, and may be intended to qualify as "incentive stock options" under the Internal Revenue Code.

Our stock options typically vest in equal annual installments over a four-year period, with the first such installment occurring on the first anniversary of the grant date (or an earlier vesting commencement date, if determined by the board of directors), subject to the holder's continued employment with us as of each applicable vesting date. From time to time, our board of directors may also construct alternate vesting schedules as it determines are appropriate to motivate particular employees. We did not award any stock options to our named executive officers during 2016.

In connection with this offering, we intend to adopt a 2017 Incentive Award Plan, referred to below as the 2017 Plan, in order to facilitate the grant of cash and equity incentives to directors, employees (including our named executive officers) and consultants of our company and certain of its affiliates and to enable our company and certain of its affiliates to obtain and retain services of these individuals, which is essential to our long-term success. For additional information about the 2017 Plan, please see the section entitled "2017 Incentive Award Plan" below.

Retirement, Health, Welfare and Additional Benefits

Our named executive officers are eligible to participate in our employee benefit plans and programs, including medical and dental benefits, flexible spending accounts, long-term care benefits, and short- and (other than Mr. Morken) long-term life insurance, to the same extent as our other full-time employees, subject to the terms and eligibility requirements of those plans. Our named executive officers are also eligible to participate in a separate long-term disability plan which we maintain for our senior executives. Mr. Morken also participates in a separate life insurance plan that we maintain.

We sponsor a 401(k) defined contribution plan in which our named executive officers may participate, subject to limits imposed by the Internal Revenue Code, to the same extent as our other full-time employees. Currently, we match % of contributions made by participants in the 401(k) plan up to a maximum company match of . All matching contributions are subject to vesting at the rate of approximately 33% per year of service.

Outstanding Equity Awards at 2016 Fiscal Year-End

		Option Awards			
Name	Grant Date	Number of Securities Underlying Unexercised Options (#) Exercisable	Number of Securities Underlying Unexercised Options (#) Unexercisable	Option Exercise Price (\$)	Option Expiration Date
David Morken	4/13/2012	135,000(1)	0	14.51	4/13/2022
John Murdock	10/2/2008	45,705(1)	0	14.51	10/2/2018
	10/2/2008	15,600(1)	0	14.51	10/2/2018
	7/26/2010	16,000(2)	0	14.51	7/26/2020
	3/15/2011	120,000(1)	0	14.51	3/15/2021
Chris Matton	7/26/2010	25,000(3)	0	14.51	7/26/2020
	7/26/2010	10,000(4)	0	14.51	7/26/2020
	3/15/2011	30,000(1)	0	14.51	3/15/2021
Jeff Hoffman	11/1/2011	32,609(1)	0	14.51	11/1/2021
	6/4/2014	23,682(4)	7,894	22.91	6/4/2024

¹⁾ The options vested in equal annual installments over a four-year period, with the first such installment occurring on the first anniversary of the grant date.

(2) The options were fully vested as of the grant date.

Employment Arrangements

We have entered into employment agreements or offer letters with each of our named executive officers. Certain key terms of these agreements are described below.

David Morken

We entered into an employment agreement with David Morken as of January 1, 2015 (as amended on March 9, 2017), which has an initial term until January 1, 2018 and which will automatically renew for additional

⁽³⁾ The options vested in annual installments over a four-year period, commencing on July 6, 2010, with the first such installment occurring on the second anniversary of the vesting commencement date and the subsequent installments occurring on the third and fourth anniversaries of the vesting commencement date.

⁽⁴⁾ The options vest in equal annual installments over a four-year period, with the first such installment occurring on the first anniversary of the grant date, provided that in the event of a change in control or corporate reorganization, in either case, following the occurrence of any underwritten public offering by our company of its equity securities (including this offering), any unvested portion of the options shall vest and become exercisable immediately prior to such event, subject to Mr. Hoffman's continued service to us.

one year periods unless either Mr. Morken or we give at least 60 days' notice of non-renewal to the other party. This agreement entitled Mr. Morken to receive an initial base salary of \$375,000 and the opportunity to earn an annual performance-based bonus, with a target of 100% of base salary, subject to the achievement of individual and company performance goals to be mutually agreed by our board and Mr. Morken at the beginning of each calendar year. Mr. Morken is also entitled to receive a cash bonus of \$750,000 upon the occurrence of our first firm commitment underwritten public offering resulting in gross proceeds of at least \$35 million that occurs during the term of the employment agreement, which we expect will be paid in connection with this offering. Upon a liquidity event in which there is a change of control of our company with a value of at least \$750 million (calculated on an enterprise basis) and the transaction commences during the term of the employment agreement and closes on or prior to December 31, 2023, Mr. Morken will additionally be entitled to receive a liquidity bonus as show in the table below (the "Liquidity Bonus"), subject to Mr. Morken's continued employment through the date of such liquidity event (or his earlier termination by us for any reason or his resignation for "Good Reason" (as defined in his employment agreement) following the commencement of negotiations regarding the potential transaction).

Value Calculated on Enterprise Basis	Lic	quidity Bonus
\$750,000,000—\$999,999,999	\$	5,000,000
\$1,000,000,000—\$1,249,999,999	\$	10,000,000
\$1,250,000,000—\$1,499,999,999	\$	12,500,000
\$1,500,000,000—\$1,749,999,999	\$	15,000,000
\$1,750,000,000—\$1,999,999,999	\$	17,500,000
\$2,000,000,000 or more	\$	20,000,000

If payments to Mr. Morken from us would constitute an "excess parachute payment" within the meaning of Section 280G of the Code, and would be subject to the excise tax imposed by Section 4999 of the Code, then such payments (including the Liquidity Bonus) would be reduced to the extent necessary to avoid the payment of any excess parachute payments and to avoid Mr. Morken being subject to the excise tax imposed by Section 4999 of the Code.

The employment agreement with Mr. Morken provides that any then outstanding and unvested stock options or shares of restricted stock will immediately vest, and the options will be exercisable for the remainder of their full original term, upon the earliest of (i) Mr. Morken's death during the term of the agreement, (ii) a change in control of our company, or (iii) the termination of Mr. Morken's employment by us other than for "Cause" (as defined in his employment agreement and including our decision to not renew the term of the employment agreement) or by Mr. Morken for Good Reason. If Mr. Morken's employment is terminated (i) by us other than for Cause, (ii) by Mr. Morken for Good Reason, or (iii) by Mr. Morken for any reason within 12 months following a change of control of our company that is not approved by at least a majority of our board of directors, then, subject to his execution of a general release of claims in our favor, Mr. Morken is entitled to receive 150% of his then-current base salary plus 150% of his target bonus for the year of termination, payable over an 18 month period following the termination. If Mr. Morken is terminated by us other than for Cause, he will also be entitled to receive company-paid basic medical insurance premiums for 18 months following his termination and a lump sum equal to 18 months of premiums for the term life insurance coverage then in effect. Mr. Morken has agreed to refrain from disclosing our confidential information during or at any time following his employment with us and from competing with us or soliciting our employees or customers during his employment and for twelve months following termination of his employment.

John Murdock

We entered into an employment agreement with John Murdock, effective October 1, 2008, which has a current term that will expire on January 1, 2018 and which will automatically renew for additional one year periods unless either Mr. Murdock or we give at least 90 days' notice of non-renewal to the other party. This agreement entitled Mr. Murdock to receive an initial base salary of \$250,000 and the opportunity to earn a

performance-based bonus, with a target of \$100,000, which will be considered and paid in 4 quarterly installments, subject to the achievement of individual and company performance goals.

The employment agreement provides that if we terminate Mr. Murdock without cause (as generally described in his employment agreement), Mr. Murdock will be entitled to receive 12 months of his then-current base salary. If Mr. Murdock terminates the employment agreement, he is entitled to receive six months of his then-current base salary. In the event of a termination of the employment agreement without cause, Mr. Murdock will be eligible to vest on a prorated basis in the portion of his stock options that would have otherwise vested in the twelve months following such termination.

Chris Matton

We entered into an employment agreement with Chris Matton, effective as of May 3, 2010, which has a current term that will expire on July 6, 2018, and which will automatically renew for additional one year periods unless either Mr. Matton or we give at least 90 days' notice of non-renewal to the other party. This agreement entitled Mr. Matton to receive an initial base salary of \$250,000 and the opportunity to earn an annual performance-based bonus, with a target of \$125,000, subject to the achievement of individual and company performance goals.

The employment agreement provides that if Mr. Matton's employment is terminated (i) by us without Cause or (ii) by Mr. Matton for "Good Reason" (as such capitalized terms are defined in his employment agreement), then Mr. Matton will be entitled to receive 12 months of base salary continuation. In the event of a termination of his employment without Cause, Mr. Matton will be eligible to vest on a prorated basis in the portion of his stock options that would have otherwise vested in the twelve months following such termination. Upon a sale or merger of our company, a stock exchange listing or public trading of our company's stock (including this offering), or other similar material event, all stock options shall vest in full.

Jeff Hoffman

We entered into an offer letter agreement with Mr. Hoffman, dated as of September 16, 2011, which provides for at-will employment. This agreement entitled Mr. Hoffman to an initial base salary of \$250,000 and the opportunity to earn an annual performance-based bonus, with a target of 50% of Mr. Hoffman's base salary, subject to the achievement of management by objective performance goals. Pursuant to the terms of his offer letter agreement, if Mr. Hoffman's employment is terminated (i) by us without "Cause," or (ii) by Mr. Hoffman for "Good Reason," (as such capitalized terms are defined in his employment agreement), then, subject to his execution of a general release of claims in our favor, Mr. Hoffman is entitled to receive six months of base salary continuation.

Incentive Plans

Our 2017 Incentive Award Plan

Effective prior to the first public trading date of our Class A common stock, we expect to have adopted and, our stockholders are expected to have approved, the 2017 Incentive Award Plan (the "2017 Plan"), under which we may grant cash and equity-based incentive awards to eligible service providers in order to attract, retain and motivate the persons who make important contributions to our company. The material terms of the 2017 Plan are summarized below

Eligibility and Administration. Our employees, consultants and directors, and employees and consultants of our subsidiaries, will be eligible to receive awards under the 2017 Plan. The 2017 Plan will be administered by our board of directors, which may delegate its duties and responsibilities to one or more committees of our directors and/or officers (referred to collectively as the plan administrator below), subject to the limitations

imposed under the 2017 Plan, Section 16 of the Exchange Act, stock exchange rules and other applicable laws. The plan administrator will have the authority to take all actions and make all determinations under the 2017 Plan, to interpret the 2017 Plan and award agreements and to adopt, amend and repeal rules for the administration of the 2017 Plan as it deems advisable. The plan administrator will also have the authority to determine which eligible service providers receive awards, grant awards and set the terms and conditions of all awards under the 2017 Plan, including any vesting and vesting acceleration provisions, subject to the conditions and limitations in the 2017 Plan.

Shares Available for Awards. An aggregate of shares of our Class A common stock will initially be available for issuance under the 2017 Plan. No more than shares of Class A common stock may be issued under the 2017 Plan upon the exercise of incentive stock options. Shares of Class A common stock issued under the 2017 Plan may be authorized but unissued shares, shares purchased on the open market or treasury shares.

If an award under the 2017 Plan expires, lapses or is terminated, exchanged for cash, surrendered, repurchased, canceled without having been fully exercised or forfeited, any unused shares subject to the award will again be available for new grants under the 2017 Plan. Awards granted under the 2017 Plan in substitution for any options or other stock or stock-based awards granted by an entity before the entity's merger or consolidation with us or our acquisition of the entity's property or stock will not reduce the shares of Class A common stock available for grant under the 2017 Plan, but will count against the maximum number of shares of Class A common stock that may be issued upon the exercise of incentive stock options.

In addition, the maximum aggregate grant date fair value as determined in accordance with FASB ASC Topic 718 (or any successor thereto), of awards granted to any non-employee director for services as a director pursuant to the 2017 Plan during any fiscal year may not exceed \$ (or, in the fiscal year of any director's initial service, \$). The plan administrator may, however, make exceptions to such limit on director compensation in extraordinary circumstances, subject to the limitations in the 2017 Plan.

Awards. The 2017 Plan provides for the grant of stock options, including incentive stock options ("ISOs") and nonqualified stock options ("NSOs"), stock appreciation rights ("SARs"), restricted stock, dividend equivalents, restricted stock units, ("RSUs"), and other stock or cash based awards. Certain awards under the 2017 Plan may constitute or provide for payment of "nonqualified deferred compensation" under Section 409A of the Code. All awards under the 2017 Plan will be set forth in award agreements, which will detail the terms and conditions of awards, including any applicable vesting and payment terms and post-termination exercise limitations. A brief description of each award type follows.

- Stock Options and SARs. Stock options provide for the purchase of shares of our Class A common stock in the future at an exercise price set on the grant date. ISOs, by contrast to NSOs, may provide tax deferral beyond exercise and favorable capital gains tax treatment to their holders if certain holding period and other requirements of the Code are satisfied. SARs entitle their holder, upon exercise, to receive from us an amount equal to the appreciation of the shares subject to the award between the grant date and the exercise date. The plan administrator will determine the number of shares of Class A common stock covered by each option and SAR, the exercise price of each option and SAR and the conditions and limitations applicable to the exercise of each option and SAR. The exercise price of a stock option or SAR will not be less than 100% of the fair market value of the underlying share on the grant date (or 110% in the case of ISOs granted to certain significant stockholders), except with respect to certain substitute awards granted in connection with a corporate transaction. The term of a stock option or SAR may not be longer than ten years (or five years in the case of ISOs granted to certain significant stockholders). The maximum aggregate number of shares of Class A common stock with respect to one or more options or SARs that may be granted to any one person during any fiscal year of the company will be
- Restricted Stock and RSUs. Restricted stock is an award of nontransferable shares of our Class A common stock that remain forfeitable unless and until specified conditions are met and which may be

subject to a purchase price. RSUs are contractual promises to deliver shares of our Class A common stock in the future, which may also remain forfeitable unless and until specified conditions are met and may be accompanied by the right to receive the equivalent value of dividends paid on shares of our Class A common stock prior to the delivery of the underlying shares. The plan administrator may provide that the delivery of the shares of Class A common stock underlying RSUs will be deferred on a mandatory basis or at the election of the participant. The terms and conditions applicable to restricted stock and RSUs will be determined by the plan administrator, subject to the conditions and limitations contained in the 2017 Plan.

• Other Stock or Cash Based Awards. Other stock or cash based awards are awards of cash, fully vested shares of our Class A common stock and other awards valued wholly or partially by referring to, or otherwise based on, shares of our Class A common stock or other property. Other stock or cash based awards may be granted to participants and may also be available as a payment form in the settlement of other awards, as standalone payments and as payment in lieu of compensation to which a participant is otherwise entitled. The plan administrator will determine the terms and conditions of other stock or cash based awards, which may include any purchase price, performance goal, transfer restrictions and vesting conditions

Performance Criteria. The plan administrator may select performance criteria for an award to establish performance goals for a performance period. Performance criteria under the 2017 Plan may include, but are not limited to, the following: net earnings or losses (either before or after one or more of interest, taxes, depreciation, amortization, and non-cash equity-based compensation expense); gross or net sales or revenue or sales or revenue growth; net income (either before or after taxes) or adjusted net income; profits (including but not limited to gross profits, net profits, profit growth, net operation profit or economic profit), profit return ratios or operating margin; budget or operating earnings (either before or after taxes or before or after allocation of corporate overhead and bonus); cash flow (including operating cash flow and free cash flow or cash flow return on capital); return on assets; return on capital or invested capital; cost of capital; return on stockholders' equity; total stockholder return; return on sales; costs, reductions in costs and cost control measures; expenses; working capital; earnings or loss per share; adjusted earnings or loss per share; price per share or dividends per share (or appreciation in or maintenance of such price or dividends); regulatory achievements or compliance; implementation, completion or attainment of objectives relating to research, development, regulatory, commercial, or strategic milestones or developments; market share; economic value or economic value added models; division, group or corporate financial goals; customer satisfaction/growth; customer service; employee satisfaction; recruitment and maintenance of personnel; human resources management; supervision of litigation and other legal matters; strategic partnerships and transactions; financial ratios (including those measuring liquidity, activity, profitability or leverage); debt levels or reductions; sales-related goals; financing and other capital raising transactions; cash on hand; acquisition activity; investment sourcing activity; and marketing initiatives, any of which may be measured in absolute terms or as compared to any incremental increase or decrease. Such performance goals also may be based solely by reference to the company's performance or the performance of a subsidiary, division, business segment or business unit of the company or a subsidiary, or based upon performance relative to performance of other companies or upon comparisons of any of the indicators of performance relative to performance of other companies. When determining performance goals, the plan administrator may provide for exclusion of the impact of an event or occurrence which the plan administrator determines should appropriately be excluded, including, without limitation, non-recurring charges or events, acquisitions or divestitures, changes in the corporate or capital structure, events unrelated to the business or outside of the control of management, foreign exchange considerations, and legal, regulatory, tax or accounting changes.

Certain Transactions. In connection with certain corporate transactions and events affecting our Class A common stock, including a change in control, or change in any applicable laws or accounting principles, the plan administrator has broad discretion to take action under the 2017 Plan to prevent the dilution or enlargement of intended benefits, facilitate the transaction or event or give effect to the change in applicable laws or accounting

principles. This includes canceling awards for cash or property, accelerating the vesting of awards, providing for the assumption or substitution of awards by a successor entity, adjusting the number and type of shares subject to outstanding awards and/or with respect to which awards may be granted under the 2017 Plan and replacing or terminating awards under the 2017 Plan. In addition, in the event of certain non-reciprocal transactions with our stockholders, the plan administrator will make equitable adjustments to the 2017 Plan and outstanding awards as it deems appropriate to reflect the transaction.

Plan Amendment and Termination. Our board of directors may amend or terminate the 2017 Plan at any time; however, no amendment, other than an amendment that increases the number of shares available under the 2017 Plan, may materially and adversely affect an award outstanding under the 2017 Plan without the consent of the affected participant and stockholder approval will be obtained for any amendment to the extent necessary to comply with applicable laws. Further, the plan administrator can, without the approval of our stockholders, amend any outstanding stock option or SAR to reduce its price per share. The 2017 Plan will remain in effect until the tenth anniversary of its effective date, unless earlier terminated by our board of directors. No awards may be granted under the 2017 Plan after its termination.

Foreign Participants, Claw-Back Provisions, Transferability and Participant Payments. The plan administrator may modify awards granted to participants who are foreign nationals or employed outside the United States or establish subplans or procedures to address differences in laws, rules, regulations or customs of such foreign jurisdictions. All awards will be subject to any company claw-back policy as set forth in such claw-back policy or the applicable award agreement. Except as the plan administrator may determine or provide in an award agreement, awards under the 2017 Plan are generally non-transferrable, except by will or the laws of descent and distribution, or, subject to the plan administrator's consent, pursuant to a domestic relations order, and are generally exercisable only by the participant. With regard to tax withholding obligations arising in connection with awards under the 2017 Plan, and exercise price obligations arising in connection with the exercise of stock options under the 2017 Plan, the plan administrator may, in its discretion, accept cash, wire transfer or check, shares of our common stock that meet specified conditions, a promissory note, a "market sell order," such other consideration as the plan administrator deems suitable or any combination of the foregoing.

2010 Equity Compensation Plan

Our board of directors and stockholders have approved our 2010 Equity Compensation Plan (the "2010 Plan"), under which we may grant stock options and other stock-based awards to employees, directors and consultants of our company or its affiliates. We have reserved a total of 1,336,510 shares of our Class A common stock for issuance under the 2010 Plan.

Following the effectiveness of the 2017 Plan, we will not make any further grants under the 2010 Plan. However, the 2010 Plan will continue to govern the terms and conditions of the outstanding awards granted under it. As discussed above, we anticipate that shares of our Class A common stock subject to awards granted under the 2010 Plan that are forfeited, lapse unexercised or are settled in cash and which following the effective date of the 2017 Plan are not issued under the 2010 Plan will be available for issuance under the 2017 Plan.

Administration

Our board of directors administers the 2010 Plan and has the authority to determine recipients of awards and the terms of awards granted under the 2010 Plan, to interpret the 2010 Plan and awards outstanding thereunder, and to make changes to awards outstanding under the 2010 Plan. The board of directors may delegate its authority under the 2010 Plan to a committee.

Types of Awards

The 2010 Plan provides for the grant of non-qualified and incentive stock options, restricted stock and other stock-based awards to employees, officers, directors, consultants and other service providers of our company. As

of the date of this prospectus, only awards of incentive stock options and non-qualified stock options are outstanding under the 2010 Plan.

Certain Transactions

If certain changes are made in, or events occur with respect to, our Class A common stock, the 2010 Plan and outstanding awards will be appropriately adjusted in the class, number and, as applicable, exercise price of securities as determined by the 2010 Plan administrator. In the event of certain corporate transactions of our company, including a consolidation, merger, or a liquidation, the 2010 Plan administrator may make equitable adjustments in the class, number, terms and conditions, and, as applicable, exercise price of securities of outstanding awards.

Amendment and Termination

Our board of directors, at any time and from time to time, may amend or terminate the 2010 Plan or any portion thereof from time to time, provided that no amendment or discontinuance of the 2010 Plan or any provision thereof shall, without the written consent of the participant, adversely affect (as determined by the 2010 Plan administrator) any award previously granted to such participant under the 2010 Plan. Furthermore, no amendment, without approval by our stockholders, shall alter the group of persons eligible to participate in the 2010 Plan, increase the maximum number of shares available for issuance pursuant to awards granted under the 2010 Plan, extend the period during which incentive stock options may be granted beyond the date that is 10 years following the effective date of the 2010 Plan, limit or restrict the powers of the 2010 Plan administrator with respect to the administration of the plan, change the eligibility of who may be granted incentive stock options or increase the limit or value of shares for which an eligible participant may be granted an incentive stock option, materially increase the benefits accruing to the participants under the 2010 Plan or change any provisions of the 2010 Plan related to amending or terminating the 2010 Plan.

2001 Stock Option Plan

Our board of directors and stockholders have approved our 2001 Stock Option Plan (the "2001 Plan"), under which we may grant stock options (both non-qualified and incentive stock options) to purchase shares of our Class B common stock to employees, directors and consultants of our company or its affiliates. Following the effectiveness of the 2010 Plan, we did not make any further grants under the 2001 Plan. However, the 2001 Plan will continue to govern the terms and conditions of the outstanding awards granted under it.

Administration

Our board of directors administers the 2001 Plan and has the authority to determine recipients of awards and the terms of awards granted under the 2001 Plan, to interpret the 2001 Plan and awards outstanding thereunder, and to make changes to awards outstanding under the 2001 Plan. The board of directors may delegate its authority under the 2001 Plan to a committee.

Certain Transactions

If certain changes are made in, or events occur with respect to, our Class B common stock, the 2001 Plan and outstanding awards will be appropriately adjusted in the class, number and, as applicable, exercise price of securities to the extent that the 2001 Plan administrator determines, in good faith, that such an adjustment is necessary or appropriate.

Amendment and Termination

We may, at any time, terminate the 2001 Plan or make such changes in or additions to the 2001 Plan as we deem advisable without further action on the part of our stockholders, provided that no such termination or

amendment shall adversely affect or impair any then-outstanding option without the consent of such holder and provided further that any increase in the number of shares of stock covered by the 2001 Plan shall be subject to the approval of our stockholders.

Director Compensation

Our or our subsidiaries' officers, employees, consultants or advisors who also serve as directors do not receive additional compensation for their service as directors. Our directors who are not our or our subsidiaries' officers, employees, consultants or advisors, who we refer to as our non-employee directors, will receive cash and equity-based compensation for their services as directors.

The following table sets forth in summary form information concerning the compensation that we paid or awarded during the year ended December 31, 2016 to each of our non-employee directors:

	Fees Earned	
	or Paid in	
	Cash	Total
Name	(\$)	(\$)
Brian Bailey(1)	\$ 120,000	\$120,000

(1) Amounts paid in respect of Mr. Bailey's service as a director were paid to Carmichael Partners, a private investment firm based in Charlotte, North Carolina.

Our Board of Directors will approve the initial terms of our non-employee director compensation program, which is expected to consist of the following:

- an annual retainer of \$
- an additional annual retainer of \$ for service as the chair of any standing committee; and
- an annual equity-based award granted under our 2017 Plan, having a value as of the grant date of approximately \$

Non-employee directors will also receive reimbursement for out-of-pocket expenses associated with attending board or committee meetings and director and officer liability insurance coverage. Each director will be fully indemnified by us for actions associated with being a director to the fullest extent permitted under Delaware law.

CERTAIN RELATIONSHIPS AND RELATED PARTY TRANSACTIONS

Our Board of Directors expects to adopt a written statement of policy, effective upon completion of this offering, for the evaluation of and the approval, disapproval and monitoring of transactions involving us and "related persons." For the purposes of the policy, "related persons" will include our executive officers, directors and director nominees or their immediate family members, or shareholders owning five percent or more of our outstanding common shares and their immediate family members.

Transactions with Republic Wireless

Reorganization Agreement

In connection with the Spin-Off, we and Republic Wireless entered into a Reorganization Agreement (the "Reorganization Agreement") to provide for, among other things, the principal corporate transactions (including the internal restructuring) required to effect the Spin-Off, certain conditions to the Spin-Off and provisions governing the relationship between us and Republic Wireless with respect to and resulting from the Spin-Off.

The Reorganization Agreement provides for mutual indemnification obligations, which are designed to make Republic Wireless financially responsible for substantially all of the liabilities that existed relating to the Republic Wireless business at the time of the Spin-Off together with certain other specified liabilities, as well as for all liabilities incurred by Republic Wireless after the Spin-Off, and to make us financially responsible for all potential liabilities of Republic Wireless which are not related to the Republic Wireless business, including, for example, any liabilities arising as a result of Republic Wireless having been a division of Bandwidth, together with certain other specified liabilities. These indemnification obligations exclude any matters relating to taxes, employee matters and other intercompany agreements. For a description of the allocation of tax-related obligations, please see "—Tax Sharing Agreement" below.

In addition, the Reorganization Agreement provided for each of Republic Wireless and us to preserve the confidentiality of all confidential or proprietary information of the other party for five years following the Spin-Off, subject to customary exceptions, including disclosures required by law, court order or government regulation.

Tax Sharing Agreement

We entered into a Tax Sharing Agreement with Republic Wireless that governs our and Republic Wireless' respective rights, responsibilities and obligations with respect to taxes and tax benefits, the filing of tax returns, the control of audits and other tax matters. References in this summary (i) to the terms "tax" or "taxes" mean U.S. federal, state, local and foreign taxes as well as any interest, penalties, additions to tax or additional amounts in respect of such taxes and (ii) to the term "Tax-related losses" refer to losses arising from the failure of the Spin-Off and related restructuring transactions to be tax-free.

Under the Tax Sharing Agreement, except as described below, (i) we are allocated all taxes attributable to Bandwidth (excluding Republic Wireless) and all taxes attributable to Republic Wireless for a pre-Spin-Off period, that are reported on any consolidated, combined or unitary tax return, and (ii) each of Bandwidth and Republic Wireless is allocated all taxes attributable to it that are reported on any tax return (including any consolidated, combined or unitary tax return) that includes only itself or any of its respective affiliates and subsidiaries. Special rules apply, however, as follows:

• We are allocated any taxes and Tax-related losses that result from the Spin-Off and related restructuring transactions, except that Republic Wireless is allocated any such taxes or Tax-related losses that (i) result primarily from, individually or in the aggregate, a breach by Republic Wireless of any of its covenants relating to the Spin-Off and related restructuring transactions, or (ii) result from the application of Section 355(e) of the Code to the Spin-Off as a result of the treatment of the Spin-Off as part of a plan (or series of related transactions) pursuant to which one or more persons acquire, directly or indirectly, a 50% or greater interest in the stock of Republic Wireless; and

• We and Republic Wireless are each allocated 50% of any transfer taxes arising from the Spin-Off and related restructuring transactions.

We and Republic Wireless are restricted by certain covenants related to the Spin-Off and related restructuring transactions. These restrictive covenants require that neither we, Republic Wireless nor any member of our or their respective group take, or fail to take, any action if such action, or failure to act:

- would be inconsistent with or prohibit certain restructuring transactions related to the Spin-Off from qualifying for tax-free treatment for U.S. federal income tax purposes to us and our subsidiaries;
- would be inconsistent with or prohibit the Spin-Off from qualifying as a tax-free transaction under Section 355, Section 368(a)(1)(D) and related provisions of the Code to us, our subsidiaries and our stockholders; or
- would be inconsistent with, or otherwise cause any person to be in breach of, any representation, covenant, or material statement made in connection with the tax opinion delivered to us relating to the qualification of the Spin-Off as a tax-free transaction under Section 355, Section 368(a)(1)(D) and related provisions of the Code.

Further, each party is restricted from taking any position for tax purposes that is inconsistent with the tax opinion obtained in connection with the Spin-Off.

The parties must indemnify each other for taxes and losses allocated to them under the Tax Sharing Agreement and for taxes and losses arising from a breach by them of their respective covenants and obligations under the Tax Sharing Agreement.

Transition Services Agreements

In connection with the Spin-Off, we and Republic Wireless entered into the Transition Services Agreements, pursuant to which we provide Republic Wireless with specified services, including:

- insurance administration;
- other services typically performed by our legal, tax, accounting, and internal audit departments; and
- such other services as we may obtain from our officers, employees and consultants in the management of our operations that Republic Wireless may from time to time request or require.

In addition, we provide to Republic Wireless certain technical and information technology services (including management information systems, computer, data storage, and network services).

In addition, Republic Wireless provides us with specified services, including insurance administration support, billing and collections support, certain customer support related to high customer impacting events associated with our Phonebooth service, other technical support and certain legal services related to intellectual property.

Republic Wireless pay us, and we pay Republic Wireless, an agreed-upon services fee under the Transition Services Agreements. We and Republic Wireless each also reimburse the other for direct out-of-pocket costs incurred by the other party for third-party services. We and Republic Wireless evaluate all charges for reasonableness semi-annually and make adjustments to these charges as we mutually agree. For the six months ended June 30, 2017, we paid Republic Wireless \$0.1 million and Republic Wireless paid us \$0.5 million under the Transition Services Agreement. Prior to January 1, 2017, the Transition Services Agreement did not exist and as a result, prior to January 1, 2017, no payments were made or due.

The Transition Services Agreements continue in effect until the close of business on the second anniversary of the Spin-Off, unless earlier terminated (1) by Republic Wireless at any time on at least 30 days' prior written

notice, (2) by us upon written notice to Republic Wireless following a change in control or certain bankruptcy or insolvency-related events affecting Republic Wireless or (3) by Republic Wireless, upon written notice to us, following certain changes in control of us or our being the subject of certain bankruptcy or insolvency—related events. However, Republic Wireless' obligation to provide certain customer support related to high customer-impacting events associated with our Phonebooth service continues in effect only until the close of business on the first anniversary of the Spin-Off.

Facilities Sharing Agreement

In connection with the Spin-Off, we entered into a Facilities Sharing Agreement (the "Facilities Sharing Agreement") with Republic Wireless pursuant to which Republic Wireless shares our office facilities located at 940 Main Campus Drive, Raleigh, North Carolina through May 2022. Republic Wireless pays a sharing fee for use of the office facilities based on the amounts paid by us to our landlord and sublandlord, respectively, and an estimate of the usage of the office facilities by or on behalf of Republic Wireless. For the six months ended June 30, 2017, Republic Wireless paid us \$0.4 million pursuant to the Facilities Sharing Agreement. The Facilities Sharing Agreement will continue in effect until May 2022, unless earlier terminated (1) by us upon written notice to Republic Wireless following a default by Republic Wireless of any of its material obligations under the Facilities Sharing Agreement, which default remains unremedied for 30 days after written notice of such default is provided, (2) by Republic Wireless upon written notice to us, following certain changes in control of us or our being the subject of certain bankruptcy or insolvency-related events or (3) by us upon written notice to Republic Wireless, following certain changes in control of Republic Wireless or Republic Wireless being the subject of certain bankruptcy or insolvency-related events.

Employee Matters Agreement

In connection with the Spin-Off, we entered into an Employee Matters Agreement (the "Employee Matters Agreement") with Republic Wireless. The Employee Matters Agreement addresses customary matters associated with the transition of employees from employment with us to employment with Republic Wireless, including health, welfare and other similar benefits provided to such employees prior to and following the Spin-Off.

Master Services Agreement

In connection with the Spin-Off, we entered into a Master Services Agreement (the "Master Services Agreement") with Republic Wireless pursuant to which, on a month-to-month basis, we provide Republic Wireless with certain telecommunications services. These telecommunications services include inbound calling, outbound calling, text messaging and 911 services. The Master Services Agreement, as well as the related service order form, rate sheet, and terms and conditions each is consistent with the terms and conditions we make available to our other customers and prospective customers. We provide Republic Wireless with these telecommunications services pursuant to the Master Services Agreement at fair market value. For the six months ended June 30, 2017, Republic Wireless paid us \$1.1 million pursuant to the Master Services Agreement. Republic Wireless can choose to terminate the Master Services Agreement at any time.

Consulting Services Agreement

On February 22, 2010, we entered into a consulting agreement with Carmichael Investment Partners, LLC ("Carmichael"), pursuant to which we pay Carmichael a monthly fee of \$10,000 for consulting and strategic advisory services. This agreement is expected to be terminated in connection with this offering.

Bowen-Carmichael Letter Agreement

We are party to a letter agreement, dated as of November 23, 2016, by and among James A. Bowen, Susan Bowen and Carmichael. The letter agreement gives each of Mr. Bowen, Ms. Bowen and Carmichael the right to

purchase a number of shares equal to his, her or its pro rata portion of any shares issued by us upon the exercise of certain options previously granted to our employees, directors, officers and consultants. The applicable pro rata portion is determined as of the date of exercise of any applicable option and equals the percentage of our outstanding capital stock owned by Mr. Bowen, Ms. Bowen or Carmichael. The letter agreement will expire upon the completion of this offering.

Investors' Rights Agreement

We are party to an Investors' Rights Agreement, dated as of February 22, 2011, which provides, among other things, that certain holders of our capital stock have the right to demand that we file a registration statement or request that their shares of our capital stock be covered by a registration statement that we are otherwise filing. The parties to the Investors' Rights Agreement include Carmichael, entities affiliated with James Bowen and Susan Bowen, and certain non-executive employees. See the section titled "Description of Capital Stock—Registration Rights." Additionally, the Investors' Rights Agreement provides that the stockholders party thereto have a right of first refusal for any proposed offering of securities in an amount up to such stockholder's then-current ownership percentage, in accordance with the terms of the agreement. The right of first refusal will terminate immediately prior to the completion of this offering.

Buy-Sell Agreements

Substantially all of our stockholders who are not parties to the Investors' Rights Agreement are parties to buy-sell agreements by and between such stockholder and Bandwidth.com, Inc. Each buy-sell agreement provides, among other things, that such stockholder agrees to vote all of its shares of our capital stock in the manner described therein with respect to the size and composition of our board of directors. These agreements will terminate upon the closing of this offering.

Voting Agreement

We are party to a voting agreement, dated as of February 22, 2011, which provides, among other things, that each of the parties thereto agrees to vote all of the shares of our capital stock they hold in the manner described therein with respect to the size and composition of our board of directors. This agreement will terminate upon the closing of this offering.

Indemnification Agreements

Our amended and restated certificate of incorporation provides that we will indemnify our directors and officers to the fullest extent permitted by law. In addition, we expect to enter into indemnification agreements with all of our directors and executive officers prior to the completion of this offering.

Executive Compensation and Employment Arrangements

For a description of the compensation arrangements we have with our executive officers, please read the section titled "Executive Compensation."

Directed Share Program

The underwriters have reserved for sale, at the initial public offering price, up to shares of Class A common stock, or approximately % of the shares being offered by us pursuant to this prospectus, for sale to our directors, officers and employees and certain other persons associated with us, as designated by us. The directed share program will not limit the ability of our directors, officers and their family members, or holders of more than 5% of our capital stock, to purchase more than \$120,000 in value of our Class A common stock. We do not currently know the extent to which these related persons will participate in our directed share program, if at all, or the extent to which they will purchase more than \$120,000 in value of our Class A common stock.

PRINCIPAL STOCKHOLDERS

The following table sets forth, as of , 2017, information regarding beneficial ownership of our capital stock by:

- each person, or group of affiliated persons, known by us to beneficially own more than 5% of our Class A common stock or Class B common stock:
- each of our named executive officers;
- · each of our directors; and
- all of our executive officers and directors as a group.

Beneficial ownership is determined according to the rules of the SEC and generally means that a person has beneficial ownership of a security if he, she or it possesses sole or shared voting or investment power of that security, including options that are currently exercisable or exercisable within 60 days of , 2017. Except as indicated by the footnotes below, we believe, based on the information furnished to us, that the persons named in the table below have sole voting and investment power with respect to all shares of Class B common stock shown that they beneficially own, subject to community property laws where applicable. The information does not necessarily indicate beneficial ownership for any other purpose, including for purposes of Sections 13(d) and 13(g) of the Securities Act of 1933, as amended (the "Securities Act").

Our calculation of the percentage of beneficial ownership prior to this offering gives effect to the Pre-IPO Reorganization and is based on shares of our Class A common stock and shares of our Class B common stock outstanding as of , 2017. We have based our calculation of the percentage of beneficial ownership after this offering and assuming completion of the Pre-IPO Reorganization on shares of our Class A common stock and shares of our Class B common stock outstanding immediately after the completion of this offering (assuming no exercise of the underwriters' over-allotment option).

Common stock subject to stock options currently exercisable or exercisable within 60 days of , 2017, are deemed to be outstanding for purposes of computing the percentage ownership of the person holding these options and the percentage ownership of any group of which the holder is a member but are not deemed outstanding for computing the percentage of any other person.

Unless otherwise noted below, the address for each of the stockholders in the table below is c/o Bandwidth.com, Inc., 900 Main Campus Drive, Suite 500, Raleigh, North Carolina 27606.

		ber of ares	Percentage of Shares Beneficially Owned(1)			Percentage of Total Voting Power(1)				
Name of Beneficial Owner	Own	icially ed(1)	Before Offer	ing	After Offer	ing	Before Offer	ing	After Offer	ing
7	Class A	Class B	Class A	Class B	Class A	Class B	Class A	Class B	Class A	Class B
Executive Officers and Directors:										
David A. Morken(2)			%	%	%	%	%	%	%	%
John C. Murdock(3)			%	%	%	%	%	%	%	%
Jeff Hoffman(4)			%	%	%	%	%	%	%	%
Stephen Leonard(5)			%	%	%	%	%	%	%	%
W. Christopher Matton(6)			%	%	%	%	%	%	%	%
Henry R. Kaestner(7)			%	%	%	%	%	%	%	%
Brian D. Bailey(8)			%	%	%	%	%	%	%	%
All executive officers and directors as										
a group			%	%	%	%	%	%	%	%
5% Stockholders:										
Carmichael Investment Partners										
LLC(9)			%	%	%	%	%	%	%	%
James Bowen(10)			%	%	%	%	%	%	%	%
Susan Bowen(11)			%	%	%	%	%	%	%	%

Calculated after giving effect to the Pre-IPO Reorganization

Consists of (i) shares of Class B common stock held of record by Mr. Morken, (ii) shares of Class B common stock held of record by Mr. Morken, as trustee of the David Morken 2014 Charitable Remainder Unitrust, (iii) shares of Class B common stock held of record by Mr. Morken, as trustee of the 2014 David Morken Irrevocable GST Trust, (iv) shares of Class B common stock held of record by the 2015 Irrevocable GST Trust, Chrishelle Morken, as trustee, and (v) outstanding options that are exercisable within 60 days of , 2017.

Consists of (i) shares of Class B common stock held of record by Mr. Murdock, (ii) shares of Class B common stock shares of Class B common stock subject to

Consists of (i) shares of Class B common stock held of record by Mr. Murdock, as trustee of the John C. Murdock Family Line Trust, (iii) shares of Class B common stock held of record by Mr. Murdock, as trustee of Murdock Trust 'D' u/a dated May 16, 2005, as amended, (iv) shares of Class B common stock subject to outstanding options that are exercisable within 60 days of , 2017, (v) shares of Class B common stock subject to warrants that are exercisable within 60 days of , 2017 and (vi) shares of Class B common stock that Mr. Murdock has the option to purchase from Mr. Morken that are reisable within 60 days of 2017.

shares of Class B common stock subject to outstanding options that are exercisable within 60 days of shares of Class B common stock subject to outstanding options that are exercisable within 60 days of shares of Class B common stock subject to outstanding options that are exercisable within 60 days of shares of Class B common stock subject to outstanding options that are exercisable within 60 days of 2017. exercisable within 60 days of

2017 Consists of

, 2017. Consists of

, 2017 and (ii) Consists of (i) shares of Class B common stock subject to warrants that are exercisable within 60 days of

shares of Class B common stock held of record by Mr. Kaestner, (ii) Consists of (i) Evans Young IV, (iii) shares of Class B common stock held of record by Mr. Kaestner, as custodian for Ford Evans Young IV, (iii) shares of Class B common stock held of record by Mr. Kaestner, as custodian for Caroline Young, (iv) shares of Class by Mr. Kaestner, as custodian for Kate Young, (v) shares of Class B common stock held of record by Mr. Kaestner, as custodian for Alice Young, (vi) common stock held of record by Mr. Kaestner, as custodian for Eloise Young, (vii) shares of Class B common stock held of record by Mr. Kaestner, as custodian for Eloise Young, (vii) shares of Class B common stock held of record by Mr. Kaestner, as shares of Class B common stock held of record shares of Class B common stock held of record by Mr. Kaestner, as custodian for Eloise Young, (vii) shares of Class B common stock held of record by Mr. Kaestner, as custodian for Henry Young, (viii) shares of Class B common stock held of record by Mr. Kaestner, as custodian for Henry Young, (viii) shares of Class B common stock held of record by Mr. Kaestner, as trustee of the 2007 Benjamin Henry Kaestner IV Irrevocable Trust, (ix) shares of Class B common stock held of record by Mr. Kaestner, as trustee of the 2007 Graham Reed Kaestner Irrevocable Trust, and (x) shares of Class B common stock held of record by Mr. Kaestner, as shares of Class B common trustee of the 2007 Joseph Rice Kaestner Irrevocable Trust.

Consists of shares held by the Carmichael Entities identified in Note (8). Brian D. Bailey and Kevin J. Martin are the managing partners of Carmichael Bandwidth LLC and Carmichael Partners LLC. and share voting and dispositive power with respect to the shares held by the Carmichael Entities and Carmichael Partners LLC.

Consists of (i) shares of Series A preferred stock held by Carmichael Investment Partners LLC ("CIP") that will be converted into shares of Class B common stock immediately after the completion of this offering, (ii) shares of Class B common stock held by CIP, (iii) shares of Class B common stock held by Carmichael Investment Partners II, LLC ("CIP II"), (iv) shares of Class B common stock held by Carmichael Investment Partners III, LLC ("CIP III") and, together with CIP and CIP II, the "Carmichael Investment Partners III, LLC ("CIP III") and, together with CIP and CIP II, the "Carmichael Investment Partners III, LLC ("CIP III") and, together with CIP and CIP II, the "Carmichael Investment Partners III, LLC ("CIP III") and together with CIP and CIP II, the "Carmichael Investment Partners III, LLC ("CIP III") and together with CIP and CIP II, the "Carmichael Investment Partners III, LLC ("CIP III") and together with CIP and CIP II, the "Carmichael Investment Partners III, LLC ("CIP III") and together with CIP and CIP II, the "Carmichael Investment Partners III, LLC ("CIP III") and together with CIP and CIP II, the "Carmichael Investment Partners III, LLC ("CIP III") and together with CIP and CIP III and CIP III and together with CIP and CIP III and together with CIP and CIP III and together with shares of Class B common stock held by Carmichael Partners LLC and

- (vi) shares of Class B common stock subject to outstanding options that are exercisable within 60 days of , 2017, which are held personally by Kevin J. Martin, but the economic value of which will transfer to Carmichael Partners LLC. Carmichael Bandwidth LLC is the managing member of each of the Carmichael Entities. The address for each of the Carmichael Entities and Carmichael Partners LLC is c/o Carmichael Investment Partners LLC, 4725 Piedmont Row Drive, Suite 210, Charlotte, NC 28210.

 Consists of (i) shares of Class B common stock held of record by Mr. Bowen, (ii) shares of Class B common stock subject to outstanding warrants that are exercisable within 60 days of , 2017, (iii) shares of Class B common stock held by First Trust Capital Partners, LLC, (iv) shares of Class B common stock held by FT Bandwidth Ventures, LLC, and (v) shares of Class B common stock held by FT Bandwidth Ventures, LLC and FT Bandwidth Ventures II, LLC is 120 East Liberty Drive, Suite 400, Wheaton, II. 60187.
- shares of Class B common stock held of record by Ms. Bowen and (ii) , 2017. (11) Consists of (i) within 60 days of shares of Class B common stock subject to outstanding warrants that are exercisable

DESCRIPTION OF CAPITAL STOCK

General

As of the closing of this offering, after giving effect to the Pre-IPO Reorganization, our authorized capital stock will consist of shares of common stock, par value \$0.001 per share, and shares of preferred stock, par value \$0.001 per share. Our common stock will be divided into two classes, Class A common stock and Class B common stock. Following this offering, our authorized Class A common stock will consist of shares and our authorized Class B common stock will consist of shares.

The following description of our capital stock and provisions of our amended and restated certificate of incorporation and amended and restated bylaws are summaries and are qualified by reference to the amended and restated certificate of incorporation and amended and restated bylaws that will become effective immediately prior to the closing of this offering. Copies of these documents will be filed with the Securities and Exchange Commission as exhibits to our registration statement, of which this prospectus forms a part. The description of our capital stock reflects changes to our capital structure that will occur upon the closing of this offering.

Class A Common Stock and Class B Common Stock

As of , 2017, there were (i) shares of our Class A common stock outstanding and held of record by stockholders and (ii) shares of Class B common stock outstanding and held of record by stockholders, assuming completion of the Pre-IPO Reorganization immediately prior to the closing of this offering.

Voting Rights

Holders of our Class A common stock and Class B common stock have identical rights, provided that, except as otherwise expressly provided in our amended and restated certificate of incorporation or required by applicable law, on any matter that is submitted to a vote of our stockholders, holders of our Class A common stock are entitled to one vote per share of Class A common stock and holders of our Class B common stock are entitled to ten votes per share of Class B common stock. Holders of shares of Class A common stock and Class B common stock will vote together as a single class on all matters (including the election of directors) submitted to a vote of stockholders, except that there will be a separate vote of our Class A common stock and Class B common stock in the following circumstances:

- if we were to seek to amend our amended and restated certificate of incorporation to increase or decrease the par value of a class of our common stock, then that class would be required to vote separately to approve the proposed amendment; and
- if we were to seek to amend our amended and restated certificate of incorporation in a manner that alters or changes the powers, preferences or special rights of a class of our common stock in a manner that affected its holders adversely, then that class would be required to vote separately to approve the proposed amendment.

Upon the completion of this offering, under our amended and restated certificate of incorporation, we may not increase or decrease the authorized number of shares of Class A common stock or Class B common stock without the affirmative vote of the holders of a majority of the combined voting power of the outstanding shares of Class A common stock and Class B common stock, voting together as a single class. In addition, we may not issue any shares of Class B common stock, unless that issuance is approved by the affirmative vote of the holders of a majority of the outstanding shares of Class B common stock

We have not provided for cumulative voting for the election of directors in our amended and restated certificate of incorporation.

Economic Rights

Except as otherwise expressly provided in our amended and restated certificate of incorporation or required by applicable law, shares of Class A common stock and Class B common stock will have the same rights and privileges and rank equally, share ratably and be identical in all respects as to all matters, including, without limitation, those described below.

Dividends. Any dividend or distributions paid or payable to the holders of shares of Class A common stock and Class B common stock shall be paid pro rata, on an equal priority, pari passu basis, unless different treatment of the shares of each such class is approved by the affirmative vote of the holders of a majority of the outstanding shares of the applicable class of stock treated adversely, voting separately as a class; provided, however, that if a dividend or distribution is paid in the form of Class A common stock or Class B common stock (or rights to acquire shares of Class A common stock or Class B common stock), then the holders of the Class A common stock shall receive Class A common stock (or rights to acquire shares of Class A common stock) and holders of Class B common stock shall receive Class B common stock (or rights to acquire shares of Class B common stock).

Liquidation. In the event of our liquidation, dissolution or winding-up, upon the completion of the distributions required with respect to any series of preferred stock that may then be outstanding, our remaining assets legally available for distribution to stockholders shall be distributed on an equal priority, pro rata basis to the holders of Class A common stock and Class B common stock.

Subdivisions and Combinations. If we subdivide or combine in any manner outstanding shares of Class A common stock or Class B common stock, then the outstanding shares of all common stock will be subdivided or combined in the same proportion and manner.

Change of Control Transaction. In connection with any change of control, the holders of Class A common stock and Class B common stock will be treated equally and identically with respect to shares of Class A common stock or Class B common stock owned by them, unless different treatment of the shares of each class is approved by the affirmative vote of the holders of a majority of the outstanding shares of Class A common stock and Class B common stock, each voting separately as a class.

Conversion

Each share of Class B common stock is convertible at any time at the option of the holder into one share of Class A common stock. In addition, each share of Class B common stock will convert automatically into one share of Class A common stock upon any transfer, whether or not for value and whether voluntary or involuntary or by operation of law, except for certain transfers described in our amended and restated certificate of incorporation, including, without limitation, certain transfers for tax and estate planning purposes.

Preferred Stock

Under the terms of our amended and restated certificate of incorporation that will become effective upon the closing of this offering, our board of directors is authorized to direct us to issue shares of preferred stock in one or more series without stockholder approval. Our board of directors has the discretion to determine the rights, preferences, privileges and restrictions, including voting rights, dividend rights, conversion rights, redemption privileges and liquidation preferences, of each series of preferred stock.

The purpose of authorizing our board of directors to issue preferred stock and determine its rights and preferences is to eliminate delays associated with a stockholder vote on specific issuances. The issuance of preferred stock could adversely affect the voting power of holders of our common stock and the likelihood that such holders will receive dividend payments and payments upon liquidation. The issuance of preferred stock,

while providing flexibility in connection with possible acquisitions, future financings and other corporate purposes, could have the effect of making it more difficult for a third-party to acquire, or could discourage a third-party from seeking to acquire, a majority of our outstanding voting stock. Upon the closing of this offering, there will be no shares of preferred stock outstanding, and we have no present plans to issue any shares of preferred stock.

Options

As of June 30, 2017, we had outstanding options to purchase (i) an aggregate of 146,985 shares of our Class B common stock under our 2001 Plan, at a weighted-average exercise price of \$14.36 per share, (ii) an aggregate of 1,294,969 shares of our Class A common stock under our 2010 Plan, at a weighted-average exercise price of \$16.75 per share and (iii) zero shares of our Class A common stock under out 2017 Plan.

Restricted Stock Units

As of , 2017, we had no restricted stock units outstanding under our 2010 Plan.

Registration Rights

We entered into an Investors' Rights Agreement with the holders of shares of our common stock issuable upon conversion of the shares of our Series A preferred stock and certain holders of our Old Class A common stock, which we refer to as registrable shares. Under the Investors' Rights Agreement, holders of registrable shares can demand that we file a registration statement and/or can request that their registrable shares be covered by a registration statement that we are otherwise filing, as described below.

Demand Registration Rights. At any time after 180 days after the closing of this offering, the holders of registrable shares entitled to demand registration rights may request that we register all or a portion of their registrable shares for sale under the Securities Act, so long as the request for such registration is for at least 25% of all registrable shares then outstanding (or a lesser percentage if the anticipated aggregate offering price would exceed \$10 million). We will effect the registration as requested unless, in the good faith judgment of our board of directors, such registration should be delayed. We may be required to effect two of these registrations. In addition, when we are eligible for the use of Form S-3, or any successor form, holders of registrable shares entitled to demand registration rights may make unlimited requests that we register all or a portion of their registrable shares for sale under the Securities Act on Form S-3, or any successor form, having an anticipated aggregate offering price, net of selling expenses, of at least \$3 million so long as the request for registration is for at least 20% of all registrable shares then outstanding.

Incidental Registration Rights. In addition, if at any time after this offering we register any shares of our common stock, the holders of all registrable shares are entitled to notice of the registration and to include all or a portion of their registrable shares in the registration.

Other Provisions. In the event that any registration in which the holders of registrable shares participate pursuant to the Investors' Rights Agreement is an underwritten public offering, the number of registrable shares to be included may, in specified circumstances, be limited due to market conditions.

We will pay all registration expenses related to any demand or incidental registration, other than underwriting discounts, selling commissions and the fees and expenses of the selling stockholders' own counsel, other than the reasonable fees and disbursements of one counsel for the selling stockholders. Our Investors' Rights Agreement contains customary cross-indemnification provisions, pursuant to which we are obligated to indemnify the selling stockholders in the event of material misstatements or omissions in the registration statement attributable to us, and they are obligated to indemnify us for material misstatements or omissions in the registration statement attributable to them.

Anti-Takeover Provisions

Upon the closing of this offering, we will be subject to Section 203 of the Delaware General Corporation Law. Subject to certain exceptions, Section 203 prevents a publicly held Delaware corporation from engaging in a "business combination" with any "interested stockholder" for three years following the date that the person became an interested stockholder, unless the interested stockholder attained such status with the approval of our board of directors or unless the business combination is approved in a prescribed manner. A "business combination" includes, among other things, a merger or consolidation involving us and the "interested stockholder" and the sale of more than 10% of our assets. In general, an "interested stockholder" is any entity or person beneficially owning 15% or more of our outstanding voting stock and any entity or person affiliated with or controlling or controlled by such entity or person.

Removal of Directors

Our amended and restated certificate of incorporation and our amended and restated bylaws provide that a director may be removed only for cause and only by the affirmative vote of the holders of at least $66 \frac{2}{3}\%$ of the votes that all of our stockholders would be entitled to cast in an annual election of directors. Any vacancy on our board of directors, including a vacancy resulting from an enlargement of our board of directors, may be filled only by vote of a majority of our directors then in office.

The limitations on the removal of directors and filling of vacancies could make it more difficult for a third party to acquire, or discourage a third party from seeking to acquire, control of our company.

Super-Majority Voting

The Delaware General Corporation Law provides generally that the affirmative vote of a majority of the shares entitled to vote on any matter is required to amend a corporation's certificate of incorporation or bylaws, unless a corporation's certificate of incorporation or bylaws, as the case may be, requires a greater percentage. Our amended and restated bylaws may be amended or repealed by a majority vote of our board of directors or the affirmative vote of the holders of at least $66 \frac{2}{3}\%$ of the votes that all of our stockholders would be entitled to cast in an annual election of directors. In addition, the affirmative vote of the holders of at least $66 \frac{2}{3}\%$ of the votes which all our stockholders would be entitled to cast in an election of directors is required to amend or repeal or to adopt any provisions inconsistent with any of the provisions of our amended and restated certificate of incorporation described in this paragraph and the prior two paragraphs.

Stockholder Action; Special Meeting of Stockholders

Our amended and restated certificate of incorporation provides that any action required or permitted to be taken by our stockholders must be effected at a duly called annual or special meeting of such stockholders and may not be effected by any consent in writing by such stockholders. Our amended and restated certificate of incorporation and our amended and restated bylaws also provide that, except as otherwise required by law, special meetings of our stockholders can only be called by our chairman of the board, our Chief Executive Officer or our board of directors.

Authorized but Unissued Shares

The authorized but unissued shares of our common stock and preferred stock are available for future issuance without stockholder approval, subject to any limitations imposed by the listing standards of . These additional shares may be used for a variety of corporate finance transactions, acquisitions and employee benefit plans. The existence of authorized but unissued and unreserved common stock and preferred stock could make more difficult or discourage an attempt to obtain control of us by means of a proxy contest, tender offer, merger or otherwise.

Transfer Agent and Registrar

The transfer agent and registrar for our Class A common stock will be

Listing

Our Class A common stock has been approved for listing on the under the symbol " ".

SHARES ELIGIBLE FOR FUTURE SALE

Prior to this offering, there has been no public market for our Class A common stock, and we cannot predict the effect, if any, that market sales of shares of our Class A common stock or the availability of shares of our Class A common stock for sale will have on the market price of our Class A common stock prevailing from time to time. Future sales of our Class A common stock in the public market, or the availability of such shares for sale in the public market, could adversely affect market prices prevailing from time to time. As described below, only a limited number of shares of Class A common stock will be available for sale shortly after this offering due to contractual and legal restrictions on resale. Nevertheless, sales of our Class A common stock in the public market after such restrictions lapse, or the perception that those sales may occur, could adversely affect the prevailing market price at such time and our ability to raise equity capital in the future.

After giving effect to the Pre-IPO Reorganization, based on the number of shares outstanding as of shares of Class A common stock and shares of Class B common stock will be outstanding (or shares of Class A common stock if the underwriters exercise their option to purchase additional shares of Class A common stock in full). Of the outstanding shares, all the shares of Class A common stock sold in this offering will be freely transferrable without restriction or registration under the Securities Act, except that any shares held by our affiliates, as that term is defined in Rule 144 under the Securities Act, may only be sold in compliance with the limitations described below.

The shares of Class B common stock outstanding as of , 2017 will be restricted as a result of securities laws or lock-up agreements as described below. "Restricted securities" as defined under Rule 144 were issued and sold by us in reliance on exemptions from the registration requirements of the Securities Act. These shares of Class B common stock may be sold in the public market only if registered or pursuant to an exemption from registration, such as Rule 144 or Rule 701 under the Securities Act. Subject to the volume and other restrictions of Rule 144 or Rule 701, these shares will be available for sale in the public market as follows:

- shares of Class B common stock will be immediately available for sale in the public market, following conversion to Class A common stock;
- beginning on the date of this prospectus, all shares of Class A common stock sold in this offering will be immediately available for sale in the public market; and
- beginning 181 days after the date of this prospectus, the remainder of the outstanding shares of Class A common stock and shares of Class B common stock will be eligible for sale in the public market from time to time thereafter, subject in some cases to the volume and other restrictions of Rule 144, as described below.

Lock-Up Agreements

All of our directors and executive officers and the holders of substantially all of our securities have entered or will enter into lock-up agreements under which they agree, subject to certain exceptions, not to sell, transfer or dispose of, directly or indirectly, any shares of our common stock or any securities convertible into or exercisable or exchangeable for shares of our common stock without the prior written consent of Morgan Stanley & Co. LLC for a period of 180 days after the date of this prospectus, subject to possible extension under certain circumstances. Morgan Stanley & Co. LLC may, in its discretion, release any of the securities subject to the lock-up agreements with the underwriters at any time. These agreements are described in the section titled "Underwriters."

Rule 144

In general, under Rule 144 as currently in effect, once we have been subject to the public company reporting requirements of Section 13 or Section 15(d) of the Exchange Act for at least 90 days, a person who is not deemed

to have been one of our affiliates for purposes of the Securities Act at any time during the 90 days preceding a sale and who has beneficially owned the shares of our Class A common stock proposed to be sold for at least six months is entitled to sell those shares without complying with the manner of sale, volume limitation or notice provisions of Rule 144, subject to compliance with the public information requirements of Rule 144. If such a person has beneficially owned the shares of Class A common stock proposed to be sold for at least one year, including the holding period of any prior owner other than our affiliates, then that person would be entitled to sell those shares of Class A common stock without complying with any of the requirements of Rule 144.

In general, under Rule 144, as currently in effect, our affiliates or persons selling shares of our Class A common stock on behalf of our affiliates are entitled to sell upon expiration of the lock-up agreements described above, within any three-month period, a number of shares of Class A common stock that does not exceed the greater of:

- 1% of the number of shares of our Class A common stock then outstanding, which will equal approximately shares immediately after this offering assuming no exercise of the underwriters' over-allotment option; and
- the average weekly trading volume of our Class A common stock during the four calendar weeks preceding the filing of a notice on Form 144 with respect to that sale.

Sales under Rule 144 by our affiliates or persons selling shares of our Class A common stock on behalf of our affiliates are also subject to certain manner of sale provisions and notice requirements and to the availability of current public information about us.

Rule 701

Rule 701 generally allows a stockholder who purchased shares of our capital stock pursuant to a written compensatory plan or contract and who is not deemed to have been an affiliate of our company during the immediately preceding 90 days to sell these shares in reliance upon Rule 144, but without being required to comply with the public information, holding period, volume limitation or notice provisions of Rule 144. Rule 701 also permits affiliates of our company to sell their Rule 701 shares under Rule 144 without complying with the holding period requirements of Rule 144. All holders of Rule 701 shares, however, are required to wait until 90 days after the date of this prospectus before selling those shares pursuant to Rule 701. Moreover, substantially all Rule 701 shares are subject to lock-up agreements with the underwriters as described above and under the section titled "Underwriters" and will not become eligible for sale until the expiration of those agreements.

Registration Rights

The holders of approximately shares of our outstanding capital stock, or their transferees, are entitled to certain rights with respect to the registration of those shares under the Securities Act. For a description of these registration rights, please see "Description of Capital Stock—Registration Rights." If these shares are registered, they will be freely tradable without restriction under the Securities Act, subject to the Rule 144 limitations applicable to affiliates, and a large number of shares may be sold into the public market.

Registration Statement on Form S-8

We intend to file a registration statement on Form S-8 under the Securities Act promptly after the completion of this offering to register shares of our Class A common stock subject to options and restricted stock units outstanding, as well as reserved for future issuance, under our equity compensation plans. The registration statement on Form S-8 is expected to become effective immediately upon filing, and shares of our Class A common stock covered by the registration statement will then become eligible for sale in the public market, subject to the Rule 144 limitations applicable to affiliates, vesting restrictions and any applicable market standoff agreements and lock-up agreements. See the section titled "Executive Compensation—Incentive Plans" for a description of our equity compensation plans.

MATERIAL U.S. FEDERAL INCOME TAX CONSEQUENCES TO NON-U.S. HOLDERS OF OUR CLASS A COMMON STOCK

The following is a summary of the material U.S. federal income tax consequences to non-U.S. holders (as defined below) of the acquisition, ownership and disposition of our Class A common stock issued pursuant to this offering, but does not purport to be a complete analysis of all potential tax effects. The effects of other U.S. federal tax laws, such as estate and gift tax consequences, and any applicable state, local or non-U.S. tax laws are not discussed. This discussion is based on the Code, Treasury Regulations promulgated thereunder, judicial decisions, and published rulings and administrative pronouncements of the Internal Revenue Service ("IRS"), all as in effect as of the date of this offering. These authorities may change or be subject to differing interpretations. Any such change or differing interpretation may be applied retroactively in a manner that could adversely affect a non-U.S. holder of our Class A common stock. No ruling has been or will be sought from the IRS with respect to the matters discussed below, and there can be no assurance that the IRS or a court will not take a contrary position regarding the tax consequences of the acquisition, ownership or disposition of our Class A common stock.

This discussion is limited to non-U.S. holders who purchase our Class A common stock issued pursuant to this offering and who hold such Class A common stock as a "capital asset" within the meaning of Section 1221 of the Code (generally, property held for investment). This discussion does not address all of the U.S. federal income tax consequences that may be relevant to a particular holder in light of such holder's particular circumstances, including the impact of the Medicare contribution tax on net investment income. This discussion also does not consider any specific facts or circumstances that may be relevant to holders subject to special rules, including, without limitation, U.S. expatriates and former citizens or long-term residents of the United States, partnerships or other entities or arrangements treated as partnerships for U.S. federal income tax purposes (and investors therein), real estate investment trusts, regulated investment companies, "controlled foreign corporations," "passive foreign investment companies," corporations that accumulate earnings to avoid U.S. federal income tax, banks, financial institutions, investment funds, insurance companies, brokers, dealers or traders in securities, commodities or currencies, tax-exempt organizations or governmental organizations, tax-qualified retirement plans, persons subject to the alternative minimum tax, persons that own, or have owned, actually or constructively, more than 5% of our common stock, persons deemed to sell our common stock under the constructive sale provisions of the Code, persons who hold or receive our common stock pursuant to the exercise of any employee stock option or otherwise as compensation, "qualified foreign pension funds" as defined in Section 897(1)(2) of the Code and entities all of the interests of which are held by qualified foreign pension funds, and persons holding our common stock as part of a hedge, straddle, or other risk reduction strategy or as part of a conversion transaction or other integrated investment.

If an entity treated as a partnership for U.S. federal income tax purposes holds our Class A common stock, the tax treatment of an owner in such entity will depend on the status of such owner, the activities of such entity and certain determinations made at the owner level. Accordingly, entities treated as partnerships for U.S. federal income tax purposes holding our Class A common stock and the owners in such entities should consult their tax advisors regarding the U.S. federal income tax consequences to them.

THIS DISCUSSION IS FOR INFORMATIONAL PURPOSES ONLY AND IS NOT TAX ADVICE. INVESTORS SHOULD CONSULT THEIR TAX ADVISORS WITH RESPECT TO THE APPLICATION OF THE U.S. FEDERAL INCOME TAX LAWS TO THEIR PARTICULAR SITUATIONS AS WELL AS ANY TAX CONSEQUENCES OF THE ACQUISITION, OWNERSHIP AND DISPOSITION OF OUR CLASS A COMMON STOCK ARISING UNDER THE U.S. FEDERAL ESTATE OR GIFT TAX LAWS OR UNDER THE LAWS OF ANY STATE, LOCAL OR NON-U.S. TAXING JURISDICTION OR UNDER ANY APPLICABLE INCOME TAX TREATY.

Definition of Non-U.S. Holder

For purposes of this discussion, a "non-U.S. holder" is any beneficial owner of our Class A common stock that is not a "U.S. person" or an entity treated as partnership for U.S. federal income tax purposes. A U.S. person is any person that, for U.S. federal income tax purposes, is or is treated as any of the following:

- an individual who is a citizen or resident of the United States;
- a corporation (or other entity treated as a corporation for U.S. federal income tax purposes) created or organized under the laws of the United States, any state thereof or the District of Columbia;
- an estate, the income of which is subject to U.S. federal income tax regardless of its source; or
- a trust that (1) is subject to the primary supervision of a U.S. court and the control of one or more "United States" persons (within the meaning of Section 7701(a)(30) of the Code), or (2) has a valid election in effect under applicable Treasury Regulations to be treated as a United States person for U.S. federal income tax purposes.

Distributions on Our Class A Common Stock

As described in the section entitled "Dividend Policy," we have never declared or paid, and do not anticipate declaring or paying, any cash dividends on our Class A common stock in the foreseeable future. However, if we do make distributions of cash or property on our Class A common stock, such distributions will constitute dividends for U.S. federal income tax purposes to the extent paid from our current or accumulated earnings and profits, as determined under U.S. federal income tax principles. Amounts not treated as dividends for U.S. federal income tax purposes will constitute a return of capital and first be applied against and reduce a non-U.S. holder's adjusted tax basis in its Class A common stock, but not below zero. Any excess will be treated as capital gain and will be treated as described below under "Gain on Sale or Other Taxable Disposition of Our Class A Common Stock."

Subject to the discussion below on effectively connected income, dividends paid to a non-U.S. holder of our Class A common stock generally will be subject to U.S. federal withholding tax at a rate of 30% of the gross amount of the dividends (or such lower rate specified by an applicable income tax treaty, provided the non-U.S. holder furnishes a valid IRS Form W-8BEN or W-8BEN-E (or other applicable documentation) certifying qualification for the lower treaty rate). A non-U.S. holder that does not timely furnish the required documentation, but that qualifies for a reduced treaty rate, may obtain a refund of any excess amounts withheld by timely filing an appropriate claim for refund with the IRS. Non-U.S. holders should consult their tax advisors regarding their entitlement to benefits under any applicable income tax treaty.

If dividends paid to a non-U.S. holder are effectively connected with the non-U.S. holder's conduct of a trade or business within the United States (and, if required by an applicable income tax treaty, the non-U.S. holder maintains a permanent establishment in the United States to which such dividends are attributable), the non-U.S. holder will be exempt from the U.S. federal withholding tax described above. To claim the exemption, the non-U.S. holder must generally furnish to the applicable withholding agent a valid IRS Form W-8ECI, certifying that the dividends are effectively connected with the non-U.S. holder's conduct of a trade or business within the United States.

Any such effectively connected dividends will be subject to U.S. federal income tax on a net income basis at the regular graduated rates. A non-U.S. holder that is a corporation also may be subject to a branch profits tax at a rate of 30% (or such lower rate specified by an applicable income tax treaty) on such effectively connected dividends, as adjusted for certain items. Non-U.S. holders should consult their tax advisors regarding any applicable tax treaties that may provide for different rules.

Gain on Sale or Other Taxable Disposition of Our Class A Common Stock

A non-U.S. holder generally will not be subject to U.S. federal income tax on any gain realized upon the sale or other taxable disposition of our Class A common stock, unless:

- the gain is effectively connected with the non-U.S. holder's conduct of a trade or business in the United States (and, if required by an applicable income tax treaty, the non-U.S. holder maintains a permanent establishment in the United States to which such gain is attributable);
- the non-U.S. holder is a nonresident alien individual present in the United States for 183 days or more during the taxable year of the disposition, and certain other requirements are met; or
- our Class A common stock constitutes a United States real property interest ("USRPI") by reason of our status as a United States real property holding corporation ("USRPHC"), for U.S. federal income tax purposes.

Gain described in the first bullet point above will be subject to U.S. federal income tax on a net income basis at the regular graduated U.S. federal income tax rates. A non-U.S. holder that is a corporation also may be subject to branch profits tax at a rate of 30% (or such lower rate specified by an applicable income tax treaty) on such effectively connected gain, as adjusted for certain items. Non-U.S. holders should consult their tax advisors regarding any applicable income tax treaties that may provide for different rules.

Gain described in the second bullet point above will be subject to U.S. federal income tax at a rate of 30% (or such lower rate specified by an applicable income tax treaty), which may be offset by U.S. source capital losses of the non-U.S. holder (even though the individual is not considered a resident of the United States), provided that the non-U.S. holder has timely filed U.S. federal income tax returns with respect to such losses.

With respect to the third bullet point above, we believe we currently are not, and do not anticipate becoming, a USRPHC. Because the determination of whether we are a USRPHC depends, however, on the fair market value of our USRPIs relative to the fair market value of our non-U.S. real property interests and our other business assets, there can be no assurance we currently are not a USRPHC or will not become one in the future. Even if we are or were to become a USRPHC, gain arising from the sale or other taxable disposition by a non-U.S. holder of our Class A common stock will not be subject to U.S. federal income tax if our Class A common stock is "regularly traded," as defined by applicable Treasury Regulations, on an established securities market, and such non-U.S. holder owned, actually and constructively, 5% or less of our Class A common stock throughout the shorter of the five-year period ending on the date of the sale or other taxable disposition or the non-U.S. holder's holding period.

Non-U.S. holders should consult their tax advisors regarding potentially applicable income tax treaties that may provide for different rules.

Information Reporting and Backup Withholding

Payments of dividends on our Class A common stock will not be subject to backup withholding, provided the applicable withholding agent does not have actual knowledge or reason to know the holder is a United States person and the holder either certifies its non-U.S. status, such as by furnishing a valid IRS Form W-8BEN, W-8BEN-E or W-8ECI, or otherwise establishes an exemption. However, information returns are required to be filed with the IRS in connection with any dividends on our Class A common stock paid to the non-U.S. holder, regardless of whether any tax was actually withheld. In addition, proceeds of the sale or other taxable disposition of our Class A common stock within the United States or conducted through certain U.S.-related brokers generally will not be subject to backup withholding or information reporting, if the applicable withholding agent receives the certification described above and does not have actual knowledge or reason to know that such holder is a United States person, or the holder otherwise establishes an exemption. Proceeds of a disposition of our Class A common stock conducted through a non-U.S. office of a non-U.S. broker generally will not be subject to backup withholding or information reporting.

Copies of information returns that are filed with the IRS may also be made available under the provisions of an applicable treaty or agreement with the tax authorities of the country in which the non-U.S. holder resides or is established.

Backup withholding is not an additional tax. Any amounts withheld under the backup withholding rules may be allowed as a refund or a credit against a non-U.S. holder's U.S. federal income tax liability, provided the required information is timely furnished to the IRS.

Withholdable Payments to Foreign Financial Entities and Other Foreign Entities

Withholding taxes may be imposed under Sections 1471 to 1474 of the Code (such Sections commonly referred to as the Foreign Account Tax Compliance Act, or "FATCA") on certain types of payments made to non-U.S. financial institutions and certain other non-U.S. entities. Specifically, a 30% withholding tax may be imposed on dividends on, or gross proceeds from the sale or other disposition of, our Class A common stock paid to a "foreign financial institution" or a "non-financial foreign entity" (each as defined in the Code), unless (1) the foreign financial institution undertakes certain diligence and reporting obligations, (2) the non-financial foreign entity either certifies it does not have any "substantial United States owners" (as defined in the Code) or furnishes identifying information regarding each substantial United States owner, or (3) the foreign financial institution or non-financial foreign entity otherwise qualifies for an exemption from these rules. If the payee is a foreign financial institution and is subject to the diligence and reporting requirements in (1) above, it must enter into an agreement with the U.S. Department of the Treasury requiring, among other things, that it undertake to identify accounts held by certain "specified United States persons" or "United States-owned foreign entities" (each as defined in the Code), annually report certain information about such accounts, and withhold 30% on certain payments to non-compliant foreign financial institutions and certain other account holders. Foreign financial institutions located in jurisdictions that have an intergovernmental agreement with the United States governing FATCA may be subject to different rules.

Under the applicable Treasury Regulations and administrative guidance, withholding under FATCA generally applies to payments of dividends on our Class A common stock, and will apply to payments of gross proceeds from the sale or other disposition of such stock on or after January 1, 2019.

Prospective investors should consult their tax advisors regarding the potential application of withholding under FATCA to their investment in our Class A common stock.

UNDERWRITERS

Under the terms and subject to the conditions in an underwriting agreement dated the date of this prospectus, the underwriters named below, for whom Morgan Stanley & Co. LLC, KeyBanc Capital Markets Inc. and Robert W. Baird & Co. Incorporated are acting as representatives, have severally agreed to purchase, and we have agreed to sell to them, severally, the number of shares of Class A common stock indicated below:

	Name	Number of Shares of Class A Common Stock
Morgan Stanley & Co. LLC		
KeyBanc Capital Markets Inc.		
Robert W. Baird & Co. Incorporated		
Canaccord Genuity Inc.		
JMP Securities LLC		
Total:		

The underwriters and the representatives are collectively referred to as the "underwriters" and the "representatives," respectively. The underwriters are offering the shares of Class A common stock subject to their acceptance of the shares from us and subject to prior sale. The underwriting agreement provides that the obligations of the several underwriters to pay for and accept delivery of the shares of Class A common stock offered by this prospectus are subject to the approval of certain legal matters by their counsel and to certain other conditions. The underwriters are obligated to take and pay for all of the shares of Class A common stock offered by this prospectus if any such shares are taken. However, the underwriters are not required to take or pay for the shares of Class A common stock covered by the underwriters' over-allotment option described below.

The underwriters initially propose to offer part of the shares of Class A common stock directly to the public at the offering price listed on the cover page of this prospectus and part to certain dealers. After the initial offering of the shares of Class A common stock, the offering price and other selling terms may from time to time be varied by the representatives.

We have granted to the underwriters an option, exercisable for 30 days from the date of this prospectus, to purchase up to additional shares of Class A common stock at the public offering price listed on the cover page of this prospectus, less underwriting discounts and commissions. The underwriters may exercise this option solely for the purpose of covering over-allotments, if any, made in connection with the offering of the shares of Class A common stock offered by this prospectus. To the extent the option is exercised, each underwriter will become obligated, subject to certain conditions, to purchase about the same percentage of the additional shares of Class A common stock as the number listed next to the underwriter's name in the preceding table bears to the total number of shares of Class A common stock listed next to the names of all underwriters in the preceding table.

The following table shows the per share and total public offering price, underwriting discounts and commissions, and proceeds before expenses to us. These amounts are shown assuming both no exercise and full exercise of the underwriters' option to purchase up to an additional shares of Class A common stock.

		Tot	Total	
	Per Share	No Exercise	Full Exercise	
Public offering price	\$	\$	\$	
Underwriting discounts and commissions to be paid by us	\$	\$	\$	
Proceeds, before expenses, to us	\$	\$	\$	

The estimated offering expenses payable by us, exclusive of the underwriting discounts and commissions, are approximately \$. We have agreed to reimburse the underwriters for expense relating to clearance of this offering with the Financial Industry Regulatory Authority up to \$.

The underwriters have informed us that they do not intend sales to discretionary accounts to exceed 5% of the total number of shares of Class A common stock offered by them.

Our Class A common stock has been approved for listing on under the trading symbol "..."

We have agreed that, during a period of 180 days from the date of this prospectus (the "restricted period"), we will not, without the prior written consent of Morgan Stanley & Co. LLC on behalf of the underwriters, (i) offer, pledge, sell, contract to sell, sell any option or contract to purchase, purchase any option or contract to sell, grant any option, right or warrant to purchase, lend, or otherwise transfer or dispose of, directly or indirectly, any shares of Class A common stock or any securities convertible into or exercisable or exchangeable for Class A common stock or (2) enter into any swap or other arrangement that transfers to another, in whole or in part, any of the economic consequences of ownership of the Class A common stock, whether any such transaction described in clause (1) or (2) above is to be settled by delivery of Class A common stock or such other securities, in cash or otherwise or (3) file any registration statement with the SEC relating to the offering of any shares of Class A common stock or any securities convertible into or exercisable or exchangeable for Class A common stock. The foregoing sentence will not apply to (A) the shares of Class A common stock to be sold in this offering, (B) the issuance of shares of Class A common stock upon the exercise of an option or warrant (whether by cash exercise or "net" or "cashless exercise") or the conversion of a security outstanding on the date of this prospectus of which the underwriters have been advised in writing (including pursuant to disclosures made herein), including shares of Class A common stock issuable upon conversion of Class B common stock or convertible preferred stock in connection with this offering, provided that no filing under Section 16(a) of the Exchange Act shall be required or shall be voluntarily made in connection with subsequent sales of Class A common stock or other securities acquired in such open market transactions, (C) the establishment of a trading plan pursuant to Rule 10b5-1 under the Exchange Act for the transfer of shares of Class A common stock, provided that (i) such plan does not provide for the transfer of Class A common stock during the restricted period and (ii) to the extent a public announcement or filing under the Exchange Act, if any, is required of or voluntarily made by or on behalf of us regarding the establishment of such plan, such announcement or filing shall include a statement to the effect that no transfer of Class A common stock may be made under such plan during the restricted period, (D) the issuance of equity-based awards pursuant to the equity incentive award plans described in this prospectus, (E) the filing of a registration statement on Form S-8 relating to the shares of Class A common stock granted, or options to purchase, pursuant to or reserved for issuance under our equity incentive award plans or (F) the sale or issuance of or entry into an agreement to sell or issue shares of Class A common stock or securities convertible into or exercisable or exchangeable for Class A common stock in connection with (1) mergers, (2) acquisition of securities, businesses, proper or other assets, (3) joint ventures or (4) strategic alliances; provided the aggregate number of shares of Class A common stock or securities convertible into or exercisable for Class A common stock (on an as-converted or asexercised basis, as the case may be) that we may sell or issue or agree to sell or issue pursuant to this clause (F) shall not exceed 5% of the total number of shares of our Class A common stock issued and outstanding immediately following the completion of the offering (determined on a fully-diluted basis and as adjusted for stock splits, stock dividends and other similar events after the date of the offering); and provided further, that each recipient of shares of Class A common stock or securities convertible into or exercisable for Class A common stock pursuant to this clause (F) shall be bound by those conditions applicable to our directors, officers and holders of more than 5% of our outstanding stock and stock options detailed below.

In addition, all directors, executive officers and the holders of more than 5% of our outstanding stock and stock options and substantially all of the other holders of our stock and stock options have agreed that, without

the prior written consent of Morgan Stanley & Co. LLC on behalf of the underwriters, they will not, during the restricted period:

- offer, pledge, sell, contract to sell, sell any option or contract to purchase, purchase any option or contract to sell, grant any option, right or warrant to purchase, lend, or otherwise transfer or dispose of, directly or indirectly, any shares of Class A common stock beneficially owned (as such term is used in the Exchange Act), by such person or any other securities so owned convertible into or exercisable or exchangeable for Class A common stock;
- enter into any swap or other arrangement that transfers to another, in whole or in part, any of the economic consequences of ownership of the Class A common stock;

whether any such transaction described above is to be settled by delivery of Class A common stock or such other securities, in cash or otherwise. In addition, each such person agrees that, without the prior written consent of Morgan Stanley & Co. LLC on behalf of the underwriters, such other person will not, during the restricted period, make any demand for, or exercise any right with respect to, the registration of any shares of Class A common stock or any security convertible into or exercisable or exchangeable for Class A common stock.

Notwithstanding the immediately preceding paragraph, and subject to the conditions below, such person may transfer the lock-up securities without the prior written consent of Morgan Stanley & Co. LLC on behalf of the underwriters, provided that, with respect to paragraphs (i) – (vi) below, (1) Morgan Stanley & Co. LLC receives a signed lock-up agreement for the balance of the lockup period from each donee, trustee, distributee, or transferee, as the case may be and (2) no filing under Section 16(a) of the Exchange Act, reporting a reduction in beneficial ownership of shares of Class A common stock, shall be required or shall be voluntarily made during the restricted period (other than a filing on a Form 5):

- (i) as a bona fide gift; or
- (ii) to any trust for the direct or indirect benefit of such person or the immediate family of such person (for this purpose, "immediate family" shall mean any relationship by blood, marriage or adoption, not more remote than first cousin); or
- (iii) to any corporation, partnership, limited liability company, investment fund or other entity controlled or managed, or under common control or management by such person or the immediate family of such person; or
- (iv) by will, other testamentary document or intestate succession to the legal representative, heir, beneficiary or a member of the immediate family of such person; or
- (v) as distributions to such person's partners, members, stockholders or affiliates (as such term is defined in Rule 501(b) under the Securities Act or any of its affiliates' directors, officers and employees);
- (vi) to a nominee or custodian of a person or entity to whom disposition or transfer would be permissible under (i) (v) above; or
- (vii) from an executive officer to us upon death, disability or termination of employment of such executive officer.

The restrictions described in the preceding paragraphs to do not apply to:

• the establishment of a trading plan pursuant to Rule 10b5-1 under the Exchange Act for the transfer of shares of Class A common stock, provided that (i) such plan does not provide for the transfer of Class A common stock during the restricted period and (ii) to the extent a public announcement or filing under the Exchange Act, if any, is required or voluntarily made by us regarding the establishment of such plan, such announcement or filing shall include a statement to the effect that no transfer of Class A common stock may be made under such plan during the restricted period; or

- the exercise of options to purchase shares of Class A common stock granted under any stock incentive plan or stock purchase plan, which plan is described in this prospectus, provided that the lock-up agreement shall apply to any securities issued upon such exercise and provided further that no filing under Section 16(a) of the Exchange Act shall be required or shall be voluntarily made during the restricted period (other than a filing on a Form 5); or
- the exercise (whether for cash, cashless, or net exercise) of warrants to purchase shares of Class A common stock (or any security convertible into or exercisable or exchangeable for Class A common stock), which are disclosed in this prospectus, provided that the lock-up agreement shall apply to any securities issued upon such exercise; or
- the transfer of shares of Class A common stock (or any security convertible into Class A common stock) to us in connection with a vesting event of such securities or upon the exercise of options to purchase our securities, which securities or options have been issued pursuant to an incentive plan or stock purchase plan described in this prospectus, on a "cashless" or "net exercise" basis or to cover tax withholding obligations in connection with such vesting or exercise provided that no filing under Section 16(a) of the Exchange Act shall be required or shall be voluntarily made during the restricted period (other than a filing on a Form 5); or
- the transfer or disposition of shares of Class A common stock (or any security convertible into or exercisable or exchangeable for Class A common stock) that occurs by operation of law, pursuant to a qualified domestic order or in connection with a divorce settlement, provided that the lock-up agreement shall apply to any such securities, provided further that any associated filing under Section 16(a) of the Exchange Act shall clearly indicate in the footnotes thereto that the filing relates to the circumstances described herein; or
- the conversion of the outstanding preferred stock into shares of Class B common stock, provided that the lock-up agreement shall apply to any such securities; or
- the transfer of shares of Class A common stock (or any security convertible into or exercisable or exchangeable for Class A common stock) pursuant to a bona fide third-party tender offer, merger, consolidation or other similar transaction made to all holders of the Class A common stock involving a change of control of us, provided that in the event that the tender offer, merger, consolidation or other such transaction is not completed, the Class A common stock shall remain subject to the lock-up agreement; or
- the transfer or disposal of shares of Class A common stock acquired on the open market following the offering provided that no filing under Section 16(a) of the Exchange Act shall be required or shall be voluntarily made during the restricted period (other than a filing on a Form 5).

Morgan Stanley & Co. LLC, in its sole discretion, may release the Class A common stock and other securities subject to the lock-up agreements described above in whole or in part at any time.

In order to facilitate the offering of the Class A common stock, the underwriters may engage in transactions that stabilize, maintain or otherwise affect the price of the Class A common stock. Specifically, the underwriters may sell more shares of the Class A common stock than they are obligated to purchase under the underwriting agreement, creating a short position. A short sale is covered if the short position is no greater than the number of shares of the Class A common stock available for purchase by the underwriters under the over-allotment option. The underwriters can close out a covered short sale by exercising the over-allotment option or purchasing shares of the Class A common stock in the open market. In determining the source of shares of the Class A common stock to close out a covered short sale, the underwriters will consider, among other things, the open market price of shares of the Class A common stock compared to the price available under the over-allotment option. The underwriters may also sell shares of the Class A common stock in excess of the over-allotment option, creating a naked short position. The underwriters must close out any naked short position by purchasing shares of the Class A common stock in the open market. A naked short position is more likely to be created if the underwriters are concerned that there may be downward pressure on the price of the Class A common stock in the open market

after pricing that could adversely affect investors who purchase in this offering. As an additional means of facilitating this offering, the underwriters may bid for, and purchase, shares of Class A common stock in the open market to stabilize the price of the Class A common stock. These activities may raise or maintain the market price of the Class A common stock above independent market levels or prevent or retard a decline in the market price of the Class A common stock. The underwriters are not required to engage in these activities and may end any of these activities at any time.

We and the underwriters have agreed to indemnify each other against certain liabilities, including liabilities under the Securities Act.

A prospectus in electronic format may be made available on websites maintained by one or more underwriters, or selling group members, if any, participating in this offering. The representatives may agree to allocate a number of shares of Class A common stock to underwriters for sale to their online brokerage account holders. Internet distributions will be allocated by the representatives to underwriters that may make Internet distributions on the same basis as other allocations.

The underwriters and their respective affiliates are full service financial institutions engaged in various activities, which may include securities trading, commercial and investment banking, financial advisory, investment management, investment research, principal investment, hedging. financing and brokerage activities. Certain of the underwriters and their respective affiliates have, from time to time, performed, and may in the future perform, various financial advisory and investment banking services for us, for which they received or will receive customary fees and expenses.

In addition, in the ordinary course of their various business activities, the underwriters and their respective affiliates may make or hold a broad array of investments and actively trade debt and equity securities (or related derivative securities) and financial instruments (including bank loans) for their own account and for the accounts of their customers and may at any time hold long and short positions in such securities and instruments. Such investment and securities activities may involve our securities and instruments. The underwriters and their respective affiliates may also make investment recommendations or publish or express independent research views in respect of such securities or instruments and may at any time hold, or recommend to clients that they acquire, long or short positions in such securities and instruments.

Pricing of the Offering

Prior to this offering, there has been no public market for our Class A common stock. The initial public offering price was determined by negotiations between us and the representatives. Among the factors considered in determining the initial public offering price were our future prospects and those of our industry in general, our sales, earnings and certain other financial and operating information in recent periods, and the price-earnings ratios, price-sales ratios, market prices of securities, and certain financial and operating information of companies engaged in activities similar to ours.

Directed Share Program

At our request, the underwriters have reserved % of the shares of Class A common stock to be issued by the company and offered by this prospectus for sale, at the initial public offering price, to directors, officers and employees and other persons associated with us, as designated by us. The number of shares of Class A common stock available for sale to the general public will be reduced to the extent these individuals purchase such reserved shares. Any reserved shares that are not so purchased will be offered by the underwriters to the general public on the same basis as the other shares offered by this prospectus.

Selling Restrictions

European Economic Area

In relation to each Member State of the European Economic Area which has implemented the Prospectus Directive (each, a "Relevant Member State") an offer to the public of any shares of our Class A common stock

may not be made in that Relevant Member State, except that an offer to the public in that Relevant Member State of any shares of our Class A common stock may be made at any time under the following exemptions under the Prospectus Directive, if they have been implemented in that Relevant Member State:

- (a) to any legal entity which is a qualified investor as defined in the Prospectus Directive; or
- (b) in any other circumstances falling within Article 3(2) of the Prospectus Directive, provided that no such offer of shares of our Class A common stock shall result in a requirement for the publication by us or any underwriter of a prospectus pursuant to Article 3 of the Prospectus Directive.

For the purposes of this provision, the expression an "offer to the public" in relation to any shares of our Class A common stock in any Relevant Member State means the communication in any form and by any means of sufficient information on the terms of the offer and any shares of our Class A common stock to be offered so as to enable an investor to decide to purchase any shares of our Class A common stock, as the same may be varied in that Member State by any measure implementing the Prospectus Directive in that Member State, the expression "Prospectus Directive" means Directive 2003/71/EC (and amendments thereto, including the 2010 PD Amending Directive, to the extent implemented in the Relevant Member State), and includes any relevant implementing measure in the Relevant Member State, and the expression "2010 PD Amending Directive" means Directive 2010/73/EU.

United Kingdom

Each underwriter has represented and agreed that:

- (a) it has only communicated or caused to be communicated and will only communicate or cause to be communicated an invitation or inducement to engage in investment activity (within the meaning of Section 21 of the Financial Services and Markets Act 2000 ("FSMA") received by it in connection with the issue or sale of the shares of our Class A common stock in circumstances in which Section 21(1) of the FSMA does not apply to us; and
- (b) it has complied and will comply with all applicable provisions of the FSMA with respect to anything done by it in relation to the shares of our Class A common stock in, from or otherwise involving the United Kingdom.

Canada

The securities may be sold only to purchasers purchasing, or deemed to be purchasing, as principal that are accredited investors, as defined in National Instrument 45-106 *Prospectus Exemptions* or subsection 73.3(1) of the *Securities Act* (Ontario), and are permitted clients, as defined in National Instrument 31-103 *Registration Requirements, Exemptions and Ongoing Registrant Obligations*. Any resale of the securities must be made in accordance with an exemption from, or in a transaction not subject to, the prospectus requirements of applicable securities laws.

Securities legislation in certain provinces or territories of Canada may provide a purchaser with remedies for rescission or damages if this prospectus (including any amendment thereto) contains a misrepresentation, provided that the remedies for rescission or damages are exercised by the purchaser within the time limit prescribed by the securities legislation of the purchaser's province or territory. The purchaser should refer to any applicable provisions of the securities legislation of the purchaser's province or territory for particulars of these rights or consult with a legal advisor.

Pursuant to section 3A.3 (or, in the case of securities issued or guaranteed by the government of a non-Canadian jurisdiction, section 3A.4) of National Instrument 33-105 *Underwriting Conflicts* ("NI 33-105"), the underwriters are not required to comply with the disclosure requirements of NI 33-105 regarding underwriter conflicts of interest in connection with this offering.

Switzerland

The shares of Class A common stock may not be publicly offered in Switzerland and will not be listed on the SIX Swiss Exchange ("SIX") or on any other stock exchange or regulated trading facility in Switzerland. This document has been prepared without regard to the disclosure standards for issuance prospectuses under art. 652a or art. 1156 of the Swiss Code of Obligations or the disclosure standards for listing prospectuses under art. 27 ff. of the SIX Listing Rules or the listing rules of any other stock exchange or regulated trading facility in Switzerland. Neither this document nor any other offering or marketing material relating to the shares or the offering may be publicly distributed or otherwise made publicly available in Switzerland.

Neither this document nor any other offering or marketing material relating to the offering, us or the shares have been or will be filed with or approved by any Swiss regulatory authority. In particular, this document will not be filed with, and the offer of shares will not be supervised by, the Swiss Financial Market Supervisory Authority FINMA ("FINMA") and the offer of shares has not been and will not be authorized under the Swiss Federal Act on Collective Investment Schemes ("CISA"). The investor protection afforded to acquirers of interests in collective investment schemes under the CISA does not extend to acquirers of shares.

Australia

No placement document, prospectus, product disclosure statement or other disclosure document has been lodged with the Australian Securities and Investments Commission ("ASIC") in relation to the offering. This prospectus does not constitute a prospectus, product disclosure statement or other disclosure document under the Corporations Act, and does not purport to include the information required for a prospectus, product disclosure statement or other disclosure document under the Corporations Act.

Any offer in Australia of the shares may only be made to persons, or to the Exempt Investors, who are "sophisticated investors" (within the meaning of section 708(8) of the Corporations Act), "professional investors" (within the meaning of section 708(11) of the Corporations Act) or otherwise pursuant to one or more exemptions contained in section 708 of the Corporations Act so that it is lawful to offer the shares without disclosure to investors under Chapter 6D of the Corporations Act.

The shares applied for by Exempt Investors in Australia must not be offered for sale in Australia in the period of 12 months after the date of allotment under the offering, except in circumstances where disclosure to investors under Chapter 6D of the Corporations Act would not be required pursuant to an exemption under section 708 of the Corporations Act or otherwise or where the offer is pursuant to a disclosure document which complies with Chapter 6D of the Corporations Act. Any person acquiring shares must observe such Australian on-sale restrictions.

This prospectus contains general information only and does not take into account the investment objectives, financial situation or particular needs of any particular person. It does not contain any securities recommendations or financial product advice. Before making an investment decision, investors need to consider whether the information in this prospectus is appropriate for their needs, objectives and circumstances, and, if necessary, seek expert advice on those matters.

Hong Kong

The shares of Class A common stock have not been offered or sold and will not be offered or sold in Hong Kong, by means of any document, other than (i) to "professional investors" as defined in the Securities and Futures Ordinance (Cap. 571) of Hong Kong and any rules made under that Ordinance; or (ii) in other circumstances which do not result in the document being a "prospectus" as defined in the Companies (Winding Up and Miscellaneous Provisions) Ordinance (Cap. 32) of Hong Kong or which do not constitute an offer to the public within the meaning of that Ordinance. No advertisement, invitation or document relating to the shares of

Class A common stock has been or may be issued or has been or may be in the possession of any person for the purposes of issuance, whether in Hong Kong or elsewhere, which is directed at, or the contents of which are likely to be accessed or read by, the public of Hong Kong (except if permitted to do so under the securities laws of Hong Kong) other than with respect to shares of Class A common stock which are or are intended to be disposed of only to persons outside Hong Kong or only to "professional investors" as defined in the Securities and Futures Ordinance and any rules made under that Ordinance.

Japan

No registration pursuant to Article 4, paragraph 1 of the Financial Instruments and Exchange Law of Japan (Law No. 25 of 1948, as amended) (the "FIEL") has been made or will be made with respect to the solicitation of the application for the acquisition of the shares of Class A common stock.

Accordingly, the shares of Class A common stock have not been, directly or indirectly, offered or sold and will not be, directly or indirectly, offered or sold in Japan or to, or for the benefit of, any resident of Japan (which term as used herein means any person resident in Japan, including any corporation or other entity organized under the laws of Japan) or to others for re-offering or resale, directly or indirectly, in Japan or to, or for the benefit of, any resident of Japan except pursuant to an exemption from the registration requirements, and otherwise in compliance with, the FIEL and the other applicable laws and regulations of Japan.

For Qualified Institutional Investors, or QII

Please note that the solicitation for newly-issued or secondary securities (each as described in Paragraph 2, Article 4 of the FIEL) in relation to the shares of Class A common stock constitutes either a "QII only private placement" or a "QII only secondary distribution" (each as described in Paragraph 1, Article 23-13 of the FIEL). Disclosure regarding any such solicitation, as is otherwise prescribed in Paragraph 1, Article 4 of the FIEL, has not been made in relation to the shares of Class A common stock. The shares of Class A common stock may only be transferred to QIIs.

For Non-QII Investors

Please note that the solicitation for newly-issued or secondary securities (each as described in Paragraph 2, Article 4 of the FIEL) in relation to the shares of Class A common stock constitutes either a "small number private placement" or a "small number private secondary distribution" (each as is described in Paragraph 4, Article 23-13 of the FIEL). Disclosure regarding any such solicitation, as is otherwise prescribed in Paragraph 1, Article 4 of the FIEL, has not been made in relation to the shares of Class A common stock. The shares of Class A common stock may only be transferred en bloc without subdivision to a single investor.

Singapore

This prospectus has not been registered as a prospectus with the Monetary Authority of Singapore. Accordingly, this prospectus and any other document or material in connection with the offer or sale, or invitation for subscription or purchase, of the shares of Class A common stock may not be circulated or distributed, nor may the shares of Class A common stock be offered or sold, or be made the subject of an invitation for subscription or purchase, whether directly or indirectly, to persons in Singapore other than (i) to an institutional investor under Section 274 of the Securities and Futures Act, Chapter 289 of Singapore (the "SFA") (ii) to a relevant person pursuant to Section 275(1), or any person pursuant to Section 275(1A), and in accordance with the conditions specified in Section 275, of the SFA, or (iii) otherwise pursuant to, and in accordance with the conditions of, any other applicable provision of the SFA.

Where the shares of Class A common stock are subscribed or purchased under Section 275 of the SFA by a relevant person which is:

- (a) a corporation (which is not an accredited investor (as defined in Section 4A of the SFA)) the sole business of which is to hold investments and the entire share capital of which is owned by one or more individuals, each of whom is an accredited investor; or
- (b) a trust (where the trustee is not an accredited investor) the sole purpose of which is to hold investments and each beneficiary of the trust is an individual who is an accredited investor,

securities (as defined in Section 239(1) of the SFA) of that corporation or the beneficiaries' rights and interest (howsoever described) in that trust shall not be transferred within six months after that corporation or that trust has acquired the shares of Class A common stock pursuant to an offer made under Section 275 of the SFA except:

- (a) to an institutional investor or to a relevant person defined in Section 275(2) of the SFA, or to any person arising from an offer referred to in Section 275(1A) or Section 276(4)(i)(B) of the SFA;
- (b) where no consideration is or will be given for the transfer;
- (c) where the transfer is by operation of law;
- (d) as specified in Section 276(7) of the SFA; or
- (e) as specified in Regulation of the Securities and Futures (Offers of Investments) (Shares and Debentures) Regulations 2005 of Singapore.

LEGAL MATTERS

The validity of the shares of Class A common stock offered hereby will be passed upon for us by Latham & Watkins LLP. The underwriters are being represented by Davis Polk & Wardwell LLP, in connection with this offering.

EXPERTS

The consolidated financial statements of Bandwidth.com, Inc. at December 31, 2015 and 2016, and for each of the two years in the period ended December 31, 2016, appearing in this prospectus and registration statement have been audited by Ernst & Young LLP, independent registered public accounting firm, as set forth in their report thereon appearing elsewhere herein, and are included in reliance upon such report given on the authority of such firm as experts in accounting and auditing.

WHERE YOU CAN FIND MORE INFORMATION

We have filed with the SEC a registration statement on Form S-1 under the Securities Act with respect to the shares of Class A common stock offered by this prospectus. This prospectus, which constitutes a part of the registration statement, does not contain all of the information set forth in the registration statement or the exhibits and schedules to the registration statement. Please refer to the registration statement and exhibits for further information with respect to the common stock offered by this prospectus. Statements contained in this prospectus regarding the contents of any contract or other document are only summaries. With respect to any contract or document that is filed as an exhibit to the registration statement, you should refer to the exhibit for a copy of the contract or document, and each statement in this prospectus regarding that contract or document is qualified by reference to the exhibit. You may read and copy the registration statement and its exhibits and schedules at the SEC's public reference room, located at 100 F Street, N.E., Room 1580, Washington, D.C. 20549. You may obtain information on the operation of the public reference room by calling the SEC at 1-800-SEC-0330. The SEC also maintains a website that contains reports, proxy and information statements and other information regarding issuers, like us, that file documents electronically with the SEC. The address of that website is www.sec.gov. The information on the SEC's web site is not part of this prospectus, and any references to this web site or any other web site are inactive textual references only.

Upon completion of this offering, we will become subject to the information and reporting requirements of the Exchange Act and, in accordance with this law, will be required to file periodic reports, proxy statements and other information with the SEC. These periodic reports, proxy statements and other information will be available for inspection and copying at the SEC's public reference facilities and the website of the SEC referred to above. We also maintain a website at www.bandwidth.com, at which you may access these materials free of charge as soon as reasonably practicable after they are electronically filed with, or furnished to, the SEC. The information contained on, or that can be accessed through, our website is not a part of this prospectus. Investors should not rely on any such information in deciding whether to purchase our Class A common stock. We have included our website address in this prospectus solely as an inactive textual reference.

BANDWIDTH.COM, INC.

INDEX TO CONSOLIDATED FINANCIAL STATEMENTS

Report of Independent Registered Public Accounting Firm	F-2
Consolidated Balance Sheets	F-3
Consolidated Statements of Operations and Comprehensive Income (Loss)	F-5
Consolidated Statements of Changes in Redeemable Convertible Preferred Stock and Stockholders' Deficit	F-6
Consolidated Statements of Cash Flows	F-7
Notes to Consolidated Financial Statements	F-8

REPORT OF INDEPENDENT REGISTERED PUBLIC ACCOUNTING FIRM

The Board of Directors and Stockholders Bandwidth.com, Inc.

We have audited the accompanying consolidated balance sheets of Bandwidth.com, Inc. as of December 31, 2015 and 2016, and the related consolidated statements of operations and comprehensive income (loss), changes in redeemable convertible preferred stock and stockholders' deficit and cash flows for each of the two years in the period ended December 31, 2016. These financial statements are the responsibility of the Company's management. Our responsibility is to express an opinion on these financial statements based on our audits.

We conducted our audits in accordance with the standards of the Public Company Accounting Oversight Board (United States) and in accordance with auditing standards generally accepted in the United States of America. Those standards require that we plan and perform the audit to obtain reasonable assurance about whether the financial statements are free of material misstatement. An audit includes examining, on a test basis, evidence supporting the amounts and disclosures in the financial statements. An audit also includes assessing the accounting principles used and significant estimates made by management, as well as evaluating the overall financial statement presentation. We believe that our audits provide a reasonable basis for our opinion.

In our opinion, the financial statements referred to above present fairly, in all material respects, the consolidated financial position of Bandwidth.com, Inc. at December 31, 2015 and 2016, and the consolidated results of its operations and its cash flows for the years then ended in conformity with U.S. generally accepted accounting principles.

/s/ Ernst & Young LLP

Raleigh, North Carolina August 16, 2017

BANDWIDTH.COM, INC.

CONSOLIDATED BALANCE SHEETS (In Thousands, Except Share and per Share Amounts)

	Decem 2015	aber 31, 2016	June 30, 2017 (Unaudited)	
Assets				
Current assets:				
Cash and cash equivalents	\$10,059	\$ 6,788	\$ 5,679	
Accounts receivable, net of allowance for doubtful accounts	12,795	16,838	16,968	
Prepaid expenses and other current assets	1,733	2,318	3,463	
Deferred costs	1,486	2,099	2,337	
Current portion of assets of discontinued operations	6,068			
Total current assets	32,141	28,043	28,447	
Property and equipment, net	10,257	11,180	11,562	
Intangible assets, net	10,068	8,482	8,063	
Deferred costs, non-current	1,334	1,696	2,056	
Other long-term assets	914	1,011	1,005	
Goodwill	6,867	6,867	6,867	
Deferred tax asset		12,694	10,238	
Assets of discontinued operations, net of current portion	1,565	_	_	
Total assets	\$63,146	\$69,973	\$ 68,238	
Liabilities, redeemable convertible preferred stock and stockholders' deficit				
Current liabilities:				
Accounts payable	\$ 4,445	\$ 4,688	\$ 1,765	
Accrued expenses	15,591	14,649	12,671	
Current portion of deferred revenue and advanced billings	4,645	4,032	4,463	
Current maturities of capital lease obligations	102	101	99	
Line of credit, current portion	17,000	5,000	2,500	
Current portion of long-term debt	_	2,000	2,500	
Current portion of liabilities of discontinued operations	17,330			
Total current liabilities	59,113	30,470	23,998	
Other liabilities	50	609	914	
Deferred revenue, net of current portion	589	1,712	2,091	
Capital lease obligations, net of current portion	33	64	42	
Deferred tax liability	617	_	_	
Long-term debt, net of current portion		37,674	36,214	
Total liabilities	60,402	70,529	63,259	

BANDWIDTH.COM, INC.

CONSOLIDATED BALANCE SHEETS (CONTINUED) (In Thousands, Except Share and per Share Amounts)

	December 2015	June 30, 2017	
	2015	2016	(Unaudited)
Redeemable convertible preferred stock:			ĺ
Series A redeemable convertible preferred stock; \$0.001 par value, 1,200,000 shares authorized; 710,000 shares issued and outstanding at December 31, 2015 and 2016, and June 30, 2017 (unaudited), respectively	21,818	21,818	21,818
Commitments and contingencies (Note 11)			
Stockholders' deficit:			
Class A voting common stock; \$0.001 par value, 8,000,000 shares authorized; 4,616,863, 4,711,990 and			
4,716,568 shares issued and outstanding at December 31, 2015 and 2016, and June 30, 2017 (unaudited), respectively	5	5	5
Class B non-voting common stock, \$0.001 par value, 1,336,510 shares authorized; 7,436, 7,436 and 13,936 shares issued and outstanding at December 31, 2015 and 2016, and June 30, 2017 (unaudited),			
respectively	_	_	_
Additional paid-in capital	35,441	9,363	9,962
Accumulated deficit	(54,520)	(31,742)	(26,806)
Total stockholders' deficit	(19,074)	(22,374)	(16,839)
Total liabilities, redeemable convertible preferred stock and stockholders' deficit	\$ 63,146	\$ 69,973	\$ 68,238

BANDWIDTH.COM, INC.

CONSOLIDATED STATEMENTS OF OPERATIONS AND COMPREHENSIVE INCOME (LOSS) (In Thousands, Except Share and per Share Amounts)

		Year Ended December 31,		Six Months Ended June 30,		
	2015	2016	2016	2017		
			(Unau	dited)		
Revenue:	¢ 101.502	¢ 117.070	e 56.651	e (2.104		
CPaaS revenue Other revenue	\$ 101,502 36,299	\$ 117,078 35,057	\$ 56,651 18,118	\$ 63,194 15,957		
V 1111 11 1111 11 11 11 11 11 11 11 11 1	137,801					
Total revenue Cost of revenue:	137,801	152,135	74,769	79,151		
CPaaS cost of revenue	64,760	71,218	35,379	37,147		
Other cost of revenue	14,482	14,000	7,283	6,713		
Total cost of revenue	79,242	85,218	42,662	43,860		
Gross profit	58,559	66,917	32,107	35,291		
Operating expenses:						
Research and development	7,375	8,520	3,767	5,091		
Sales and marketing	8,620	9,294	4,458	4,971		
General and administrative	34,602	33,859	15,672	15,894		
Total operating expenses	50,597	51,673	23,897	25,956		
Operating income	7,962	15,244	8,210	9,335		
Other expense:						
Interest expense, net	(589)	(908)	(369)	(859)		
Change in fair value of stockholders' anti-dilutive arrangement				(553)		
Total other expense	(589)	(908)	(369)	(1,412)		
Income from continuing operations before income taxes	7,373	14,336	7,841	7,923		
Income tax (provision) benefit	(408)	11,094	(269)	(2,987)		
Income from continuing operations	6,965	25,430	7,572	4,936		
Loss from discontinued operations, net of income taxes	(13,665)	(3,072)	(3,011)	_		
Net (loss) income	\$ (6,700)	\$ 22,358	\$ 4,561	\$ 4,936		
Total comprehensive (loss) income, net of income tax	\$ (6,700)	\$ 22,358	\$ 4,561 \$ 4,561	\$ 4,936		
Earnings (loss) per share:						
Income from continuing operations	\$ 6,965	\$ 25,430	\$ 7,572	\$ 4,936		
Less: income allocated to participating securities	931	3,355	1,007	645		
Income from continuing operations attributable to common stockholders	\$ 6,034	\$ 22,075	\$ 6,565	\$ 4,291		
Income from continuing operations per share:						
Basic	\$ 1.31	\$ 4.73	\$ 1.42	\$ 0.91		
Diluted	\$ 1.21	\$ 4.29	\$ 1.28	\$ 0.83		
Net (loss) income	\$ (6,700)	\$ 22,358	\$ 4,561	\$ 4,936		
Less: (loss) income allocated to participating securities	(896)	2,950	606	645		
Net (loss) income attributable to common stockholders	\$ (5,804)	\$ 19,408	\$ 3,955	\$ 4,291		
Net (loss) income per share:						
Basic	\$ (1.26)	\$ 4.15	\$ 0.85	\$ 0.91		
Diluted	\$ (1.16)	\$ 3.77	\$ 0.77	\$ 0.83		
Weighted average number of common shares outstanding:						
Basic	4,599,518	4,671,427	4,632,313	4,722,647		
Diluted	4,983,138	5,144,553	5,129,768	5,190,879		

BANDWIDTH.COM, INC.

CONSOLIDATED STATEMENTS OF CHANGES IN REDEEMABLE CONVERTIBLE PREFERRED STOCK AND STOCKHOLDERS' DEFICIT

(In Thousands Except Share Amounts)

	redeemable preferr	ies A e convertible red stock	common Stock common S		common Stock common Stock		Additional paid-in	Accumulated	Total stockholders'
Balance at December 31, 2014	710,000	* 21,818	Shares 4,582,246	Amount \$ 5	5,624	Amount \$ —	<u>capital</u> \$ 31,067	\$ (47,820)	\$ (16,748)
Issuance of common stock	_	_	27,762	_	1,812	_	161	——————————————————————————————————————	161
Exercise of warrants to purchase common									
stock	_	_	6,855	_	_	_	_	_	_
Stock-based compensation	_	_	_	_	_	_	4,213	_	4,213
Net loss	_	_	_	_	_	_	_	(6,700)	(6,700)
Balance at December 31, 2015	710,000	21,818	4,616,863	5	7,436		35,441	(54,520)	(19,074)
Issuance of common stock	_	_	87,338	_	_	_	1,111		1,111
Exercise of warrants to purchase common									
stock	_	_	7,789	_	_	_	150	_	150
Distribution of Republic	_	_	_	_	_	_	(28,899)	_	(28,899)
Shareholders' anti-dilutive arrangement	_	_	_		_		(324)		(324)
Cumulative effect of change in accounting									
principle	_	_	_	_	_		_	420	420
Stock-based compensation	_	_	_	_	_		1,884	_	1,884
Net income	_	_	_	_	_	_	_	22,358	22,358
Balance at December 31, 2016	710,000	21,818	4,711,990	5	7,436		9,363	(31,742)	(22,374)
Issuance of common stock (unaudited)	_		4,578		6,500		109		109
Stock-based compensation (unaudited)	_	_	_		_		490		490
Net income (unaudited)								4,936	4,936
Balance at June 30, 2017 (unaudited)	710,000	\$ 21,818	4,716,568	\$ 5	13,936	<u>\$</u>	\$ 9,962	\$ (26,806)	\$ (16,839)

BANDWIDTH.COM, INC.

CONSOLIDATED STATEMENTS OF CASH FLOWS (In Thousands)

		Year Ended December 31,		s Ended
	2015	2016	2016	2017
			(Unau	dited)
Operating activities	¢ ((700)	¢ 22.250	0 4561	¢ 4.026
Net (loss) income Loss from discontinued operations, net of income taxes	\$ (6,700) 13.665	\$ 22,358 3,072	\$ 4,561 3.011	\$ 4,936
Adjustments to reconcile net (loss) income to net cash provided by (used in) operating activities:	15,005	3,072	5,011	_
Depreciation and amortization	7,075	6,142	3,221	2,821
Amortization of debt issuance costs	49	52	24	64
Stock-based compensation	3,493	1,370	854	490
Change in fair value of shareholders' anti-dilutive arrangement				553
Deferred taxes	304	(11,086)	169	2,456
Loss (gain) on disposal of property and equipment	382	19 695	(16)	9
Impairment of intangible asset Changes in operating assets and liabilities:	_	093	_	_
Accounts receivable	(533)	(4,043)	(2,521)	(130)
Prepaid expenses and other assets	(570)	(848)	(652)	(1,180)
Deferred costs	2,877	(975)	(554)	(598)
Accounts payable	1,041	243	1,737	(2,923)
Accrued expenses and other liabilities	(2,540)	(567)	(1,029)	(2,229)
Deferred revenue and advance billings	108	510	1,748	811
Net cash provided by operating activities from continuing operations	18,651	16,942	10,553	5,080
Net cash used in operating activities from discontinued operations	(22,460)	(11,788)	(5,593)	
Net cash (used in) provided by operating activities	(3,809)	5,154	4,960	5,080
Investing activities	<u></u>		<u> </u>	
Purchase of property and equipment	(2,091)	(3,831)	(2,443)	(1,197)
Capitalized software development costs	(3,011)	(2,230)	(925)	(1,598)
Net cash used in investing activities from continuing operations	(5,102)	(6,061)	(3,368)	(2,795)
Net cash used in investing activities from discontinued operations	(860)	(1,311)	(663)	
Net cash used in investing activities	(5,962)	(7,372)	(4,031)	(2,795)
Financing activities				
Borrowings on line of credit	43,500	56,950	29,700	4,000
Repayments on line of credit	(32,500)	(68,950)	(31,200)	(6,500)
Payments on capital leases	(155)	(102)	(61)	(23)
Borrowings on term loan Repayments on term loan	<u> </u>	40,000		(1,000)
Repayments on term to an	(52)	(554)	(13)	(1,000)
Proceeds from issuances of common stock	129	974	902	109
Proceeds from exercises of warrants		150	702	
Cash distribution to Republic	_	(30,000)	_	_
Decrease in restricted cash	116	479	13	20
Net cash provided by (used in) financing activities from continuing operations	11,038	(1,053)	(659)	(3,394)
Net increase (decrease) in cash and cash equivalents	1,267	(3,271)	270	(1,109)
Cash and cash equivalents, beginning of period	8,792	10,059	10,059	6,788
Cash and cash equivalents, end of period	\$ 10,059	\$ 6,788	\$ 10,329	\$ 5,679
Supplemental disclosure of cash flow information				
Cash paid during the year for interest	\$ 1,103	\$ 1,314	\$ 382	\$ 965
Cash paid for taxes	\$ 73	\$ 6	\$ 382 \$ 77	\$ 484
Supplemental disclosure of noncash financing activities	* 			
Supplemental discribing of not liabilities to Spin-Off	s —	\$ 1,101	s —	s —
Acquisition of equipment through capital leases	\$ 32		\$	6
	\$ 32	\$ 132	<u>\$</u>	<u> </u>
Deferred initial public offering cost accruals	<u> </u>	<u> </u>	<u>s — </u>	\$ 34

NOTES TO CONSOLIDATED FINANCIAL STATEMENTS (In Thousands Except Share and per Share Amounts)

1. Organization and Description of Business

Bandwidth.com, Inc. (together with its subsidiaries, "Bandwidth" or the "Company") was founded in July 2000 and incorporated in Delaware on March 29, 2001. Bandwidth.com CLEC LLC ("CLEC"), a subsidiary, was formed and incorporated in Delaware in January 2007. On February 20, 2012, Bandwidth created a wholly owned subsidiary for its broadband business, Broadband LLC ("Broadband"), which is incorporated in Delaware. IP Spectrum Solutions LLC, a subsidiary, was formed and incorporated in Delaware in January 2015. The Company is a cloud-based, software-powered communications platform-as-a-service provider ("CPaaS") that enables enterprises to create, scale and operate voice or text communications services across any mobile application or connected device or enterprises. The Company has two operating and reportable segments, CPaaS and Other. CPaaS revenue is derived from usage and monthly services fees charged for usage of Voice, Messaging, 911 and Phone Numbers solutions through the Company's proprietary CPaaS software application programming interfaces. Other revenue consists of fees charged for services provided such as: SIP trunking, data resale, and a hosted Voice over Internet Protocol ("VoIP"). The Other segment also includes revenue from traffic generated by other carriers ("CABS"), SMS registrations fees and other miscellaneous product lines.

2. Summary of Significant Accounting Policies

Basis of Presentation

The consolidated financial statements and accompanying notes were prepared in accordance with accounting principles generally accepted in the United States of America ("U.S. GAAP"). The Company had no components of other comprehensive income (loss) during any of the periods presented, as such, a consolidated statement of comprehensive income (loss) is not presented.

Principles of Consolidation

The accompanying consolidated financial statements include the accounts of Bandwidth.com, Inc. and its wholly-owned subsidiaries. All intercompany accounts and transactions have been eliminated in consolidation.

Unaudited Interim Financial Statements

The accompanying consolidated interim financial statements as of June 30, 2017 and for the six months ended June 30, 2016 and 2017 and the related interim information contained within the notes to the consolidated financial statements are unaudited. The unaudited interim consolidated financial statements have been prepared on the same basis as the audited consolidated financial statements. In the opinion of the Company's management, the accompanying unaudited interim consolidated financial statements contain all adjustments which are necessary to present fairly the Company's financial position as of June 30, 2017 and the results of its operations and cash flows for the six months ended June 30, 2016 and 2017. Such adjustments are of a normal and recurring nature. The results for the six months ended June 30, 2017 are not indicative of the results for the year ending December 31, 2017, or for any future period.

Use of Estimates

The preparation of the Company's consolidated financial statements in conformity with U.S. GAAP requires the Company to make estimates and judgments that affect the amounts reported in these financial statements and accompanying notes. Although the Company believes that the estimates it uses are reasonable, due to the inherent uncertainty involved in making these estimates, actual results reported in future periods could differ

NOTES TO CONSOLIDATED FINANCIAL STATEMENTS (Continued) (In Thousands Except Share and per Share Amounts)

from those estimates. These estimates in the consolidated financial statements include, but are not limited to, allowance for doubtful accounts, recoverability of long lives and intangible assets, customer relationship period, valuation allowances on tax assets, certain accrued expenses, and contingencies.

Revenue Recognition

Revenue consists primarily of the sale of communications services to large enterprise, as well as small and medium-sized business, customers and are generally derived from usage and monthly service fees for both the CPaaS and Other segments. Usage revenue includes voice communication (primarily driven by inbound minutes, outbound minutes, toll-free minutes) and messaging communication (driven by the number of messages) that traverse the platform and network. Revenue for these services is recognized in the period the usage occurs. Monthly service fees include the provision and management of phone numbers and emergency services access, which is recognized as the service is provided.

When required as part of providing service, revenues and associated expenses related to nonrefundable, upfront service activation and setup fees are deferred and recognized over the longer of the associated service contract period or estimated customer life.

Revenue recognition commences when all of the following criteria are met (i) persuasive evidence of an arrangement exists; (ii) delivery has occurred; (iii) the fee is fixed or determinable; and (iv) collection is probable.

Customers generally enter into arrangements that are typically two to three years in length. Incremental direct costs incurred related to the acquisition of a customer contract are expensed as incurred.

Cost of Revenue

CPaaS cost of revenue consists primarily of fees paid to other network service providers from whom the Company buys services such as minutes of use, phone numbers, messages, porting of customer numbers, and network circuits. Cost of revenue also contains costs related to the support of the network, web services and cloud infrastructure, capacity planning and management, rent for network facilities, software licenses, hardware and software maintenance fees, and network engineering services. Personnel costs (including non-cash stock-

NOTES TO CONSOLIDATED FINANCIAL STATEMENTS (Continued) (In Thousands Except Share and per Share Amounts)

based compensation expenses) associated with personnel who are responsible for the delivery of services, operation and maintenance of the communications network, customer support, as well as, third party support agreements, and depreciation are also recorded as cost of revenue.

Other cost of revenue consists of amortization of capital software development costs related to platform applications supporting non-CPaaS services including circuit costs paid to third party providers, internet connectivity expenses, minutes of use, contractors, regulatory fees and surcharges, depreciation, and software and hardware maintenance fees.

Operating Expenses

Research and Development

Research and development expenses consist primarily of personnel costs (including non-cash stock-based compensation expenses), outsourced software development and engineering services and cloud infrastructure fees for staging and development outsourced engineering services.

Sales and Marketing

Sales and marketing expenses consist primarily of personnel costs, including commissions for sales employees and non-cash stock-based compensation expenses. Sales and marketing expenses also include expenditures related to advertising, marketing, brand awareness activities, sales support and professional services fees.

General and Administrative

General and administrative expenses consist primarily of personnel costs for support personnel and executives in accounting, finance, legal, human resources and administrative functions. General and administrative expenses also include costs related to product management and reporting, data services, customer billing and collection functions, legal, information services, and other professional services fees, credit card processing fees, rent associated with the Company's headquarters in Raleigh, North Carolina, depreciation and amortization.

Cash and Cash Equivalents

The Company considers all highly liquid investments with an original or remaining maturity of three months or less at the date of purchase, as well as overnight repurchase investments, to be cash equivalents.

Accounts Receivable and Allowance for Doubtful Accounts

Accounts receivable are stated at realizable value, net of an allowance for doubtful accounts. The allowance for doubtful accounts is based on management's assessment of the collectability of accounts. The Company regularly reviews the composition of the accounts receivable aging, historical bad debts, changes in payment patterns, customer creditworthiness and current economic trends. If the financial condition of customers were to deteriorate, resulting in their inability to make required payments, additional provisions for doubtful accounts would be required and would increase bad debt expense. Management has evaluated the collectability of trade accounts receivable and determined that allowances of approximately \$12,555, \$22,571 and \$27,513 for uncollectible accounts and customer balances that are disputed were required as of December 31, 2015, December 31, 2016 and June 30, 2017 (unaudited), respectively.

NOTES TO CONSOLIDATED FINANCIAL STATEMENTS (Continued) (In Thousands Except Share and per Share Amounts)

The Company includes unbilled receivables in its accounts receivable balance. Generally, these receivables represent services provided to customers, which will be billed in the next billing cycle. All amounts are considered collectible and billable. As of December 31, 2015, December 31, 2016 and June 30, 2017 (unaudited), unbilled receivables were \$5,988, \$7,368 and \$7,733 respectively.

Concentration of Credit Risk

Financial instruments that are exposed to concentration of credit risk consist primarily of cash and cash equivalents and trade accounts receivable. Cash deposits may be in excess of insured limits. The Company believes that the financial institutions that hold its cash deposits are financially sound and, accordingly, minimal credit risk exists with respect to these balances.

With regard to customers, credit evaluation and account monitoring procedures are used to minimize the risk of loss. The Company believes that no additional credit risk beyond amounts provided for allowance for doubtful accounts are inherent in accounts receivable.

No individual customer represented more than 10 percent of revenues and accounts receivable at December 31, 2015, December 31, 2016 and June 30, 2017 (unaudited).

Property and Equipment, net

Property and equipment, net is stated at cost, less accumulated depreciation and amortization. Depreciation and amortization is calculated on a straight-line basis over the estimated useful lives of those assets as follows:

Computer hardware and software2 to 5 yearsInternal-use software development costs3 yearsFurniture and fixtures2 to 7 years

Leasehold improvements Shorter of the estimated lease term or useful life

Maintenance and repairs are charged to expense as incurred.

Deferred Costs

The Company defers certain direct and incremental upfront costs related to the generation of a revenue stream or obtaining a new customer agreement. These costs include installment fees, activation and other telecommunication fees. The Company capitalizes these costs and amortizes them over the longer of the term of the customer contracts or the estimated customer life, which is approximately three years.

Software Development Costs

The Company capitalizes qualifying internal-use software development costs that are incurred during the application development stage. Capitalization of costs begins when two criteria are met: (i) the preliminary project stage is completed and (ii) it is probable that the software will be completed and used for its intended function. Capitalization ceases when the software is substantially complete and ready for its intended use, including the completion of all significant testing. The Company also capitalizes costs related to specific upgrades and enhancements when it is probable the expenditures will result in additional functionality and expenses costs incurred for maintenance and minor upgrades and enhancements. Costs related to preliminary project activities and post-implementation operating activities are expensed as incurred.

NOTES TO CONSOLIDATED FINANCIAL STATEMENTS (Continued) (In Thousands Except Share and per Share Amounts)

Capitalized costs of platform and other software applications are included in property and equipment. These costs are amortized over the estimated useful life of the software on a straight-line basis over three years. Management evaluates the useful life of these assets on an annual basis and tests for impairment whenever events or changes in circumstances occur that could impact the recoverability of these assets.

Debt Issuance Costs

The Company incurred debt issuance costs associated with obtaining and entering into a five-year Credit and Security Agreement in November 2016, which includes a revolving credit facility and a term loan. These costs included non-refundable structuring fees, commitment fees, up-front fees and syndication expenses, which have been deferred and are being amortized based on the effective interest method over the term of the Credit and Security Agreement. The debt issuance costs associated with the revolving credit facility are recorded as a deferred asset in the accompanying consolidated balance sheets. The unamortized debt issuance costs, which are included in prepaid expenses and other current assets in the accompanying consolidated balance sheets, were \$200 and \$175 as of December 31, 2016 and June 30, 2017 (unaudited), respectively. Debt issuance costs associated with the term loan are recognized as an adjustment of the yield of the loan and are reflected as a reduction of the long-term debt balance. As of December 31, 2016 and June 30, 2017 (unaudited), unamortized debt issuance costs were \$326 and \$286, respectively.

As of December 31, 2015, the Company had unamortized debt issuance cost of \$24 from a previous credit facility that has since been repaid.

Goodwill

The Company reviews goodwill and indefinite-lived intangible assets at least annually, as of December 31, for possible impairment. Goodwill and indefinite-lived intangible assets are reviewed for possible impairment at an interim date if an event occurs or circumstances change that would more likely than not reduce the fair value of the reporting unit or indefinite-lived intangible asset below its carrying value. The Company tests goodwill at the reporting unit level and have determined that it has two-reporting units, CPaaS and Other. All Goodwill is allocated to the CPaaS reporting unit. Management may first evaluate qualitative factors to assess if it is more likely than not that the fair value of a reporting unit is less than its carrying amount and to determine if a two-step impairment test is necessary. Management may choose to proceed directly to the two-step evaluation, bypassing the initial qualitative assessment. The first step of the impairment test involves comparing the fair value of the reporting unit to its net book value, including goodwill. If the net book value exceeds its fair value, then the Company would perform the second step of the goodwill impairment test to determine the amount of the impairment loss. The impairment loss would be calculated by comparing the implied fair value of the goodwill to its net book value. In calculating the implied fair value of goodwill, the fair value of the entity would be allocated to all of the other assets and liabilities based on their fair values. The excess of the fair value of the entity over the amount assigned to other assets and liabilities is the implied fair value of goodwill. An impairment loss would be recognized when the carrying amount of goodwill exceeds its implied fair value.

The Company makes assumptions regarding estimated future cash flows, discount rates, long-term growth rates and market values to determine each reporting unit's and indefinite-lived intangible asset's estimated fair value. If these estimates or related assumptions change in the future, the Company may be required to record an impairment charges. As of December 31, 2015, December 31, 2016 and June 30, 2017 (unaudited), the Company has recorded goodwill of \$6,867. No goodwill impairment charges were recorded for the years ended December 31, 2015, December 31, 2016 and the six months ended June 30, 2016 and 2017 (unaudited).

NOTES TO CONSOLIDATED FINANCIAL STATEMENTS (Continued) (In Thousands Except Share and per Share Amounts)

Impairment of Long-Lived Assets

The Company evaluates long-lived assets, including property and equipment and definite lived intangible assets, for impairment whenever events or changes in circumstances indicate that the carrying amount of an asset may not be recoverable. Recoverability of assets held and used is measured by a comparison of the carrying amount of an asset group to estimated undiscounted future net cash flows expected to be generated by the asset or asset group. If such evaluation indicates that the carrying amount of the asset or the asset group is not recoverable, any impairment loss would be equal to the amount the carrying value exceeds the fair value.

Advertising Costs

The Company expenses advertising costs as incurred. Advertising costs total \$329 and \$197 for the years ended December 31, 2015 and 2016, respectively, and \$109 and \$93 for the six months ended June 30, 2016 and 2017 (unaudited), respectively, which are included in sales and marketing expenses in the accompanying consolidated statements of operations.

Commissions

Commissions consist of variable compensation earned by sales personnel and third-party resellers. Sales commissions associated with the acquisition of a new customer contract are recognized as sales and marketing expense at the time the customer has entered into a binding agreement.

Income Taxes

The Company accounts for income taxes under the asset and liability method. Under this method, deferred tax assets and liabilities are determined based on temporary differences between the financial statement and tax basis of assets and liabilities using enacted tax rates. The Company recognizes the effect of a change in tax rates on deferred tax assets and liabilities in the period that includes the enactment date.

The Company reduces the measurement of a deferred tax asset, if necessary, by a valuation allowance if it is more likely than not that it will not realize some or all the deferred tax asset. Quarterly, the Company reviews the deferred tax assets for recoverability based on historical taxable income, projected future taxable income, the expected timing of the reversals of existing temporary differences and the implementation of prudent and feasible tax planning strategies. The evaluation of the recoverability of deferred tax assets requires judgment in assessing future profitability. Should there be a change in the ability to recover deferred tax assets, the Company's income tax provision would increase or decrease in the period in which the assessment is changed.

The Company accounts for uncertain tax positions by recognizing the financial statement effects of a tax position only when, based upon technical merits, it is more likely than not that the position will be sustained upon examination. The tax benefit recognized is measured as the largest amount of benefit determined on a cumulative probability basis that the Company believes is more likely than not to be realized upon ultimate settlement of the position. The Company recognizes potential accrued interest and penalties associated with unrecognized tax positions in income tax expense.

Fair Value of Financial Instruments

The carrying amounts of cash and cash equivalents, accounts receivable, accounts payable and accrued expenses approximate fair value as of December 31, 2015, December 31, 2016 and June 30, 2017 (unaudited) because of the relatively short duration of these instruments. The carrying value of long-term debt approximates fair value given interest rates are based on market rates.

Money Market Account

NOTES TO CONSOLIDATED FINANCIAL STATEMENTS (Continued) (In Thousands Except Share and per Share Amounts)

The Company uses a three-tier fair value hierarchy to classify and disclose all assets and liabilities measured at fair value on a recurring basis, as well as assets and liabilities measured at fair value on a non-recurring basis, in periods subsequent to their initial measurement. The hierarchy requires use of observable inputs when available, and to minimize the use of unobservable inputs when determining fair value. The three tiers are defined as follows:

- Level 1. Observable inputs based on unadjusted quoted prices in active markets for identical assets or liabilities;
- · Level 2. Inputs, other than quoted prices in active markets, that are observable either directly or indirectly; and
- Level 3. Unobservable inputs for which there is little or no market data, which requires the Company to develop its own assumptions.

The Company evaluated its financial assets and liabilities subject to fair value measurements on a recurring basis to determine the appropriate level in which to classify them for each reporting period. The following table summarizes the assets measured at fair value as of December 31, 2015, December 31, 2016 and the six months ended June 30, 2017 (unaudited):

Fair Value Measurements on a Recurring Basis December 31, 2015

Level 3

Total

Level 2

Level 1

	Fair	r Value Measuremen December		Basis
	Level 1	Level 2	Level 3	Total
Money Market Account	\$ 63	\$ —	\$ —	\$ 63
Stockholders' anti-dilutive arrangement	_	_	184	184
Total	\$ 63	\$ <u> </u>	\$ 184	\$ 247
	Fair Va	lue Measurements on	a Recurring Basis	

		June 30, 2017 (Unaudited)							
	Lev	el 1	Lev	el 2	Le	vel 3		Total	匸
Money Market Account	\$	59	\$	_	\$		9	5 5	59
Stockholders' anti-dilutive arrangement		_		_		737		73	§7
Total	\$	59	\$	_	\$	737	9	79	
	\$	59	\$	_	\$	737	6		\$ 79

The Company monitors the availability of observable market data to assess the appropriate classification of financial instruments within the fair value hierarchy. Changes in economic conditions or model-based valuation techniques may require the transfer of financial instruments from one fair value level to another. In such instances, the transfer is reported at the beginning of the reporting period. There were no transfers between Levels 1, 2 or 3 during the years ended December 31, 2015, December 31, 2016 or the six months ended June 30, 2017 (unaudited).

The money market account is included in cash and cash equivalents in the consolidated balance sheets as of December 31, 2015, December 31, 2016 and June 30, 2017 (unaudited).

On February 22, 2011, the Company entered into an anti-dilutive arrangement with the Principal Non-Founder Stockholders ("Principal Stockholders"). Under the terms of the agreement, the Principal

NOTES TO CONSOLIDATED FINANCIAL STATEMENTS (Continued) (In Thousands Except Share and per Share Amounts)

Stockholders received the right ("shareholders' anti-dilutive arrangement") to purchase a pro-rata number of shares based on their ownership percentage of outstanding shares, when certain option holders exercise his or her stock option. The price at which the Principal Stockholders may purchase their pro-rata shares matches the exercise price of the option exercised. The Principal Stockholders have 90 days from the date of receipt of notice to inform the Company of their intention to purchase stock under the terms of the agreement. On a quarterly basis, the Company adjusts this liability to fair value.

The agreement terminates by one of the following events:

- closing of a "Qualified Public Offering," which is defined as one resulting in aggregate net proceeds to the Company equal to or greater than \$20 million, or
- a "true sale" as defined in the Investors' Rights Agreement.

Upon termination of the agreement, this liability would terminate.

The shareholders' anti-dilutive arrangement is included in other liabilities in the consolidated balance sheets as of December 31, 2016 and June 30, 2017 (unaudited). The change in fair value of the Level 3 liability resulted in \$553 of additional expense for the six months ending June 30, 2017 (unaudited), which is recorded in other expense in its consolidated statements of operations and comprehensive income (loss).

The fair value of the shareholders' anti-dilutive arrangement is estimated using the Black-Scholes-Merton option pricing model. The significant unobservable inputs used in the fair value measurement of the shareholders' anti-dilutive arrangement are the fair value of the Company's stock and the expected term of the options. The expected term is calculated as a weighted average of the estimated time to IPO as of the measurement date and the historical average term of options subject to the agreement which were vested and expired or were exercised. Volatility is based on the historical volatility of certain public entities that are similar to the Company as the Company does not have sufficient historical transactions of its own shares on which to base expected volatility. Significant increases (decreases) in the fair value of the Company's stock price would result in a significantly larger (smaller) fair value liability measurement. Significant increases (decreases) in the expected term would result in a larger (smaller) fair value liability measurement.

Stock-Based Compensation

The Company accounts for stock-based compensation expense related to stock-based awards based on the estimated fair value of the award on the grant date. Stock-based compensation expense is recognized on a straight-line basis over the requisite service period, which is generally four years. The Company uses the Black-Scholes option pricing model for estimating the fair value of stock options. The use of the option valuation model requires the input of the Company's stock price and other subjective assumptions, including the expected life of the option and the expected stock price volatility. Given the absence of a public trading market for the Company's common stock, the Company considers objective and subjective factors to determine the fair value of the Company's common stock at each grant date. Additionally, the recognition of expense requires the estimation of the number of awards that will ultimately vest and the number of awards that will ultimately be forfeited.

Operating Segments

Operating segments are defined as components of an enterprise for which separate financial information is available and evaluated regularly by the chief operating decision maker ("CODM") in deciding how to make operating decisions, allocate resources and in assessing performance. The Company has two operating segments, CPaaS and Other, which are deemed to be reportable segments. The Company's CODM is its Chief Executive Officer. The CODM evaluates the performance of the Company's operating segments primarily based on revenue

NOTES TO CONSOLIDATED FINANCIAL STATEMENTS (Continued) (In Thousands Except Share and per Share Amounts)

and gross profit. The Company does not analyze discrete segment balance sheet information related to long-term assets, all of which are located in the United States. All other financial information is presented on a consolidated basis.

Earnings (loss) per Share

Basic earnings (loss) per share attributable to common stockholders is calculated by dividing the net income (loss) attributable to common stockholders by the weighted-average number of shares of common stock outstanding for the period.

Diluted net income (loss) per share is calculated by giving effect to all potentially dilutive common stock when determining the weighted-average number of common shares outstanding. For purposes of the diluted net income (loss) per share calculation, options and warrants to purchase common stock and redeemable convertible preferred stock are considered to be potential common stock.

The Company has issued securities other than common stock that participate in dividends ("Participating Securities"), and therefore utilizes the two-class method to calculate net income (loss) per share. These Participating Securities include redeemable convertible preferred stock. The two-class method requires a portion of net income (loss) to be allocated to the Participating Securities to determine the net income (loss) attributable to common stockholders. Net income (loss) attributable to the common stockholders is equal to the net income (loss) less dividends paid on preferred stock with any remaining earnings allocated in accordance with the bylaws between the outstanding common and redeemable convertible preferred stock as of the end of each period.

Emerging Growth Company Status

The Company is an "emerging growth company" as defined in the Jumpstart Our Business Startups Act ("JOBS Act"). The JOBS Act provides that an emerging growth company can take advantage of an extended transition period for complying with new or revised accounting standards. Thus, an emerging growth company can delay the adoption of certain accounting standards until those standards would otherwise apply to private companies. The Company has elected to avail itself of this extended transition period and, as a result, it will not adopt new or revised accounting standards on the relevant dates on which adoption of such standards is required for other public companies.

Recently Adopted Accounting Pronouncements

In March 2016, the Financial Accounting Standards Board (FASB) issued Accounting Standards Update (ASU) 2016-09, Compensation—Stock Compensation (Topic 718): Improvements to Employee Share-Based Payment Accounting. The effective date of ASU 2016-09 for public business entities is for fiscal years beginning after December 15, 2016. Early adoption is permitted and the Company adopted the amendments in ASU 2016-09 effective January 1, 2016. This standard simplifies several aspects of the accounting for equity-based payment awards, including the income tax consequences and classification on the statement of cash flows. Certain changes implemented by this standard are required to be applied retrospectively, while other changes are required to be applied prospectively. The Company elected to continue to estimate forfeitures when recording stock-based compensation expense.

All excess tax benefits and tax deficiencies related to the year ended December 31, 2016 were recognized in income tax expense. Prior to the adoption of this new standard, this amount would have been recorded as additional paid-in capital. This change could create future volatility in the Company's effective tax rate depending upon the amount of exercise or vesting activity from stock based awards.

NOTES TO CONSOLIDATED FINANCIAL STATEMENTS (Continued) (In Thousands Except Share and per Share Amounts)

The recognition of previously unrecognized excess tax benefits of \$420 was recognized as a cumulative effect adjustment on a modified retrospective basis. The Company recorded a deferred tax asset for previously unrecognized excess tax benefits outstanding as of the January 1, 2016, with an offsetting adjustment to accumulated deficit.

In addition, cash flows related to excess tax benefits will no longer be classified as a financing activity apart from other income tax cash flows. The Company has adopted the change in presentation of excess tax benefits as an operating activity on the statements of cash flows on a prospective basis.

In November 2015, the FASB issued ASU 2015-17, *Balance Sheet Classification of Deferred Taxes (Topic 740)*, which requires that all deferred tax assets and liabilities, including any related valuation allowance, be classified as noncurrent on the balance sheet. ASU 2015-17 is effective for fiscal years beginning after December 15, 2016 for public entities, and early adoption is permitted. The Company elected to early adopt ASU 2015-17 beginning with the year ended December 31, 2015.

In April 2015, the FASB issued ASU 2015-05, *Customer's Accounting for Fees Paid in a Cloud Computing Arrangement*. This new standard, which provides guidance to customers about whether a cloud computing arrangement includes a software license, was effective January 1, 2016. If a cloud computing arrangement includes a software license element of the arrangement consistent with the acquisition of other software licenses. If a cloud computing arrangement does not include a software license, the customer should account for the arrangement as a service contract. The Company prospectively adopted this standard on January 1, 2016. The adoption of this standard did not have a material impact on its consolidated financial statements.

In April 2015, the FASB issued ASU 2015-03, *Simplifying the Presentation of Debt Issuance Costs*, which simplifies the presentation of debt issuance costs by requiring that such costs be presented in the consolidated balance sheets as a direct deduction from the carrying value of the associated debt instrument, consistent with debt discounts. Subsequent to the issuance of ASU 2015-03, the SEC staff announced that the presentation of debt issuance costs associated with line-of-credit arrangements may be presented as an asset. This announcement was codified by the FASB in ASU 2015-15. These ASUs were effective for the year ended December 31, 2016, and their adoption did not have a material impact on the Company's financial condition, results of operations or cash flows.

In August 2014, the FASB issued ASU 2014-15, *Disclosure of Uncertainties about an Entity's Ability to Continue as a Going Concern*, which amends ASC Subtopic 205-40 to provide guidance about management's responsibility to evaluate whether there is substantial doubt about an entity's ability to continue as a going concern and to provide related disclosures. ASU 2014-15 was effective for the year ended December 31, 2016, and its adoption did not have a material impact on the Company's financial condition, results of operations or cash flows.

Recent Accounting Pronouncements Not Yet Adopted

In May 2017, the FASB issued ASU 2017-09, *Scope of Modification Accounting*, which amends the scope of modification accounting for share-based payment arrangements. The ASU provides guidance on the types of changes to terms or conditions of share-based payment awards to which an entity would be required to apply modification accounting under ASC 718, Compensation—Stock Compensation. ASU 2017-09 is effective for fiscal years and interim periods within those years beginning after December 15, 2017, and early adoption is permitted. The Company is evaluating the impact of this guidance on its consolidated financial statements and related disclosures.

In January 2017, the FASB issued ASU 2017-04, Simplifying the Test for Goodwill Impairment, which simplifies the accounting for goodwill impairment. The ASU requires impairment charges to be based on the first

NOTES TO CONSOLIDATED FINANCIAL STATEMENTS (Continued) (In Thousands Except Share and per Share Amounts)

step in today's two-step impairment test under Accounting Standards Codification (ASC) 350. ASU 2017-04 is effective for annual and interim impairment tests performed in periods beginning after December 15, 2021, and early adoption is permitted. The Company is evaluating the impact of this guidance on its consolidated financial statements and related disclosures.

In January 2017, the FASB issued ASU 2017-01, *Business Combinations (Topic 805) Clarifying the Definition of a Business*, which amends the guidance of FASB Accounting Standards Codification Topic 805, "Business Combinations", adding guidance to assist entities with evaluating whether transactions should be accounted for as acquisitions or disposals of assets or businesses. The definition of a business affects many areas of accounting including acquisitions, disposals, goodwill, and consolidation. This guidance is effective for annual and interim periods beginning after December 15, 2017, and early adoption is permitted under certain circumstances. The adoption of this standard is dependent upon future transactions.

In August 2016, the FASB issued ASU 2016-15, Statement of Cash Flows (Topic 230), Classification of Certain Cash Receipts and Cash Payments, which clarifies how entities should classify certain cash receipts and cash payments on the statement of cash flows. The guidance also clarifies how the predominance principle should be applied when cash receipts and cash payments have aspects of more than one class of cash flows. ASU 2016-15 is effective for fiscal years beginning after December 15 2018, and interim periods within fiscal years beginning after December 15, 2019, and early adoption is permitted. Entities will have to apply the guidance retrospectively, but if it is impracticable to do so for an issue, the amendments related to that issue would be applied prospectively. The Company is evaluating the impact of this guidance on its consolidated financial statements and related disclosures.

In February 2016, the FASB issued ASU 2016-02, *Leases*. The standard will affect all entities that lease assets and will require lessees to recognize a lease liability and a right-of-use asset for all leases (except for short-term leases that have a duration of less than one year) as of the date on which the lessor makes the underlying asset available to the lessee. For lessors, accounting for leases is substantially the same as in prior periods. ASU 2016-02 is effective for fiscal years beginning after December 15, 2019, and interim periods within annual periods beginning after December 15, 2020, and early adoption is permitted. For leases existing at, or entered into after, the beginning of the earliest comparative period presented in the financial statements, lessees and lessors must apply a modified retrospective transition approach. While the Company expects the adoption of this standard to result in an increase to the reported assets and liabilities, it has not yet determined the full impact that the adoption of this standard will have on its financial statements and related disclosures.

In September 2015, the FASB, issued ASU 2015-16, *Business Combinations (Topic 805)*, *Simplifying the Accounting for Measurement-Period Adjustments*, which eliminates the requirement for an acquirer in a business combination to account for measurement-period adjustments retrospectively. ASU 2015-16 is effective for the year ended December 31, 2017, and interim periods within fiscal years beginning after December 15, 2017. The impact of adopting this standard is dependent upon future transactions.

In May 2014, the FASB issued ASU 2014-09, *Revenue from Contracts with Customers*. This new guidance will replace most existing U.S. GAAP guidance on this topic. The new revenue recognition standard provides a unified model to determine when and how revenue is recognized. The core principle is that a company should recognize revenue to depict the transfer of promised goods or services to customers in an amount that reflects the consideration for which the entity expects to be entitled in exchange for those goods or services. In August 2015, the FASB issued ASU 2015-14, *Revenue from Contracts with Customers: Deferral of the effective date*, which deferred by one year the effective date for the new revenue reporting standard for entities reporting under U.S. GAAP. In accordance with the deferral, this guidance will be effective beginning January 1, 2019. This guidance can be applied either retrospectively to each period presented or as a cumulative-effect adjustment as of the date

NOTES TO CONSOLIDATED FINANCIAL STATEMENTS (Continued) (In Thousands Except Share and per Share Amounts)

of adoption. Early adoption is permitted beginning January 1, 2017. In December 2016, the FASB issued ASU 2016-20, Revenue from Contracts with Customers, Technical Corrections and Improvements to Topic 606, which made twelve additional technical corrections and improvements to the new revenue standard. In March 2016, the FASB issued ASU 2016-08, Revenue from Contracts with Customers, Principal versus Agent Considerations (Reporting Revenue Gross versus Net) clarifying the implementation guidance on principal versus agent considerations. Specifically, an entity is required to determine whether the nature of a promise is to provide the specified good or service itself (that is, the entity is a principal) or to arrange for the good or service to be provided to the customer by the other party (that is, the entity is an agent). The determination influences the timing and amount of revenue recognition. In April 2016, the FASB issued ASU 2016-10, Revenue from Contracts with Customers, Identifying Performance Obligations and Licensing, clarifying the implementation guidance on identifying performance obligations and licensing. Specifically, the amendments reduce the cost and complexity of identifying promised goods or services and improve the guidance for determining whether promises are separately identifiable. The amendments also provide implementation guidance on accounting for an entity's promise to grant a license. In May 2016, the FASB issued ASU 2016-12, Revenue from Contracts with Customers, Narrow-Scope Improvements and Practical Expedients, clarifying guidance on assessing collectability, presentation of sales taxes, noncash consideration, completed contracts and contract modifications. The effective date and transition requirements for ASU 2016-20, ASU 2016-08 and ASU 2016-10 are the same as the effective date and transition requirements for ASU 2014-09.

The Company is still assessing all potential impacts of the new standard on its consolidated financial statements. Given the comprehensive nature of the standard, the Company has already taken steps to begin assessing the impact on its consolidated financial results. It has begun a preliminary diagnostic, in order to highlight potential differences between current accounting policies and the new standard. Additionally, the Company engaged a third-party service provider to assist in its evaluation of customer contracts to identify the attributes that could result in a different accounting treatment under ASU 2014-09. From an information technology perspective, the Company has begun assessing the business requirements and required functionality of a new technology solution and is in the process of meeting with third party software providers to determine which technology to implement. The Company has not reached a conclusion as to whether the quantitative effect of the adoption of the new standard on its revenue streams will be material. It will continue to monitor and assess the impact of the changes of the new standard and the related interpretations of its application as they become available.

3. Discontinued Operations

On April 20, 2015, the Company created a wholly owned subsidiary, Republic Wireless, Inc. ("Republic"), which was incorporated in Delaware. On November 30, 2016, the Company completed a pro-rata distribution of the common stock of Republic to its stockholders of record as of the close of business (the "Spin-Off"). Each of its stockholders received one share of Republic common stock for each share of Bandwidth common or redeemable convertible preferred stock held as of the close of business on November 30, 2016. Accordingly, the results of operations, financial condition and cash flows of Republic have been presented as discontinued operations for all periods presented in the accompanying consolidated financial statements.

NOTES TO CONSOLIDATED FINANCIAL STATEMENTS (Continued) (In Thousands Except Share and per Share Amounts)

The distribution was recorded at the carrying amount of Republic's net liabilities of \$1,101 as of November 30, 2016, as follows:

Assets	
	.
Accounts receivable, net of allowance for doubtful accounts	\$ 1,199
Inventory	7,305
Prepaid expenses and other current assets	2,540
Total current assets	11,044
Property and equipment, net	1,898
Other long-term assets	196
Total assets	\$13,138
	
Liabilities	
Accounts payable	\$ 7,126
Accrued expenses	3,662
Deferred revenue	3,310
Total current liabilities	14,098
Other long-term liabilities	141
Total liabilities	\$14,239
Net liabilities of Republic	\$ 1,101

In addition, the Company distributed \$30,000 in cash to Republic in connection with the Spin-Off. Accordingly, the net assets distributed to the stockholders in connection with the Spin-Off was \$28,899. Bandwidth has not otherwise provided nor does it intend to provide financial or other support to Republic.

Given the nature of the Spin-Off transaction, the equity holders of Bandwidth are comprised of substantially the same individuals and entities that are the equity owners of Republic. The Company has determined the equity owners of holders of Republic are related parties of Bandwidth. As described in Note 14, the Company has certain involvement with Republic via ongoing services arrangements, with these ongoing services arrangements creating a variable interest in Republic. The Company assessed the relationship with Republic under guidance for variable interest entities, and due to the fact that investors in Republic have disproportionate voting rights, the Company concluded that Republic is a variable interest entity ("VIE").

Republic is a provider of Wi-Fi centric mobile services directly to retail consumers. Bandwidth determined it is not the primary beneficiary of Republic, as Bandwidth and its related parties do not individually have power to direct the activities that most significantly impact Republic's economic performance and power is not shared. Bandwidth's involvement with Republic involves providing certain support services through the Transition Services Agreement, which does not give it power over key activities. Key activities are directed by the Board of Directors Republic, which require majority approval. Bandwidth does not have direct representation on the Board of Republic and is not able to exert power over its key activities. Bandwidth does not have an implicit variable interest in Republic. Republic is financed primarily through the cash distribution in connection with the Spin-off and its own ongoing operations.

The Company's maximum exposure to loss relating to this variable interest entity is limited to amounts due under the service agreements between Bandwidth and Republic as described in Notes 11 and 14.

The Spin-Off represents a strategic shift to Bandwidth's business. The Company believes that for US Federal income tax purposes, the Spin-Off will qualify as tax-free for Republic, Bandwidth and its stockholders.

NOTES TO CONSOLIDATED FINANCIAL STATEMENTS (Continued) (In Thousands Except Share and per Share Amounts)

The Company entered into a tax sharing agreement with Republic that governs rights and obligations after the Spin-Off regarding income taxes and other taxes, including tax liabilities and benefits, attributes, returns and contests.

The carrying amounts of major classes of assets included as part of discontinued operations as of December 31, 2015 are as follows:

Accounts receivable, net	\$ 682
Inventory	4,511
Prepaid expenses and other current assets	875
Property and equipment, net	1,499
Other assets	66
Assets of discontinued operations	\$7,633

The carrying amounts of major classes of liabilities included as part of discontinued operations as of December 31, 2015 are as follows:

Accounts payable	\$ 4,076
Accrued expenses	10,097
Current portion of deferred revenue and advanced billings	3,157
Liabilities of discontinued operations	\$17,330

The table below provides the operating results of the discontinued operations through the date of the Spin-Off for the years ended December 31, 2015, December 31, 2016 and the six months ended June 30, 2016 (unaudited):

	Years ended I	Years ended December 31,		
	2015	2016		June 30, 2016
			(U	naudited)
Revenue	\$ 91,304	\$ 83,156	\$	42,246
Direct costs of network services and equipment	(78,922)	(61,582)		(31,489)
Operating expense	(24,692)	(25,502)		(13,240)
Depreciation and interest	(1,355)	(949)		(528)
Income tax benefit	_	1,805		_
Loss from discontinued operations	\$ (13,665)	\$ (3,072)	\$	(3,011)

NOTES TO CONSOLIDATED FINANCIAL STATEMENTS (Continued) (In Thousands Except Share and per Share Amounts)

4. Financial Statement Components

Accounts receivable, net of allowance for doubtful accounts consisted of the following:

	Decem	December 31,		
	2015	2016	2017	
			(Unaudited)	
Trade accounts receivable	\$ 19,195	\$ 31,734	\$ 36,552	
Unbilled accounts receivable	5,988	7,368	7,732	
Allowance for doubtful accounts	(12,555)	(22,571)	(27,513)	
Other accounts receivable	167	307	197	
Total accounts receivable, net	\$ 12,795	\$ 16,838	\$ 16,968	

Year ended December 31, 2015	Balance at beginning of period	Charged to bad debt expense	Reduction of revenue	Deductions(1)	Balance at end of period
Allowance for CABS revenue	\$ 5,552	_	\$ 7,163	\$ (398)	\$ 12,317
Allowance for all other customers	443	383	73	(661)	238
Total allowance for doubtful accounts	\$ 5,995	\$ 383	\$ 7,236	\$ (1,059)	\$ 12,555
Year ended December 31, 2016					
Allowance for CABS revenue	\$ 12,317	_	\$ 10,494	\$ (495)	\$ 22,316
Allowance for all other customers	238	238	40	(261)	255
Total allowance for doubtful accounts	\$ 12,555	\$ 238	\$ 10,534	<u>\$ (756)</u>	\$ 22,571
Six months ended June 30, 2017 (unaudited)					
Allowance for CABS revenue	\$ 22,316	_	\$ 5,169	\$ (84)	\$ 27,401
Allowance for all other customers	255	12	9	(164)	112
Total allowance for doubtful accounts	\$ 22,571	\$ 12	\$ 5,178	\$ (248)	\$ 27,513

⁽¹⁾ Write off of uncollectible accounts.

Accrued expenses consisted of the following:

	Dece	December 31,		
	2015	2016	2017	
			(Unaudited)	
Accrued expense	\$ 5,767	\$ 6,853	\$ 6,202	
Accrued compensation and benefits	4,262	4,373	2,883	
Accrued sales, use, and telecom related taxes	4,647	2,769	2,635	
Other accrued expenses	915	654	951	
Total accrued expenses	<u>\$15,591</u>	\$14,649	\$ 12,671	

NOTES TO CONSOLIDATED FINANCIAL STATEMENTS (Continued) (In Thousands Except Share and per Share Amounts)

5. Property and Equipment

Property and equipment, net consist of the following:

2015	ber 31, 2016	June 30, 2017 (unaudited)
\$ 697	\$ 680	\$ 680
8,791	7,539	7,472
13,376	13,718	15,208
392	453	536
11,637	13,676	14,722
10	10	10
34,903	36,076	38,628
(24,646)	(24,896)	(27,066)
\$ 10,257	\$ 11,180	\$ 11,562
	\$ 697 8,791 13,376 392 11,637 10 34,903 (24,646)	\$ 697 \$ 680 8,791 7,539 13,376 13,718 392 453 11,637 13,676 10 10 34,903 36,076 (24,646) (24,896)

The Company recognized depreciation expense, which includes amortization of capitalized software development costs, as follows:

		Year Ended December 31,		ths Ended e 30,
	2015	2015 2016		2017
	· <u></u>		(unau	dited)
Cost of revenue	\$5,258	\$4,574	\$2,359	\$2,083
Research and development	21	29	50	23
Sales and marketing	16	21	10	13
General and administrative	872	627	356	282
Total depreciation expense	\$6,167	\$5,251	\$2,775	\$2,401

The Company capitalizes the costs to design software for internal use related to the development of its platform during the application development stage of the projects. The costs are primarily comprised of salaries and benefits of the projects' engineers and product development teams. Internally developed software is reported at cost less accumulated amortization. Amortization begins once the project is substantially complete and ready for its intended use. The Company amortizes the asset on a straight-line basis over the useful life, which is estimated to be three years. Costs incurred prior to the application development stage, maintenance activities or minor upgrades are expensed in the period incurred. Unamortized software development costs were approximately \$4,843 and \$4,056 as of December 31, 2015 and 2016, respectively, and \$3,963 as of June 30, 2017 (unaudited). Amortization expense related to capitalized software development costs were \$2,842 and \$2,820 for the years ended December 31, 2015 and 2016, respectively, and \$1,836 and \$1,136 for the six months ended June 30, 2016 and 2017 (unaudited), respectively.

The Company recognized an impairment of \$71 and \$91 during the years ended December 31, 2015 and 2016, respectively, related to capitalized software development costs that provided no future benefit and therefore were impaired. This expense is reflected within general and administrative expenses in the accompanying consolidated statements of operations. No indicators of impairment were identified for the six months ended June 30, 2017 (unaudited).

NOTES TO CONSOLIDATED FINANCIAL STATEMENTS (Continued) (In Thousands Except Share and per Share Amounts)

6. Intangible Assets

Intangible assets consisted of the following as of December 31, 2015:

	Gross Amount	Accumulated Amortization	Net Carrying Value	Amortization Period (Years)
Customer relationships	\$10,396	\$ (2,512)	\$ 7,884	20
Tradename	980	(237)	743	20
Domain name and related trademarks	2,678	(2,004)	674	3–7
Licenses, amortizable	341	(341)	_	2
Non-compete agreements	139	(136)	3	2–5
Developed technology	775	(775)	_	3
Licenses, indefinite lives	764	_	764	Indefinite
Total intangible assets, net	\$16,073	\$ (6,005)	\$ 10,068	

Intangible assets consisted of the following as of December 31, 2016:

	Gross Amount	Accumulated Amortization	Net Carrying Value	Amortization Period (Years)
Customer relationships	\$10,396	\$ (3,032)	\$ 7,364	20
Domain name and related trademarks	2,678	(2,324)	354	3–7
Licenses, amortizable	341	(341)	_	2
Non-compete agreements	139	(139)	_	2-5
Developed technology	775	(775)	_	3
Licenses, indefinite lives	764	_	764	Indefinite
Total intangible assets, net	\$15,093	\$ (6,611)	\$ 8,482	

Intangible assets consisted of the following as of June 30, 2017 (unaudited):

	Gross Amount	Accumulated Amortization	Net Carrying Value	Amortization Period (Years)
Customer relationships	\$10,396	\$ (3,292)	\$ 7,104	20
Domain name and related trademarks	2,678	(2,483)	195	3–7
Licenses, amortizable	341	(341)	_	2
Non-compete agreements	139	(139)	_	2–5
Developed technology	775	(775)	_	3
Licenses, indefinite lives	764		764	Indefinite
Total intangible assets, net	\$15,093	\$ (7,030)	\$ 8,063	

Amortization expense for definite lived intangible assets was \$908 and \$891 for the years ended December 31, 2015 and 2016, respectively, and \$446 and \$420 for the six months ended June 30, 2016 and 2017 (unaudited), respectively. The weighted average amortization period for all definite lived intangible assets is 19 years.

NOTES TO CONSOLIDATED FINANCIAL STATEMENTS (Continued) (In Thousands Except Share and per Share Amounts)

Future estimated amortization expense subsequent to June 30, 2017 (unaudited) is as follows:

	Amount
2017	\$ 419
2018	555
2019	520
2020	520
2021	520
Thereafter	4,765
	\$7,299

Costs associated with the acquisition and transfer of the CLEC perpetual licenses from other entities have been capitalized and have an indefinite life. The Company evaluates these indefinite lived intangible assets on an annual basis to assess if any impairment exists. The Company performed its annual assessment on December 31, 2015 and 2016 and concluded no impairment exists.

As part of its annual evaluation of its intangibles, the Company re-evaluated its marketing and branding usage of the trade name assets acquired in the Dash acquisition and concluded there was no further benefit from the use of the trade name. The Company impaired the asset and recognized a loss of \$695, which is reflected within general and administrative expenses in the accompanying consolidated statements of operations and comprehensive (loss) income for the year ended December 31, 2016.

7. Debt

In September 2008, the Company entered into a Loan and Security Agreement which included a revolving line of credit with a bank. Substantially all assets of the Company were pledged as a Security to the Loan and Security Agreement. This agreement was amended several times to increase the Company's borrowing limit and extend the maturity date. On December 14, 2015, the Loan and Security Agreement was amended to increase the Company's borrowing limit to \$25,000 and to extend the maturity through December 14, 2017. The outstanding borrowing under the Loan and Security Agreement at December 31, 2015 was \$17,000, and the Company was in compliance with all financial and non-financial covenants at December 31, 2015.

On February 24, 2016, the Loan and Security Agreement was amended to add the ability to include an outstanding letter of credit as an advance on the revolving line of credit. On March 28, 2016 the Loan and Security Agreement was further amended to update certain covenants for 2016 performance metrics. On December 1, 2016, the Company paid the Loan and Security Agreement in full.

On November 4, 2016, the Company entered into a Credit and Security Agreement with a syndication of four banks. The agreement includes a \$40,000 term loan, and a \$25,000 revolving loan, which includes a swing line of up to \$1,000 and limits letters of credit commitments to a maximum of \$2,500. Substantially all assets of the Company are pledged as security to the Credit and Security Agreement. The term of the Credit and Security Agreement is five years and matures on November 3, 2021. The interest rate used for the debt is based, at the Company's election, on either the Federal Funds Effective Rate or LIBOR plus a stated margin, as defined in the Credit and Security Agreement. Once the Company repays any portion of the term loan, it cannot be re-borrowed. The Company is entitled to borrow and repay and borrow under the revolving loan at any time during the term of the Credit and Security Agreement. This agreement requires the Company to meet a certain leverage ratio and minimum debt service coverage ratio each quarter on a trailing 12-month basis.

As of December 31, 2016 and June 30, 2017 (unaudited), the Company had \$40,000 and \$39,000, respectively, outstanding on the term loan and \$5,000 and \$2,500, respectively, on the revolving loan and was

NOTES TO CONSOLIDATED FINANCIAL STATEMENTS (Continued) (In Thousands Except Share and per Share Amounts)

in compliance with all financial and non-financial covenants for all periods presented. The available borrowing under the Credit and Security Agreement was \$22,500 as of June 30, 2017 (unaudited). Beginning on March 31, 2017, the term loan is payable in consecutive equal quarterly installments with the balance payable in full on the term loan maturity date. Future payments under the term loan subsequent to June 30, 2017 (unaudited) are as follows:

	Amount
2017	\$ 1,000
2018	3,000
2019	3,000
2020	4,000
2021	28,000
	\$39,000

8. Segment and Geographic Information

The Company has two operating and reportable segments. Segments are evaluated based on revenue and gross profit. The Company does not allocate operating expenses, interest expense or income tax expense to its segments. Accordingly, the Company does not report such information. Additionally, the CODM does not evaluate the Company's operating segments using discrete asset information. The segments share the majority of the Company's assets. Therefore, no segment asset information is reported.

		Year Ended December 31,		ths Ended e 30,
	2015	2016	2016	2017
			(unau	idited)
CPaaS				
Revenue	\$101,502	\$117,078	\$56,651	\$63,194
Cost of revenue	64,760	71,218	35,379	37,147
Gross profit	\$ 36,742	\$ 45,860	\$21,272	\$26,047
Other				
Revenue	\$ 36,299	\$ 35,057	\$18,118	\$15,957
Cost of revenue	14,482	14,000	7,283	6,713
Gross profit	\$ 21,817	\$ 21,057	\$10,835	\$ 9,244
Consolidated				
Revenue	\$137,801	\$152,135	\$74,769	\$79,151
Cost of revenue	79,242	85,218	42,662	43,860
Gross profit	\$ 58,559	\$ 66,917	\$32,107	\$35,291

NOTES TO CONSOLIDATED FINANCIAL STATEMENTS (Continued) (In Thousands Except Share and per Share Amounts)

All assets were held in the United States during the years ended December 31, 2015, December 31, 2016, and the six months ended June 30, 2017 (unaudited).

The Company generates its revenue primarily in the United States. Revenue by geographical area is detailed in the table below (which is determined based on the customer billing address):

		Year Ended December 31,		ths Ended e 30,
	2015	2016	2016	2017
			(Unau	ıdited)
United States	\$137,514	\$151,618	\$74,541	\$78,903
International	287	517	228	248
Total	\$137,801	\$152,135	\$74,769	\$79,151

9. Redeemable Convertible Preferred Stock and Stockholders' Deficit

Redeemable Convertible Preferred Stock

As of January 1, 2010, the Company had authorized 5,000,000 shares of Redeemable Convertible Preferred Stock ("Series A preferred stock"). On February 22, 2011, the Company amended and restated its Certificate of Incorporation such that the Company authorized 1,200,000 shares of preferred stock, all of which have been designated as Series A preferred stock.

On February 22, 2011, the Company completed the issuance of 663,907 shares of Series A preferred stock at \$30.8358 per preferred share. On March 24, 2011, the Company completed the final closing of 46,093 shares of Series A preferred stock at \$30.8358 per preferred share.

Pursuant to the Spin-Off each holder of Series A preferred stock received a share of Republic Class A voting common stock for each share of Series A preferred stock held by such holder equal to the number of shares of Class A common stock into which such share of Series A preferred stock is then convertible.

As of December 31, 2015, December 31, 2016 and June 30, 2017 (unaudited), 710,000 shares of Series A preferred stock at \$30.8358 per preferred share were issued and outstanding.

Conversion

Each share of Series A preferred stock shall be convertible, at the option of the shareholder, into such number of fully paid and non-assessable shares of common stock as is determined by dividing the Series A original issue price by the Series A conversion price in effect at the time of the conversion. The Series A conversion price is initially equal to \$30.8358 and is subject to adjustment related to dilutive transactions.

Each share of Series A preferred stock shall automatically be converted into fully paid, nonassessable shares of Class A common stock at the then effective conversion rate specified for such shares of Series A preferred stock (i) immediately prior to the closing of a firm commitment underwritten initial public offering pursuant to an effective registration statement filed under the Securities Act of 1933, as amended, covering the offer and sale of the Company's common stock, provided that the per share price exceeds \$61.37 or (ii) upon the receipt by the Company of a written request for such conversion from the holders of a majority of the preferred stock then outstanding.

NOTES TO CONSOLIDATED FINANCIAL STATEMENTS (Continued) (In Thousands Except Share and per Share Amounts)

Liquidation Preference

In the event of any Liquidation Event or Deemed Liquidation Event, the holders of Series A, preferred stock shall be entitled to receive, in preference to any distribution of the proceeds to the holders of common stock, an amount per share equal to the greater of (1) an amount equal to the original issue price for Series A preferred stock plus declared but unpaid dividends on such share, plus the product of (a) the number of days elapsed since issuance divided by 365, multiplied by (b) 0.08 multiplied by (c) the Series A original issue price, or (2) such amount as would have been payable had all shares of Series A preferred stock had been converted to common stock immediately prior to such Liquidation or Deemed Liquidation Event. If the proceeds thus distributed among the holders of the Series A preferred stock are insufficient to permit payment to such holders of the full preferential amounts, then the entire proceeds available for distribution shall be distributed ratably.

Upon completion of the distribution referred to above, all of the remaining proceeds available for distribution shall be distributed to the holders of the Company's common stock pro rata based on the number of common stock held by each.

Redemption

Shares of Series A preferred stock shall be redeemed by the Company out of funds lawfully available at a price equal to the Series A original issue price per share, plus all declared but unpaid dividends thereon, in three annual installments commencing not more than 60 days after receipt by the Company at any time on or after December 31, 2020, from the holders of a majority of the then-outstanding shares of Series A preferred stock. At each redemption date, the Company shall redeem, on a pro-rata basis in accordance with the number of shares of Series A preferred stock owned by each holder, that number of outstanding shares of Series A preferred stock determined by dividing the total number of shares of Series A preferred stock outstanding by the number of remaining redemption dates (including the redemption date to which such calculation applies).

Voting Rights

The holders of Series A preferred stock shall be entitled to cast the number of votes equal to the number of whole shares of common stock into which the shares of Series A preferred stock are convertible as of the record date for determining stockholders entitled to vote on such matter. Holders of Series A preferred stock shall vote together with the holders of common stock as a single class. The holders of record of the shares of Series A preferred stock, exclusively and as a separate class, shall be entitled to elect one director of the Company.

The Company may not, without the approval of the holders of record of a majority of the shares of Series A preferred stock, as a separate class, undertake certain actions as specified in the Certificate of Incorporation, as amended and restated as of February 22, 2011 and as subsequently amended.

Dividends

The amount of any dividend on an outstanding share of Series A preferred stock is determinable based upon the number of shares of common stock into which such Series A preferred stock is then convertible based upon the original issuance price of a share of Series A preferred stock of \$30.8358 per share, subject to appropriate adjustment in the event of any stock dividend, stock split, combination or other similar recapitalization with respect to the Series A preferred stock. During the years ended December 31, 2015, December 31, 2016, six months ended June 30, 2017 (unaudited) and the year ended December 31, 2016, no dividends had been declared.

Common Stock

As of January 15, 2015, the Company had authorized 9,186,510 shares of common stock, of which 8,000,000 shares have been designated as Class A common stock and 1,186,510 have been designated Class B

NOTES TO CONSOLIDATED FINANCIAL STATEMENTS (Continued) (In Thousands Except Share and per Share Amounts)

non-voting stock. On May 6, 2015, the Company amended and restated its Certificate of Incorporation such that the Company authorized 9,236,510 shares of common stock, of which 8,000,000 shares have been designated as Class A common stock and 1,236,510 have been designated Class B non-voting stock.

On December 28, 2015, the Company amended and restated its Certificate of Incorporation such that the Company authorized 9,336,510 shares of common stock, of which 8,000,000 shares have been designated as Class A common stock and 1,336,510 have been designated Class B non-voting stock.

As of December 31, 2015, December 31, 2016 and June 30, 2017 (unaudited), 4,616,863 and 4,711,990 and 4,716,568 shares of Class A voting common stock were issued and outstanding at \$0.001 par value per share, respectively.

As of December 31, 2015, December 31, 2016 and June 30, 2017 (unaudited), 7,436, 7,436 and 13,936 shares of Class B non-voting common stock were issued and outstanding at \$0.001 par value per share, respectively.

The Company has reserved the following shares of common stock for issuance in connection with:

	C	Class A common stock			Class B common stock		
	As of Dec	As of December 31,		As of December 31,		As of June 30,	
	2015	2016	2017	2015	2016	2017	
			(Unaudited)			(Unaudited)	
Series A preferred stock	710,000	710,000	710,000	_	_	_	
Stock options issued and outstanding—2001 plan	245,080	155,726	146,985	_	_	_	
Stock options issued and outstanding—2010 plan	_	_	_	1,218,960	1,277,180	1,294,969	
Common stock warrants outstanding	33,666	25,877	25,877	_	_	_	
Possible future issuances under 2010 stock option plan	_	_	_	109,292	52,708	27,605	

Voting Rights

The holders of Class A common stock are entitled to one vote for each share of common stock and holders of Class B non-voting common stock shall have no voting rights. The holders of record of the shares of common stock, exclusively and as a separate class, shall be entitled to elect the remaining directors of the Company.

The Voting Agreement requires that each stockholder vote for and elect the Company's two founders, who are stockholders and officers, as members of the Board of Directors.

Dividends

The Company shall not declare, pay or set aside any dividends on Class A voting or Class B non-voting common stock unless the holders of Series A preferred stock first receive, or simultaneously receive, a dividend on each outstanding share of Series A preferred stock. During the years ended December 31, 2015, December 31, 2016 and the six months ended June 30, 2017 (unaudited) no dividends were declared.

As of November 30, 2016, dividend payments are subject to a restriction in the Company's Loan and Security Agreement that the Company shall not pay any dividends or any other distribution or payment on account of or in redemption, retirement or purchase of any capital stock through the term of the agreement.

NOTES TO CONSOLIDATED FINANCIAL STATEMENTS (Continued) (In Thousands Except Share and per Share Amounts)

Stock Purchase Warrants

In connection with four notes payable issued December 20, 2010, the Company granted stock purchase warrants to the previous debt holders. The warrants were exercisable for 12,188 shares of the Company's Class A common stock at an exercise price of \$14.51 per share. The outstanding warrants to purchase 6,338 shares of the Company's Class A common stock issued with the 2010 debt expire on December 31, 2017.

The Company granted other stock purchase warrants in 2011 that were exercisable for 17,539 shares of the Company's Class A common stock at an exercise price \$0.001 per share. The outstanding warrants to purchase 15,600 shares of the Company's Class A common stock expire on March 25, 2018.

Further warrants to purchase 3,939 shares of the Company's Class A common stock were granted in 2011 at an exercise price of \$14.51 per share, which expire on February 22, 2018.

Pursuant to the Spin-Off, each holder of a warrant to purchase common stock was issued a warrant to purchase shares of Republic Class A voting common stock with equivalent economic terms. As of December 31, 2015, December 31, 2016 and June 30, 2017 (unaudited), a total of 33,666, 25,877 and 25,877 shares of common stock were reserved for the issuance of stock purchase warrants.

Spin-Off

Pursuant to the Spin-Off, (i) each holder of Class A common stock received one share of Republic Class A common stock for each share of Class A common stock held by such holder, (ii) each holder of Class B non-voting common stock received one share of Republic Class B non-voting common stock for each share of Class B non-voting common stock held by such holder and (iii) each holder of Series A preferred stock received a number of shares of Republic Class A voting common stock for each share of Series A preferred stock held by such holder equal to the number of shares of Class A common stock into which such share of Series A preferred stock is then convertible.

10. Stock Based Compensation

During 2001, the Company adopted the Bandwidth.com, Inc. Stock Option Plan (the 2001 Plan). As of July 26, 2010, the Company adopted the 2010 Equity Compensation Plan (the 2010 Plan). As of December 31, 2011, a total of 1,281,976 shares of common stock were reserved for issuance under the 2001 Plan and the 2010 Plan. On May 9, 2014, the 2010 Plan was amended to provide for a total of 1,186,510 shares of common stock reserved for issuance under the 2010 Plan. On May 6, 2015, the 2010 Plan was amended to provide for a total of 1,236,510 shares of common stock reserved for issuance under the 2010 Plan. On December 28, 2015, the 2010 Plan was amended to provide for a total of 1,336,510 shares of common stock reserved for issuance under the 2010 Plan. Eligible plan participants include employees, directors and consultants. The 2001 Plan and the 2010 Plan each permit the granting of incentive stock options and non-qualified stock options.

Pursuant to the Spin-Off, (i) each holder of a Bandwidth Class A voting common stock option was granted an option to purchase Republic Class A voting common stock and (ii) each holder of a Bandwidth Class B non-voting common stock option was granted an option to purchase Republic Class B non-voting common stock (together with the Republic Class A voting common stock options). Existing Bandwidth stock options were adjusted (an Adjusted Option) as follows. The spread between the value of the Bandwidth Stock for which the Bandwidth Option was exercisable and the Bandwidth Option's exercise price (the Bandwidth Option Spread) was allocated between the Adjusted Option based on the exercise price of and the number of shares subject to the applicable Bandwidth Class A voting common stock options or Bandwidth Class B non-voting common stock options, as the case may be, the pre-Distribution fair market value of Bandwidth Class A voting common stock or

NOTES TO CONSOLIDATED FINANCIAL STATEMENTS (Continued) (In Thousands Except Share and per Share Amounts)

Bandwidth Class B non-voting common stock, based upon the valuation of the Company at November 30, 2016 and the fair market value of Republic Class A voting common stock or Republic Class B non-voting common stock, such that the pre-Distribution intrinsic value of each Bandwidth Class A voting common stock Option or Bandwidth Class B non-voting common stock option was allocated between the respective Republic Stock Option and the respective Adjusted Option. The other terms and conditions of the Republic Option and the Adjusted Option are the same as the Bandwidth Option in all material respects. The Adjusted Options, the Republic Class A voting common stock options and Republic Class B non-voting common stock options held by current option holders in Bandwidth became all non-qualified options at the time in which the modification took place.

The terms of the modification allow Company employees to continue to vest in stock options in Republic and Republic employees to continue to vest in stock options in Bandwidth, as long as the employees continue to be employed by their respective company. The Company will recognize compensation expense for all non-vested Bandwidth and Republic awards related to those employees that provide service to the Company.

The terms of the stock option grants are determined by the Company's Board of Directors. The Company's stock options vest based on terms in the stock option agreements, which is generally over four years. The stock options have a contractual life of ten years.

The fair value of options granted is estimated on the date of grant using the Black-Scholes-Merton option pricing model based on the assumptions in the table below.

	Year Ended		Six Months Ended			
	Decem	December 31, June 3				
	2015 2016		2016	2017		
			(Unau	idited)		
Expected dividend yield	0%	0%	0%	0%		
Expected stock price volatility	44%	44%	44%	47%		
Average risk-free interest rate	1.5%-1.9%	1.3%-2.0%	1.3%-1.6%	1.9%-2.3%		
Expected life	6.2 years	6.2 years	6.2 years	6.2 years		

The Company uses the simplified method for purposes of determining the expected life of the options. The risk-free interest rate is based on the U.S. Treasury rates at the date of grant with maturity dates approximately equal to the expected life at the grant date. Volatility is based on the historical volatility of certain public entities that are similar to the Company as the Company does not have sufficient historical transactions of its own shares on which to base expected volatility. The Company historically has not issued any dividends and does not expect to in the future.

NOTES TO CONSOLIDATED FINANCIAL STATEMENTS (Continued) (In Thousands Except Share and per Share Amounts)

The following summarizes the stock option activity for the periods presented:

	Number of Options Outstanding	Weighted- Average Exercise Price (per share)	Weighted- Average Remaining Contract Life (in years)	Aggregate Intrinsic value (in thousands)
Balance, December 31, 2015	1,464,040	\$ 15.78	5.56	\$ 12,684
Grants	84,241	23.93		
Exercised	(88,854)	13.23		2,600
Forfeited or cancelled	(26,521)	19.54		
Balance, December 31, 2016	1,432,906	16.35	5.12	11,049
Grants	37,721	23.99		
Exercised	(15,241)	13.92		159
Forfeited or cancelled	(13,432)	23.76		
Balance, June 30, 2017 (unaudited)	1,441,954	16.51	4.74	42,711
Options vested and exercisable at December 31, 2016	1,208,285	15.15	4.49	10,785
Options vested and expected to vest as of December 31, 2016	1,425,269	16.32	5.10	11,890
Options vested and exercisable at June 30, 2017 (unaudited)	1,254,557	15.45	4.16	38,492
Options vested and expected to vest as of June 30, 2017 (unaudited)	1,435,586	16.48	4.72	42,569

Aggregate intrinsic value represents the total pre-tax intrinsic value, which is computed based on the difference between the option exercise price and the fair value of the Company's common stock. This amount changes based on the fair value of the Company's stock.

The weighted average grant-date fair value of stock options granted for the years ended December 31, 2015, December 31, 2016 and during the six months ended June 30, 2017 (unaudited) was \$18.74, \$10.14 and \$10.84 per share, respectively.

The total estimated grant date fair value of options vested was \$3,724, \$2,082 and \$627 during the years ended December 31, 2015 and 2016 and the six months ended June 30, 2017.

The Company recognized total stock-based compensation expense in continuing operations as follows:

			Six M	lonths	
	Year	Ended	En	ded	
	Decen	December 31,		June 30,	
	2015	2016	2016	2017	
			(Unau	idited)	
Cost of revenue	\$ 45	\$ 61	\$ 28	\$ 41	
Research and development	189	138	78	62	
Sales and marketing	239	182	104	70	
General and administrative	3,020	989	644	317	
Total	\$3,493	\$1,370	\$854	\$490	

The Company will recognize \$1,850 of compensation cost in the future for stock-based employee compensation over the weighted-average of 2.5 years for stock options granted before June 30, 2017.

NOTES TO CONSOLIDATED FINANCIAL STATEMENTS (Continued) (In Thousands Except Share and per Share Amounts)

11. Commitments and Contingencies

Operating Leases

The Company leases office space under operating lease agreements that expire at various dates beginning in 2016 and extend through 2022 in several locations within the United States including its headquarters, which is located in Raleigh, NC. On September 26, 2016, the Company amended its operating lease agreement with one of its landlords. The 63-month lease, begins on April 14, 2017, provides for an additional 40,657 square feet of office space as well as an extension of the termination date for the lease of approximately 128,200 square feet of office space. The leases contain escalation clauses and various landlord concessions including a tenant improvement allowance. The Company recognizes the total minimum lease payments on a straight-line basis over the term of the lease.

Future minimum lease payments required under the leases as of June 30, 2017 (unaudited), for each of the years ending December 31, are as follows:

	Amount
2017	\$ 1,777
2018	3,631
2019	3,700
2020	3,838
2021	3,873
2022 and thereafter	2,018
	\$18,837
	

The Company incurred rent expense of \$1,656 and \$2,003 for the years ended December 31, 2015 and 2016, respectively, and \$845 and \$1,380 for the six months ended June 30, 2016 and 2017 (unaudited), respectively, which is included in general and administrative expenses in the consolidated statements of operations.

In conjunction with the Spin-Off, the Company signed a Facilities Service Agreement with Republic in which the Company agreed to sub-lease 40,657 square feet of office space to Republic. The sub-lease is non-cancellable and extends to May 2022. For the year ended December 31, 2016 and the six months ended June 30, 2017 (unaudited), the Company recorded a reduction of rent expense of \$47 and \$446, respectively, which is included in general and administrative expenses in the consolidated statements of operations and comprehensive income (loss).

Future minimum lease receipts as of June 30, 2017 (unaudited) for each of the years ending December 31, are as follows:

Amount
\$ 460
1,020
1,042
1,065
1,089
594 \$5,270
\$5,270

NOTES TO CONSOLIDATED FINANCIAL STATEMENTS (Continued) (In Thousands Except Share and per Share Amounts)

Capital Leases

The Company leases various equipment under leases accounted for as capital leases. These leases have various expiration dates ranging from March 2016 through October 2018. As of December 31, 2015, carrying value and accumulated depreciation of the assets under capital leases recorded by the Company were \$1,819 and \$1,682, respectively. As of December 31, 2016, cost and accumulated depreciation of the assets under capital leases recorded by the Company were \$1,951 and \$1,807, respectively. For the six months ended June 30, 2017 (unaudited), cost and accumulated depreciation of the assets under capital leases recorded by the Company were \$1,951 and \$1,832, respectively.

Remaining payments due on the Company's capital lease obligations as of June 30, 2017 (unaudited), for each of the years ending December 31, are as follows:

	Amount
2017	\$ 50
2018	91
Less amount representing interest	_
	141
Less current maturities	99
	\$ 42

Contractual Obligations

On October 25, 2015, the Company entered into an agreement with a telecommunications service provider. The service agreement requires the Company to pay a monthly recurring charge beginning on January 1, 2016 associated with the services received. The service agreement is non-cancelable and contains annual minimum commitments of \$1,200 to be fulfilled over five years or for as long as the Company continues to receive services from this vendor. In addition, the Company has other noncancellable purchase obligations totaling \$900 as of December 31, 2016.

Legal Matters

The Company is involved as a defendant in various lawsuits alleging that the Company failed to bill, collect and remit certain taxes and surcharges associated with the provision of 911 services pursuant to applicable laws in various jurisdictions. In August 2016, the Company received a Civil Investigative Demand from the Consumer Protection Division of the North Carolina Department of Justice, though no formal complaint has been filed in connection with that investigation. The North Carolina Department of Justice is investigating the billing, collection and remission of certain taxes and surcharges associated with 911 service pursuant to applicable laws of the State of North Carolina.

In April 2016, the Company filed counterclaims against MCI Communications Services, Inc. d/b/a Verizon Business and Verizon Select Services, Inc. (collectively, "Verizon") in the United States District Court for the Northern District of Texas. The Company is pursuing collection of unpaid intercarrier compensation charges for providing switched access services related to the exchange of telecommunications traffic with Verizon entities across the United States. Verizon has indicated that it intends to assert a counterclaim against us. The Company intends to contest any such counterclaim vigorously. Verizon's prior September 2014 complaint against us and other defendants regarding intercarrier compensation charges for providing switched access services related to the exchange of telecommunications traffic has been dismissed without prejudice, but remains subject to appeal.

While the results of these legal proceedings cannot be predicted with certainty, in the opinion of management, the ultimate resolution of these matters will not have a material adverse effect on the Company's financial position of results of operations.

NOTES TO CONSOLIDATED FINANCIAL STATEMENTS (Continued) (In Thousands Except Share and per Share Amounts)

12. Employee Benefit Plan

The Company sponsors a defined contribution 401(k) plan, which allows eligible employees to defer a portion of their compensation. The Company, at its discretion, may make matching contributions. The Company made matching contributions of \$698 and \$716 for the years ended December 31, 2015 and 2016, respectively, and \$382 and \$415 for the six months ended June 30, 2016 and 2017 (unaudited), respectively.

13. Income Taxes

Provision (benefit) for income taxes from continuing operations consists of the following:

		ear Ended ecember 31,
	2015	2016
Current:		
Federal	\$ —	\$ (66)
State	104	58
Total	104	(8)
Deferred:		
Federal	272	(9,999)
State	32	(1,087)
Total	304	(11,086)
Total provision (benefit) for income taxes	\$408	\$(11,094)

As a result of the Spin-Off of Republic, the historic performance of Bandwidth and future projections; the Company determined there was sufficient evidence to support the realization of deferred tax assets and released the valuation allowance in 2016.

The following table presents a reconciliation of the statutory federal tax rate and the Company's effective tax rate for the years ended December 31, 2015 and 2016:

	Year Ended Dec	ember 31,
	2015	2016
Federal	34.00%	34.00%
State	2.52	4.18
Non-deductible expenses	1.02	5.03
Research credit	(3.17)	(2.32)
Stock-based compensation	11.00	(24.49)
Change in valuation allowance	(42.45)	(98.62)
Deferred tax rate change	0.76	0.80
Other	1.85	4.04
Total	5.53%	(77.38)%

NOTES TO CONSOLIDATED FINANCIAL STATEMENTS (Continued) (In Thousands Except Share and per Share Amounts)

The following table presents the significant components of the Company's deferred tax assets and liabilities:

		l December 31,
	2015	2016
Deferred tax assets:		
Allowance for doubtful accounts	\$ 91	\$ 95
Accrued liabilities	1,731	2,011
Deferred revenue	78	241
Intangibles	182	237
Stock-based compensation	3,613	6,458
Tax credits	1,571	2,369
Net operating losses	7,464	4,249
Other	69	59
Total deferred tax assets	14,799	15,719
Less: valuation allowance	(12,633)	_
Net deferred tax assets	2,166	15,719
Deferred tax liability:		
Property and equipment	2,141	2,083
Goodwill	462	654
Other liability	180	288
Total deferred tax liabilities	2,783	3,025
Net deferred tax asset (liability)	\$ (617)	\$ 12,694

The Company's accounting for deferred taxes involves the evaluation of a number of factors concerning the realizability of its net deferred tax assets. The Company primarily considered the impact of the Spin-Off of Republic, the historic performance of Bandwidth, the nature of the Company's deferred tax assets and the timing, likelihood and amount (if any) of future taxable income during the periods in which those temporary differences and carryforwards become deductible. Based on an analysis of these factors, the Company determined that in 2016, subsequent to the Spin-Off of Republic, sufficient evidence existed to support the realization of all deferred tax assets and therefore released the valuation allowance in the fourth quarter of 2016. The valuation allowance decreased from \$14,729 at December 31, 2015 to \$0 at December 31, 2016. Of this amount, \$14,138 was reflected as a component of continuing operations and \$591 was transferred to Republic pursuant to the Spin-Off.

As of December 31, 2016, the Company had \$11,049 in federal net operating loss carryforwards and \$2,863 in federal tax credits. If not utilized, the federal net operating loss and tax credit carryforwards will expire at various dates beginning in 2035 and 2030, respectively.

As of December 31, 2016, the Company had approximately \$13,172 in state net operating loss carryforwards. If not utilized, the state net operating loss carryforwards will expire at various dates beginning in 2020.

A limitation may apply to the use of the net operating loss and credit carryforwards, under Internal Revenue Code (IRC) §382 and §383, and similar state tax provisions that are applicable if the Company experiences an "ownership change". An ownership change may occur, for example, as a result of issuance of new equity. Should these limitations apply, the carryforwards would be subject to an annual limitation; however, this limitation is not expected to impact the Company's ability to realize these deferred tax assets.

The Company elected to early adopt ASU 2016-09 effective January 1, 2016. Subsequent to adoption, the primary tax impact will be the recognition of excess tax benefits in the provision for income tax rather than in

NOTES TO CONSOLIDATED FINANCIAL STATEMENTS (Continued) (In Thousands Except Share and per Share Amounts)

additional paid-in capital. Under this guidance all excess tax benefits (windfalls) and deficiencies (shortfalls) related to employee stock compensation will be recognized within income tax expense. Under prior guidance windfalls were recognized to additional paid-in capital to the extent they resulted in a reduction of cash tax payments and shortfalls were only recognized to the extent they exceeded the pool of windfall tax benefits. The new guidance eliminates the requirement to delay the recognition of excess tax benefits until they reduce current taxes payable. As such, the Company included \$420 as a cumulative-effect adjustment for previously unrecognized excess tax benefits in opening accumulated deficit as of January 1, 2016.

A reconciliation of the beginning and ending amount of unrecognized tax benefits is as follows:

	2015	2016
Unrecognized tax benefits—January 1,	\$377	\$456
Gross increases—tax positions in prior period	_	104
Gross decreases—tax positions in prior period	_	_
Gross increases—tax positions in current period	79	111
Settlement	_	_
Lapse of statute of limitations	_	_
Unrecognized tax benefits—December 31,	\$456	\$671

If the \$671 of unrecognized tax benefit is recognized, the effective tax rate would be impacted.

The Company had not incurred any material tax interest or penalties with respect to income taxes in the years ended December 31, 2015 and 2016.

The Company expects no material changes in its uncertain tax positions in the 12 months following December 31, 2016.

The Company files U.S. federal income tax returns, as well as income tax returns in many U.S. states. The tax years 2007-2016 remain open to examination by the major jurisdictions in which the Company is subject to tax due to the carryforward of net operating losses.

14. Related Parties

In connection with the Spin-Off on November 30, 2016, the Company and Republic entered into certain agreements in order to govern the ongoing relationships between the two companies after the Spin-Off and to provide for an orderly transition. The agreements include a Transition Services Agreement, Facilities Sharing Agreement, Tax Sharing Agreement, and Master Services Agreement. In connection with the agreements, the Company assessed the relationship with Republic under guidance for variable interest entities. The assessment determined that Republic is a VIE in which the Company is not a primary beneficiary.

The Transition Services Agreement specifies certain services to be provided by the Company for a period of up to two years from the Spin-Off. These services include insurance administration, billing and collections, and other technical support as well as legal services related to intellectual property. The Company is compensated by Republic for these services based on costs incurred by the Company. For the period of December 1, 2016 to December 31, 2016 and the six months ended June 30, 2017 (unaudited), the Company received compensation of \$134 and \$511, respectively.

In addition, there was approximately \$0 and \$51 due from Republic as of December 31, 2016 and June 30, 2017 (unaudited), respectively, which was recorded within accounts receivable in the accompanying consolidated balance sheet.

NOTES TO CONSOLIDATED FINANCIAL STATEMENTS (Continued) (In Thousands Except Share and per Share Amounts)

The Facilities Sharing Agreement specifies that the Company will sublet office space to Republic for at least 63 months. During the period of December 1, 2016 to December 31, 2016 and six months ended June 30, 2017 (unaudited), the Company sublet of office space to Republic. For the year ended December 31, 2016 and the six months ended June 30, 2017 (unaudited), the Company received rental payments of \$47 and \$446, respectively, which is included in general and administrative expenses in the consolidated statements of operations and comprehensive income (loss). No amounts were due to the Company under the Facilities Sharing Agreement as of December 31, 2016 and June 30, 2017 (unaudited).

The Tax Sharing Agreement governs rights and obligations after the Spin-Off regarding income taxes and other taxes, including tax liabilities and benefits, attributes, returns and contests. There are no amounts outstanding or payable under this agreement as of December 31, 2016 or June 30, 2017 (unaudited).

The Master Services Agreement specifies certain wholesale telecommunications services to be provided by the Company. The agreement is cancellable at any time by either party. During the period of December 1, 2016 to December 31, 2016 and the six months ended June 30, 2017 (unaudited), the Company provided telecommunication services to Republic of \$173 and \$1,073, respectively. The Company recognized such amounts as revenue in the accompanying statement of operations and comprehensive income (loss) for the period of December 1, 2016 to December 31, 2016 and the six months ended June 30, 2017 (unaudited). As of June 30, 2017 (unaudited), the Company had a receivable of \$191 under the Master Services Agreement.

15. Basic and Diluted Income (Loss) per Common Share

The Company uses the two-class method to compute net income (loss) per common share because it has issued securities, other than common stock, that contractually entitle the holders to participate in dividends and earnings. These participating securities include the Company's redeemable convertible preferred stock which have non-forfeitable rights to participate in any dividends declared on the Company's common stock. The two-class method requires earnings for the period to be allocated between common stock and participating securities based upon their respective rights to receive distributed and undistributed earnings.

Under the two-class method, for periods with net income, basic net income per common share is computed by dividing the net income attributable to common stockholders by the weighted average number of shares of common stock outstanding during the period. Net income attributable to common stockholders is computed by subtracting from net income the portion of current period earnings that the participating securities would have been entitled to receive pursuant to their dividend rights had all of the period's earnings been distributed. No such adjustment to earnings is made during periods with a net loss, as the holders of the participating securities have no obligation to fund losses.

Diluted net income (loss) per common share is computed under the two-class method by using the weighted average number of shares of common stock outstanding, plus, for periods with net income attributable to common stockholders, the potential dilutive effects of stock options and warrants. The Company analyzed the potential dilutive effect of any outstanding dilutive securities under the "if-converted" method and treasury-stock method when calculating diluted earnings per share, in which it is assumed that the outstanding participating securities convert into common stock at the beginning of the period or date of issuance, if later. The Company reports the more dilutive of the approaches (two-class or "if-converted") as its diluted net income per share during the period.

NOTES TO CONSOLIDATED FINANCIAL STATEMENTS (Continued) (In Thousands Except Share and per Share Amounts)

The components of basic and diluted earnings per share are as follows (in thousands, except share and per share amounts):

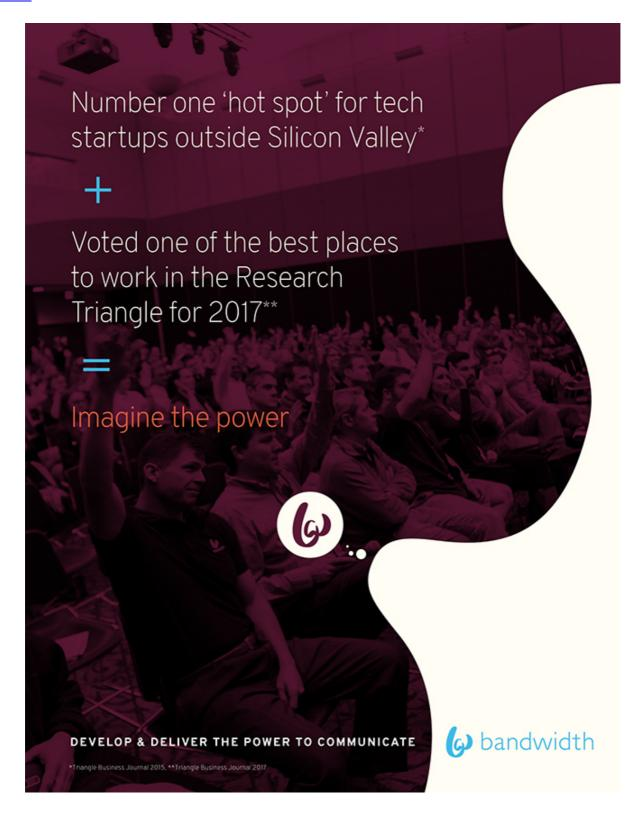
		Year ended December 31,			Six Months Ended June 30,			
	2015	<u> </u>		2016		2016 (Una	udited)	2017
Income from Continuing Operations						(Cita	uuricu)	
Income from continuing operations	\$ 6,	965	\$	25,430	\$	7,572	\$	4,936
Less: income allocated to participating securities		931		3,355		1,007		645
Income from continuing operations attributable to common stockholders	\$ 6,	034	\$	22,075	\$	6,565	\$	4,291
Income from continuing operations per share:								
Basic	\$ 1	.31	\$	4.73	\$	1.42	\$	0.91
Diluted	\$ 1	.21	\$	4.29	\$	1.28	\$	0.83
Loss from Discontinued Operations								
Loss from discontinued operations	\$ (13,	665)	\$	(3,072)	\$	(3,011)	\$	_
Less: loss allocated to participating securities		827)		(405)		(400)		_
Loss from discontinued operations attributable to common stockholders	\$ (11,	838)	\$	(2,667)	\$	(2,611)	\$	_
Loss from discontinued operations per share attributable to stockholders:			-					
Basic	\$ (2	2.57)	\$	(0.57)	\$	(0.56)	\$	_
Diluted	\$ (2	2.38)	\$	(0.52)	\$	(0.51)	\$	_
Net (Loss) Income								
Net (loss) income	\$ (6,	700)	\$	22,358	\$	4,561	\$	4,936
Less: (loss) income allocated to participating securities	(896)		2,950		606		645
Net (loss) income attributable to common stockholders	\$ (5,	804)	\$	19,408	\$	3,955	\$	4,291
Net (loss) income per share:								
Basic	\$ (1	.26)	\$	4.15	\$	0.85	\$	0.91
Diluted	\$ (1	.16)	\$	3.77	\$	0.77	\$	0.83
Weighted Average Number Of Common Shares Outstanding								
Basic	4,599,	518	4,6	71,427	4.	,632,313	4.	,722,647
Dilutive effect of stock options and warrants	383,			73,126		497,455		468,232
Diluted	4,983,	138	5,1	44,553	5.	,129,768	5.	,190,879

The following common share equivalents have been excluded from the calculation of weighted-average common shares outstanding because the effect is anti-dilutive for the periods presented:

	Year ended D	Year ended December 31,		ed June 30,
	2015	2016	2016	2017
			(Unaudite	ed)
Anti-dilutive Disclosure				
Series A redeemable convertible preferred stock outstanding	710,000	710,000	710,000	710,000
Stock ontions issued and outstanding	160 734	94 874	97 609	259 515

16. Subsequent Events

Subsequent events have been evaluated through August 16, 2017 which is the date these financial statements were issued.





PART II

INFORMATION NOT REQUIRED IN PROSPECTUS

Item 13. Other Expenses of Issuance and Distribution

The following table sets forth the costs and expenses, other than the underwriting discounts and commissions, payable by the registrant in connection with the sale of the Class A common stock being registered. All amounts are estimates except for the Securities and Exchange Commission ("SEC"), registration fee, the FINRA filing fee and the exchange listing fee.

	Pai	ount d or Paid
SEC registration fee	\$	*
FINRA filing fee		*
Exchange listing fee		*
Printing and engraving expenses		*
Legal fees and expenses		*
Accounting fees and expenses		*
Blue sky fees and expenses		*
Transfer agent and registrar fees and expenses		*
Miscellaneous expenses		*
Total	\$	*

^{*} To be provided by amendment

Item 14. Indemnification of Directors and Officers

Section 145(a) of the Delaware General Corporation Law provides, in general, that a corporation may indemnify any person who was or is a party or is threatened to be made a party to any threatened, pending or completed action, suit or proceeding, whether civil, criminal, administrative or investigative (other than an action by or in the right of the corporation), because he or she is or was a director, officer, employee or agent of the corporation, or is or was serving at the request of the corporation as a director, officer, employee or agent of another corporation, partnership, joint venture, trust or other enterprise, against expenses (including attorneys' fees), judgments, fines and amounts paid in settlement actually and reasonably incurred by the person in connection with such action, suit or proceeding, if he or she acted in good faith and in a manner he or she reasonably believed to be in or not opposed to the best interests of the corporation and, with respect to any criminal action or proceeding, had no reasonable cause to believe his or her conduct was unlawful.

Section 145(b) of the Delaware General Corporation Law provides, in general, that a corporation may indemnify any person who was or is a party or is threatened to be made a party to any threatened, pending or completed action or suit by or in the right of the corporation to procure a judgment in its favor because the person is or was a director, officer, employee or agent of the corporation, or is or was serving at the request of the corporation as a director, officer, employee or agent of another corporation, partnership, joint venture, trust or other enterprise, against expenses (including attorneys' fees) actually and reasonably incurred by the person in connection with the defense or settlement of such action or suit if he or she acted in good faith and in a manner he or she reasonably believed to be in or not opposed to the best interests of the corporation, except that no indemnification shall be made with respect to any claim, issue or matter as to which he or she shall have been adjudged to be liable to the corporation unless and only to the extent that the Court of Chancery or other adjudicating court determines that, despite the adjudication of liability but in view of all of the circumstances of the case, he or she is fairly and reasonably entitled to indemnity for such expenses which the Court of Chancery or other adjudicating court shall deem proper.

Section 145(g) of the Delaware General Corporation Law provides, in general, that a corporation may purchase and maintain insurance on behalf of any person who is or was a director, officer, employee or agent of the corporation, or is or was serving at the request of the corporation as a director, officer, employee or agent of another corporation, partnership, joint venture, trust or other enterprise against any liability asserted against such person and incurred by such person in any such capacity, or arising out of his or her status as such, whether or not the corporation would have the power to indemnify the person against such liability under Section 145 of the Delaware General Corporation Law.

In connection with the sale of common stock being registered hereby, we have entered into indemnification agreements with each of our directors and our executive officers. These agreements will provide that we will indemnify each of our directors and such officers to the fullest extent permitted by law and our amended and restated certificate of incorporation and bylaws.

We also maintain a general liability insurance policy which covers certain liabilities of directors and officers of our company arising out of claims based on acts or omissions in their capacities as directors or officers.

In any underwriting agreement we enter into in connection with the sale of Class A common stock being registered hereby, the underwriters will agree to indemnify, under certain conditions, us, our directors, our officers and persons who control us within the meaning of the Securities Act of 1933, as amended, against certain liabilities.

Item 15. Recent Sales of Unregistered Securities

Since August 1, 2014, we sold the following securities on an unregistered basis:

- We granted to our directors, officers, employees, and consultants options to purchase an aggregate of 244,824 shares of our Old Class B common stock under our 2010 Equity Compensation Plan at exercise prices ranging from \$22.91 to \$23.99 per share. The exercise prices of these options to purchase shares of our Old Class B common stock granted between August 1, 2014 and November 30, 2016 reflect adjustments to reflect the allocation of value associated with the Spin-Off of Republic Wireless.
- Holders of options to purchase shares of our Old Class B common stock exercised options to purchase an aggregate of 12,312 shares of our Old Class B Common stock at exercise prices ranging from \$25.64 to \$29.75 per share. Giving effect to the allocation of value associated with the Spin-Off of Republic Wireless, the adjusted exercise prices of such options would have been \$14.51 to \$16.84 per share.
- Holders of options to purchase shares of our Old Class A common stock exercised options to purchase an aggregate of 131,515 shares of our Old Class A common stock at exercise prices ranging from \$4.79 to \$20.75 per share. Giving effect to the allocation of value associated with the Spin-Off of Republic Wireless, the adjusted exercise prices of such options would have been \$2.71 to \$11.74 per share.
- Holders of warrants to purchase shares of our Old Class A common stock and similar rights exercised warrants and similar rights to purchase an aggregate of 15,176 shares of our Old Class A common stock at exercise prices ranging from \$0.001 to \$25.64 per share. Giving effect to the allocation of value associated with the Spin-Off of Republic Wireless, the adjusted exercise prices of such warrants would have been \$0.001 to \$14.51 per share.

None of the foregoing transactions involved any underwriters, underwriting discounts or commissions, or any public offering. We believe the offers, sales and issuances of the above securities were exempt from registration under the Securities Act (or Regulation D) by virtue of Section 4(a)(2) of the Securities Act because the issuance of securities to the recipients did not involve a public offering, or in reliance on Rule 701 because the transactions were pursuant to compensatory benefit plans or contracts relating to compensation as provided

under such rule. The recipients of the securities in each of these transactions represented their intentions to acquire the securities for investment only and not with a view to or for sale in connection with any distribution thereof, and appropriate legends were placed upon the stock certificates issued in these transactions. All recipients had adequate access, through their relationships with us, to information about us. The sales of these securities were made without any general solicitation or advertising.

Item 16. Exhibits and Financial Statement Schedules

(a) Exhibits.

See the Exhibit Index attached to this Registration Statement, which is incorporated by reference herein.

(b) Financial Statement Schedules.

Schedules not listed above have been omitted because the information required to be set forth therein is not applicable or is shown in the financial statements or notes thereto.

Item 17. Undertakings

The undersigned Registrant hereby undertakes to provide to the underwriters at the closing specified in the underwriting agreement certificates in such denominations and registered in such names as required by the underwriters to permit prompt delivery to each purchaser.

Insofar as indemnification for liabilities arising under the Securities Act may be permitted to directors, officers and controlling persons of the Registrant pursuant to the foregoing provisions, or otherwise, the Registrant has been advised that in the opinion of the SEC such indemnification is against public policy as expressed in the Securities Act, and is, therefore, unenforceable. In the event that a claim for indemnification against such liabilities (other than the payment by the Registrant of expenses incurred or paid by a director, officer, or controlling person of the Registrant in the successful defense of any action, suit or proceeding) is asserted by such director, officer or controlling person in connection with the securities being registered, the Registrant will, unless in the opinion of its counsel the matter has been settled by controlling precedent, submit to a court of appropriate jurisdiction the question of whether such indemnification by it is against public policy as expressed in the Securities Act and will be governed by the final adjudication of such issue.

The undersigned Registrant hereby undertakes that:

- (1) For purposes of determining any liability under the Securities Act, the information omitted from the form of prospectus filed as part of this Registration Statement in reliance upon Rule 430A and contained in a form of prospectus filed by the Registrant pursuant to Rule 424(b)(1) or (4) or 497(h) under the Securities Act shall be deemed to be part of this Registration Statement as of the time it was declared effective.
- (2) For the purpose of determining any liability under the Securities Act, each post-effective amendment that contains a form of prospectus shall be deemed to be a new registration statement relating to the securities offered therein, and the offering of such securities at that time shall be deemed to be the initial bona fide offering thereof.

SIGNATURES

Pursuant to the requirements of the Securities Act of 1933, as amended, the Registrant has duly caused this Registration Statement on Form S-1 to be signed on its behalf by the undersigned, thereunto duly authorized, in Raleigh, North Carolina, on the day of , 2017.

BANDWIDTH.COM, INC.

By:		
	David A. Morken	_
	Cofounder, Chief Executive Officer and Chairman	

SIGNATURES AND POWER OF ATTORNEY

We, the undersigned directors and officers of Bandwidth.com, Inc. (the "Company"), hereby severally constitute and appoint David A. Morken, John C. Murdock, Jeffrey A. Hoffman, and W. Christopher Matton, and each of them singly, our true and lawful attorneys, with full power to them, and to each of them singly, to sign for us and in our names in the capacities indicated below, the registration statement on Form S-1 filed herewith, and any and all preeffective and post-effective amendments to said registration statement, and any registration statement filed pursuant to Rule 462(b) under the Securities Act of 1933, as amended, in connection with the registration under the Securities Act of 1933, as amended, of equity securities of the Company, and to file or cause to be filed the same, with all exhibits thereto and other documents in connection therewith, with the Securities and Exchange Commission, granting unto said attorneys, and each of them, full power and authority to do and perform each and every act and thing requisite and necessary to be done in connection therewith, as fully to all intents and purposes as each of us might or could do in person, and hereby ratifying and confirming all that said attorneys, and each of them, or their substitute or substitutes, shall do or cause to be done by virtue of this Power of Attorney.

Pursuant to the requirements of the Securities Act, this Registration Statement on Form S-1 has been signed by the following persons in the capacities and on the dates indicated.

Signature	Title	Date
David A. Morken	Cofounder, Chief Executive Officer and Chairman (Principal Executive Officer)	, 2017
Jeffrey A. Hoffman	Chief Financial Officer (Principal Financial Officer and Principal Accounting Officer)	, 2017
John C. Murdock	President and Director	, 2017
Henry R. Kaestner	Cofounder and Director	, 2017
Brian D. Bailey	Director	, 2017

EXHIBIT INDEX

Exhibit number 1.1*	Description of Exhibit Form of Underwriting Agreement.
2.1*	Reorganization Agreement, dated as of November 30, 2016, by and between Bandwidth.com, Inc. and Republic Wireless, Inc.
3.1*	Amended and Restated Certificate of Incorporation (as currently in effect).
3.2*	Form of Second Amended and Restated Certificate of Incorporation (to be in effect upon the closing of this offering).
3.3*	Amended and Restated Bylaws (as currently in effect).
3.4*	Form of Second Amended and Restated Bylaws (to be in effect upon the closing of this offering).
4.1*	Form of Class A common stock certificate.
4.2*	Investors' Rights Agreement.
4.3*	Form of Buy-Sell Agreement.
5.1*	Opinion of Latham & Watkins LLP.
10.1*	Credit and Security Agreement among the Bandwidth.com, Inc., Keybank National Association, Keybank Capital Markets Inc., Pacific Western Bank, Fifth Third Bank and Silicon Valley Bank, dated as of November 4, 2016.
10.2#*	Form of Indemnification Agreement between Bandwidth.com, Inc. and each of its Executive Officers and Directors.
10.3#*	2001 Stock Option Plan and forms of awards thereunder.
10.4#*	2010 Equity Compensation Plan and forms of awards thereunder.
10.5#*	Employment Agreement, dated as of October 1, 2008, by and between Bandwidth.com, Inc. and John Murdock.
10.6#*	Employment Agreement, dated as of May 3, 2010, by and between Bandwidth.com, Inc. and W. Christopher Matton.
10.7#*	Employment Agreement, dated as of September 17, 2010, by and between Bandwidth.com, Inc. and Steve Leonard.
10.8#*	Employment Agreement, dated as of September 16, 2011, by and between Bandwidth.com, Inc. and Jeff Hoffman.
10.9#*	Employment Agreement, dated as of January 1, 2015, as amended on March 9, 2017, by and between Bandwidth.com, Inc. and David A. Morken.
10.10#*	Employment Agreement, dated as of March 1, 2017, by and between Bandwidth.com, Inc. and Henry R. Kaestner.
10.11#*	Consulting Agreement, dated as of February 22, 2010, by and between Bandwidth.com, Inc. and Carmichael Investment Partners, LLC.
10.12*	Office Lease, by and between Venture Center LLC and Bandwidth.com, Inc., dated January 22, 2013, as amended to date.
10.13*	Office Lease, by and between Venture Center LLC and Bandwidth.com, Inc., dated January 22, 2013, as amended to date.

Exhibit number 10.14*	<u>Description of Exhibit</u> Office Lease, by and between Blake Street Investments, LLC and Bandwidth.com, Inc., dated March 1, 2016, as amended to date.
10.15*	Reorganization Agreement, by and between Bandwidth.com, Inc. and Republic Wireless, Inc., dated November 30, 2016.
10.16*	Facilities Sharing Agreement, by and between Bandwidth.com, Inc. and Republic Wireless, Inc., dated November 30, 2016.
10.17*	Transition Services Agreement, by and between Bandwidth.com, Inc. and Republic Wireless, Inc., dated November 30, 2016.
10.18*	Transition Services Agreement, by and between Republic Wireless, Inc. and Bandwidth.com, Inc., dated November 30, 2016.
10.19*	Tax Sharing Agreement, by and between Bandwidth.com, Inc. and Republic Wireless, Inc., dated November 30, 2016.
10.20*	Employee Matters Agreement, by and between Bandwidth.com, Inc. and Republic Wireless, Inc., dated November 30, 2016.
21.1*	List of subsidiaries of Bandwidth.com, Inc.
23.1*	Consent of Ernst & Young LLP, Independent Registered Public Accounting Firm.
23.2*	Consent of Latham & Watkins LLP (included in Exhibit 5.1).
24.1*	Power of Attorney (included on signature page).

^{*} To be filed by amendment.# Indicates a management contract or compensatory plan.